
#1 Best-selling Author of RICH DAD POOR DAD

# ROBERT KIYOSAKI

With 22 of His Trusted Real Estate Experts CONQUER FINANCIAL FEAR late CREATE YOUR FINANCIA **FUTURE** 

REAL EXPERTS. REAL STORIES. REAL LIFE.

# The **REAL** Book of **Real Estate**



# The **REAL** Book of **Real Estate**

REAL EXPERTS. REAL STORIES. REAL LIFE.

# Robert Kiyosaki



Copyright © 2009 by Robert T. Kiyosaki

Published by Vanguard Press

All rights reserved. No part of this publication may be reproduced, stored in a retrieval system, or transmitted, in any form or by any means, electronic, mechanical, photocopying, recording, or otherwise, without the prior written permission of the publisher. Printed in the United States of America. For information and inquiries, address Vanguard Books, 387 Park Avenue South, 12th Floor, New York, NY 10016, or call (800) 343-4499.

Designed by Anita Koury Set in 10.5 point Mercury

Library of Congress Cataloging-in-Publication Data

The real book of real estate: real experts, real advice, real success stories/Robert Kiyosaki.

p. cm.

Includes index.

ISBN 978-1-59315-532-2

1. Real estate investment. 2. Real estate business. I. Kiyosaki, Robert T., 1947-HD1382.5.R33 2009

333.33-dc22

2009008346


ISBN 13: 978-1-59315-532-2

Vanguard Press books are available at special discounts for bulk purchases in the United States by corporations, institutions, and other organizations. For more information, please contact the Special Markets Department at the Perseus Books Group, 2300 Chestnut Street, Suite 200, Philadelphia, PA 19103, or call (800) 810-4145, extension 5000, or e-mail special.markets@perseusbooks.com.


10 9 8 7 6 5 4 3 2 1

## ${\it "I'm}\ not\ a\ genius.\ {\it I'm}\ just\ a\ tremendous\ bundle\ of\ experience."$

#### -Dr. R. Buckminster "Bucky" Fuller



From left to right: Dr. R. Buckminster
"Bucky" Fuller at eighty-six years old with
Robert Kiyosaki in 1981. Buckminster Fuller
was an American architect, author,
designer, futurist, inventor, and visionary.
Recognized as one of the most
accomplished Americans in history, he
dedicated his life to a world that worked
for all things and all people.



## **Contents**

Acknowledgments ix

Introduction, Robert Kiyosaki 1

#### PART 1: The Business of Real Estate

- 1 The Business of Real Estate, Tom Wheelwright 5
- 2 A Real Estate Attorney's View of Assembling and Managing Your Team, *Charles W. Lotzar* **29**
- 3 The Way to Exotic Wealth, Wayne Palmer 53
- 4 Profits from the Ground Up, *Ross McCallister* 71
- 5 Master Your Universe, Craig Coppola 89
- 6 10 Rules for Real Estate Asset Protection, Garrett Sutton 108
- 7 Of Marbles and Capital, Wayne Palmer 133
- 8 How to Avoid and Handle Real Estate Disputes, Bernie Bays 152

### **PART 2: Your Real Estate Project**

- 9 Buy by the Acre, Sell by the Foot: Understanding Real Needs, Financial Logic, and Asking Questions, *Mel Shultz* **173**
- 10 It's All About Adding Value, Curtis Oakes 184
- 11 Analyzing the Deal, or Adventures in Real Estate, John Finney 200
- 12 Real Estate Due Diligence, Scott McPherson 222
- 13 Creating Value from the Inside Out, Kim Dalton 233
- 14 Financing for Real Estate Investors, Scott McPherson 251
- 15 Lease It and Keep It Leased, Craig Coppola 262
- 16 The Perils of Careless Property Management, Ken McElroy 276

### PART 3: Creative Ways to Make Money in Real Estate

- 17 Getting from A to B Without Paying Taxes, Gary Gorman 293
- 18 No Down Payment, Carleton Sheets 306
- 19 Marketing: Your Ticket to Finding and Profiting from Foreclosures, *Dean Graziosi* **326**
- 20 Entitlements: The Sleeping Giant of Real Estate Profitability, *W. Scott Schirmer* **341**
- 21 The Tax Lien Investment Strategy, Tom Wheelwright 371
- 22 Horse Trading: The Original Way to Wealth on the Great American Frontier, *Wayne Palmer* **390**
- 23 How to Create Retail Magic: A Tale of Two Centers, *Marty De Rito* **409**

#### **PART 4: Lessons Learned**

- 24 What One Property Can Teach You, Kim Kiyosaki 433
- 25 In the Beginning..., Donald Trump **451**
- 26 What Is the Most Important Thing You've Learned From Your Father About Real Estate?, *Donald Trump Jr. and Eric Trump* **458**
- 27 Overcoming the Fear of Failing, Robert Kiyosaki 466

Index 481

Credits 501

# **Acknowledgments**

**F**or years I have been an advocate for financial education. While many other financial advisors are telling people what they should invest in, I have been telling people to invest in themselves—to invest in their own knowledge. That is what I have done, and it has made me rich. I have also been telling people to surround themselves with great teachers who are actively practicing what they preach. The creation of this book was made possible because of the people I consider my teachers. Each one has a lifetime of experience and a lifetime of knowledge. And each one knows the importance of continual learning.

The contributors to this book generously gave of their time and their talent so that you could see the possibilities, avoid the pitfalls, and understand the methods of building wealth through real estate. They have recollected their great achievements, and they have revealed their painful failures. I thank them for their openness. The lessons we learn from our own mistakes and the mistakes of others are the most powerful.

These people are not only my advisors, but they are also my friends. Together we have been through the ups and downs of the real estate cycle, ridden each wave, and made money doing it. These are the friends I run my ideas and my deals by. And because they are friends, I know that they will give me their honest opinions. I thank them for that, too.

X ACKNOWLEDGMENTS

I'd also like to thank Jan Ayres and Kathy Heasley of Heasley & Partners, Inc., who took this book from ideas on a flip chart to a finished manuscript. Special thanks to Rhonda Shenkiryk of The Rich Dad Company and Charles McStravick of Artichoke Design for their work on the book's cover. Finally, thank you to my wife, Kim, who more than twenty years ago said yes to a guy with no money and a lot of ideas.

# Introduction: A Note from Robert Kiyosaki

Why a Real Book of Real Estate

There are four reasons why I think a real book of real estate is important at this time.

First, there will always be a real estate market. In a civilized world, a roof over your head is as essential as food, clothing, energy, and water. Real estate investors are essential to keeping this vital human need available at a reasonable price. In countries where investing in real estate is limited or excessively controlled by the government, such as it was in former Communist Bloc countries, people suffer, and real estate deteriorates.

Second, there are many different ways a person can participate and prosper with real estate. For most people, their only real estate investment is where they live. Their home is their biggest investment. During the real estate boom from 2000 to 2007, many amateurs got involved with flipping houses—buying low and hoping to sell higher. As you know, many flippers flopped and lost everything. In true investor vocabulary, flipping is known as speculating or trading. Some people call it gambling. While *flipping* is one method of investing, there are many, more sophisticated, less risky ways to do well with real estate. This book is filled with the knowledge and experiences of real, real estate investors—real estate professionals who *invest* rather than flip, speculate, trade, or gamble.

Third, real estate gives you control over your investments, that is, *if* you have the skills. In the volatile times of early 2009, millions of people were losing

trillions of dollars simply because they handed over control of their wealth to other people. Even since the middle of 2008, the great Warren Buffett's fund, Berkshire Hathaway, has lost 40 percent of its value! Millions of people have lost their jobs, which means they had no control over their own employment either. The real, real estate professionals in this book have control over both their businesses and investments. They will share their good times and the bad times with you. They will share what they have learned *while* learning to control their investments and their financial destiny. The learning process is continual.

And, finally, here's my real reason for this book. I am sick and tired of financial experts giving advice on real estate, especially when they do not actually invest in real estate. After my book *Rich Dad Poor Dad* came out, I was on a television program with a financial author and television personality. At the time, in 1999, the stock market was red hot with the dot-com boom. This financial expert, who was a former stockbroker and financial planner, was singing the praises of stocks and mutual funds. After the stock market crashed in 2001, this man suddenly resurfaced with a new book on real estate, portraying himself as a real estate expert. His real estate advice was beyond bad. It was dangerous. Then the real estate market crashed and he dropped out of sight again. The last time I saw him, he had written a book on investing in solar energy and was claiming to be a green entrepreneur. If he were to write a book about what he really does, his new book would be about raising bulls . . . and selling BS.

There are other financial "experts" who know nothing about real estate, yet they speak badly about real estate and say it is risky. The only reason real estate is risky for them is because they know nothing about investing in it. Instead, they recommend saving money and investing in a well-diversified portfolio of mutual funds—investments which I believe are the riskiest investments in the world, especially in this market. Why do they recommend investing in savings and mutual funds? The answer is obvious: Many of these professionals are endorsed by banks, mutual fund companies, and the media. It's good business to plug your sponsors' businesses and products.

Commissioning this book gives the public its first chance to learn from real, real estate investors, friends, and advisors—people who have been through the ups and the downs and who walk their talk. This book gives them the opportunity to share the spotlight with the many media financial "experts" and speak the truth. These real estate experts are true pros, and you're about to move beyond the media hype. I hope you are ready. *The Real Book of Real Estate* is the *real* deal.

TOM WHEELWRIGHT

**CHARLES LOTZAR** 

WAYNE PALMER

**ROSS MCCALLISTER** 


CRAIG COPPOLA

**GARRETT SUTTON** 

**BERNIE BAYS** 

# PART1 The Business

of Real Estate



Tom WHEELWRIGHT 1

## The Business of Real Estate

Tom Wheelwright is a rare combination of CPA, real estate investor, and teacher. He has the ability to take the complex and often boring subject of tax and tax law and make it into something that's simple enough for a person like me to understand.

Tom understands the tax code. He actually enjoys reading the tax code, and because he is such a student of it, he understands this lengthy document better than anyone I know. Most CPAs focus on a very small part of the tax code. They focus on the part that lets you and most Americans defer taxes until retirement—the code relating to IRAs, 401(k)s, and other so-called retirement plans. Tom also pays close attention to the other, much lengthier part of the code that shows you how to reduce or eliminate your taxes permanently. The difference between Tom and other CPAs is that Tom understands the purpose of the tax code. It's not just a set of rules. It's a document that when followed is designed to reward certain behaviors through lowering or eliminating taxes. Does your CPA see the tax code this way?

I consider Tom to be a very moral and ethical man. He is very religious, raised in the Mormon faith. While I am not Mormon, I do share many of the values of the Mormon religion—values such as tithing, giving at least 10 percent to spiritual matters, and dedicating a number of years as a missionary. While I have never

been a religious missionary, I have spent nearly ten years as a military missionary: a Marine Corps pilot in Vietnam, serving my country.

One important lesson I have learned from Tom and others of the Mormon faith is the saying, "God does not need to receive, but humans need to give." This reminds me of the importance of being generous. It is my opinion that greed rather than generosity has taken over the world. Every time I meet someone who is short of money, or if I am short of money, I am reminded to be generous and to give what I would like to get. For example, if I want money, I need to give money. Having been out of money a number of times in my life, I have had to remind myself to give money at times when I needed money the most. Today I make a point of donating regularly to charities and causes that are dear to my heart. My opinion is, if I cannot personally work at a cause near to my heart, then my money needs to work there for me. Going further, if I want kindness, then I need to give more kindness. If I want a smile, then I need to first give a smile. And if I want a punch in the mouth, then all I have to do is throw the first one.

I asked my friend Tom Wheelwright to be a part of this book not only because he is a smart accountant—a team player that anyone who wants to be rich needs to add to his his team—but also because he comes from a generous and sound philosophical background.

Tom is a smart CPA who is an advocate of investing in real estate. Why? Because he knows that tax laws reward real estate investors more than they reward stock investors. He is a great teacher, a generous man, and, most importantly, a friend I respect.

-Robert Kiyosaki

I was one of the fortunate few growing up. Unlike much of the rest of the world—people who have been told to save their pennies and invest in mutual funds—my parents taught me to invest in real estate and business. My father had a printing business, and my mother handled their real estate portfolio.

So, it was natural that once I had received my education, both formal and work related, I opened my own business. (I had a lot of education before I finally opened my own business—a master's degree in professional accounting, thirteen years of experience with international accounting firms, as well as experience as the in-house tax advisor to a Fortune 1000 company. I was a little slow to realize the power of business.) When I started my accounting firm, I did it like most people: I worked all hours of the day and rarely took a vacation.

When I did take a vacation, I still took calls from clients and colleagues. After all, business never rests, so why should I?

Several years into my business, we had experienced significant growth, but I was still working day and night and never taking a real vacation. And outside of my business, I had no substantial assets. That's when I read *Rich Dad Poor Dad* and first met Robert Kiyosaki. He helped me realize that I was thinking about business all wrong. It was not about how *hard* I worked, but rather about how *smart* I worked.

Like many of you, my first real experience with Robert was at a Rich Dad seminar. There I was, sitting next to my business partner, Ann Mathis, and her husband, Joe. Robert was talking about a subject near and dear to my heart—the tax benefits of real estate. Out of the blue, Robert asked me to come up to the front of the room to explain the tax benefits of depreciation, introducing me as his "other accountant."

I had come to learn about Robert Kiyosaki and Rich Dad only a few months earlier. One of my good friends, George Duck, had become the chief financial officer at Rich Dad and had introduced us. I'm not sure who was more nervous that first time I went on stage, Robert or me. Can you imagine putting an accountant on stage? Robert had no idea that I had spent my life teaching in one capacity or another, but he took the chance and put me up there anyway. This began a long and inspiring relationship between us, and it really launched my journey toward financial freedom.

I remember one of the first times Robert and I worked together. He used me as "muscle." That's right, he used his accountant as his muscle. Robert had been asked by a reporter to give an interview for the business section of the *Arizona Republic*. The primary topic was how Robert could claim that he routinely received 40 percent returns on his investments.

I went as the authoritative backup to Robert's ideas. After all, someone might not believe a marketing genius (i.e., Robert) when he says he gets these levels of returns, but who wouldn't believe an accountant? When it comes to investing, numbers are everything, and who better to support the numbers than someone who spends his life documenting, reviewing, and analyzing them?

That was one of the first opportunities I had to explain the benefits of leverage that comes from real estate. Not long before, I had started my own real estate investing. You would think that with parents who were real estate investors, that I, too, would become a real estate investor. I had even spent my career helping real estate investors and developers reduce their tax burdens.

Not so. I didn't actually begin investing in real estate until after the first time I played Robert's game, CASHFLOW 101®. This game had a powerful impact on me. I saw, with my own eyes, the power of leverage in real estate. The game was so powerful that the next day after playing the game, I called one of my clients who had been investing in real estate for several years and asked him to meet with me to show me how I could begin my own real estate investing.

And then I began making serious changes to my business. My partner, Ann, a systems genius, created the systems, policies, and procedures in our firm so we could focus on *running* the business and not *working in* the business. It took a few years, but eventually we were able to step away from working for hourly professional fees and instead supervise and grow a business that worked without us.

Now, I can take three weeks off each year with no e-mail or phone access, as I did just recently when I took my oldest son on a trip to the châteaux region of northern France. I didn't have to worry about my accounting firm or my real estate investments while I was gone because they were both running without my daily attention.

## TIP Real estate investing is a business and should be run like a business.

Robert talks a lot about the CASHFLOW Quadrant, with each labeled as E, S, B, and I. He emphasizes that we need to move out of the E (employee) and S (self employed) quadrants and into the B (business) and I (investor) quadrants. I have learned to take this one step further. That is, to move all I-quadrant investing into the B quadrant.

Think about what you could do with the time you would have if you didn't have to worry about tenants, repairs, and cash flow. How would it feel to eliminate the frustration that comes from constantly watching your real estate investments and worrying about if a tenant might call you in the middle of the night with a problem? You can eliminate all of this stress and free up hundreds of hours of your time simply by running your real estate investments as a B-quadrant business.



FIGURE 1.1 I've learned to take the quadrant a step further and free up hundreds of hours of my time simply by running my real estate investments like a B-quadrant business.

It's really not that difficult. You simply have to *start acting like a business* and apply fundamental business principles to your real estate investing.

#### **BUSINESS PRINCIPLE NO. 1: STRATEGY**

Every business has to have a plan. Your real estate investing business is no different. A strategy is simply a systematic plan of action designed to accomplish specific goals. There are seven simple steps to creating a successful strategy.

#### **STEP 1: IMAGINE**

Begin your strategy with goals. Imagine where you would like your real estate investing to take you. It may be a white sand beach in the Caribbean, unlimited time with your family, or working for your favorite charity. My favorite places in the world are Hawai'i, France, Arizona, and Park City, Utah. So my dream is to own a house in each of these locations.

Don't be afraid of being too aggressive. These are your dreams, after all, not some number that is artificially imposed by a financial advisor. Our clients frequently have dreams of financial freedom in as few as five to ten years. And with a good strategy in place, anyone can be financially free in less than ten years if they just *start by applying* these few basic business principles to their real estate investing. So far, after six years of investing, I now have houses in Hawai'i, Arizona, and Park City. France is on the agenda for next year. Pretty aggressive goals, but I have been able to reach them in six short years by applying basic business principles to my real estate and business.

#### STEP 2: FINANCIAL GOALS

Determine what it will take to realize these dreams in terms of wealth and cash flow. And commit to a date for accomplishing this goal. Then write down what you currently have available in terms of investable assets less the liabilities. This is your current wealth (also called net worth).

#### STEP 3: CASH FLOW TARGET

Of course, you will need to figure out the amount of wealth that it will take in order to create your desired cash flow. A simple rule of thumb for calculating this number is to multiply your desired cash flow by twenty. For me, I needed \$5 million in order to create an after-tax cash flow of \$250,000 each year.

#### STEP 4: CURRENT WEALTH

Once you have your dream firmly in mind, the next step is to identify where you are today. When considering where you are today, list only your real assets, that is, those that are available to invest. Don't list your car or your jewelry. But do list the amount of equity in your home if it can be made available for investing through a home equity loan. Here is an example of what I mean:

Liquid:	Long-Term:	
Savings	Loans	
Stocks & Bonds	Real Estate	
Mutual Funds	Oil & Gas	
CDs	Business	
Other	Intellectual	
Other	Other	
Sub-Total:	Sub-Total:	

TABLE 1.1

These first four steps are the essence of a process referred to as "dreamlining," and I will use a simple illustration to show you what I mean. Here is what my dreamline looked like when I first met Robert and started down my road to financial freedom.

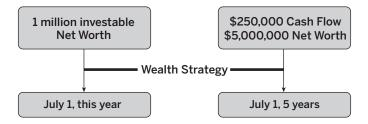


FIGURE 1.2 Tom's "Dreamline" When He First Met Robert Kiyosaki

### STEP 5: VISION, MISSION, AND VALUES

After you have your dreamline in place, you can make a plan to reach those dreams. This plan should include your vision, mission and values, the type of real estate you will specialize in buying, and the criteria you use for choosing your real estate investments.

At this point, you may be wondering if I have truly lost my mind. After all, aren't vision, mission, and value statements only for true businesses? Exactly! And your real estate investments are a true business. At least they should be if you are going to reach your dreams in the shortest amount of time possible and with the least amount of work.

When creating your vision, remember that this represents your focus for the future, that is, what you want your life to look like when everything is in place. Your mission is simply a statement of how you are going to go about your investing business. And your values are the values that you insist everyone you work with in real estate share with you.

# Tom's Personal Vision, Mission, and Values

**Vision.** My vision for financial freedom means having the time and resources to do what I want, when I want. I know I have reached financial freedom when I can travel anytime I desire, spend quality time with family and friends, and go on missions for my church.

**Mission.** My mission to reach financial freedom is to invest in highly appreciating single-family homes by researching foreclosures, borrowing from banks and sellers, holding properties for five to ten years, and obtaining tax leverage through depreciation. **Values.** My values are these: abundance—recognizing that there are plenty of resources and real estate deals to go around; caring—being kind and expressing gratitude; learning—taking the time to grow and improve my real estate knowledge; and respect—treating others the way I want to be treated.

#### **STEP 6: INVESTMENT NICHE**

Once you have your vision, mission, and values in place, you can begin looking at what type of real estate makes sense for you. Every successful business owner knows that you are always most successful when you focus your attention on something you enjoy doing and for which you have a natural ability. At my company, ProVision, we have a variety of tools we use to help people figure out which type of real estate they will enjoy the most—multifamily, commercial, industrial, raw land or single-family homes. My personal investment niche remains highly appreciating single-family homes.

#### STEP 7: CRITERIA

The final step in your strategy—determining your investment criteria—is something that few people take time to do. And yet, if you can determine your investment criteria as part of your strategy, you can avoid a lot of headaches, stress, and wasted time. You can also avoid making costly mistakes. And you will save a considerable amount of time and energy, enabling you to focus on only those investments that meet your criteria. As an example, here are my personal investment criteria:

Criteria	Decision	
Minimum appreciation	10%	
Minimum rate of return	50%	
Cash flow or cash on cash return	-0-	
Price range	\$200,000-\$600,000	
Maximum amount of investment/deal	\$80,000	
Maximum time commitment	5 hours per month	
Location of investment	Western U.S.	
Price as a % of value	85%	

TABLE 1.2 Tom's Personal Investment Criteria

You may be asking why you need to spend so much time and effort developing a strategy. We teach our ProVision clients about the importance of strategy by playing CASHFLOW 101® with them in a very specific way. If you have played the game, you realize that, on average, it will take two and a half hours. We instruct our clients that their team (the players at their table) must spend the first thirty minutes developing a strategy to win the game. This strategy includes the type of assets they will invest in and their criteria for investing. All members of their team, though playing as individuals, must follow the strategy precisely.

The result is astonishing. Each player gets out of the Rat Race and wins the game in less than two hours. So even though they have spent an enormous percentage of their allotted time developing their strategy (roughly 20 percent), they finish substantially earlier than they would have without their strategy. This happens every time, so long as each team member adheres to the strategy.

## **BUSINESS PRINCIPLE NO. 2: TEAM**

Just as every good business has a strategy, every successful business owner has a very carefully chosen team of individuals and companies to help him/her

succeed. Your team will add considerable leverage to your investing. You can take advantage of your team members' time, talents, contacts, knowledge, and resources.

#### TIPS FOR BUILDING A TEAM

**Plan.** Think carefully about what skills you need on your team. For example, you are going to need an attorney, an accountant, a banker, at least one property manager, and others. Decide on the skill sets you need before you decide on which people will fill those roles.

**Referrals.** The best team members almost always come as a referral from someone you trust. But make sure the person referring is also a real estate investor and is knowledgeable about your situation and needs. A trusted advisor, such as an attorney, accountant, mentor or wealth coach, can be a good source of referrals.

**Agreements.** Make sure you have good, clear agreements in place with each of your team members so they know what is expected of them and what they can expect from you.

Before we leave the concept of a team, let me give you my personal experience with developing a real estate team. Anyone who knows me realizes that I spend most of my day growing my business. This doesn't leave me much time for real estate investing. But I love real estate investing and understand completely the importance of it in my wealth strategy.

I estimate the time I spend each week on real estate to be no more than one hour. Yet, I make in excess of \$100,000 per month through my real estate investing, all because I have developed a great team and applied the other business principles we are talking about in this chapter. This brings me to our next principle: accounting.

## **BUSINESS PRINCIPLE No. 3: ACCOUNTING**

You may wonder if I include accounting as a basic principle of business because of my accounting background. While I have to admit to a natural bias in favor of good accounting, I believe that if you were to ask one hundred successful business owners if good accounting (including good reporting) were critical to their business, at least ninety-five of them would agree.

Why? Because good accounting leads to good reporting, and good reporting leads to good decisions. If you don't have the information you need, how are you going to make good decisions, such as when you should sell a piece of real estate or how to know if your portfolio is producing the desired results?

Great entrepreneurs understand the purpose of accounting. Here are a few of my personal keys to great accounting.

#### **KEY NO. 1: PURPOSEFUL ACCOUNTING**

Accounting should never be done solely (or even mainly) to satisfy the IRS or other regulators. Accounting's primary purpose should be to provide accurate and useful information so that you can make the best decisions. Poor investors think that the only reason to keep records is so their accountant can prepare their tax return at the end of the year.

This is a huge mistake. Good accounting is critical to good decision making. Without current, accurate numbers, how are you going to make the decision to buy, sell, or refinance your property? And how will you know which property is doing well and which is doing poorly? You won't even know if your property manager is doing a good job or not.

Several years ago, Ann and I purchased a group of fourplexes in Mesa, Arizona. The price was good based on the information we had at the time. We kept

## Real Life Story: My Team Took Care of It All

So how do I make time for real estate? You guessed it—I have a terrific team. They are so good, in fact, that the only time I have to spend is to quickly review reports, make decisions (which are pretty easy, since I have very well-defined investment criteria), and sign documents. I remember one time recently when I was speaking to my team leader and he informed me that a tenant had vacated a house unexpectedly and not turned off the water. My team leader, who is not the property manager, drops by all of my houses on a regular basis and noticed that the tenant had left. He rushed into the house only to discover that the pipes had broken (this was in Utah in the dead of winter), and the house was flooded. The cost of repair was in the neighborhood of \$50,000.

My team leader immediately took action. After turning the water off, he called the property manager and the insurance agent. He arranged for the repair company to renovate the property, made sure the insurance accepted the claim (before spending any money), and went after the property manager and tenant for any damages not paid for by the insurance company. I did not have to worry about a thing. And I probably spent only thirty minutes total dealing with this mess (signing authorizations and talking to my team leader).

very close track of the cash flow and the income from these properties. But after a year or so, it became clear to us that these properties were not going to generate positive cash flow in the near future. At the same time, we noticed that cap rates (see Principle No. 4, p. 17) were going down. So, based on our numbers, we sold the fourplexes. Because of the decrease in cap rates, we were able to make a significant profit, and we stopped losing money each month.

#### KEY No. 2: ACCURATE BOOKKEEPING

While good accounting should go far beyond mere bookkeeping, it begins with accurate and appropriate bookkeeping entries. Accurate bookkeeping is the basis for creating useful reports and analysis.

Bookkeeping is merely the process of entering the results of transactions into a record that can be used for reporting and analysis. I suggest to most of my clients that they outsource their bookkeeping to their accountant or some other professional bookkeeping service. For those who want to do it themselves, I recommend using a very simple accounting software program, such as Quickbooks.

#### KEY No. 2A: CHART OF ACCOUNTS

Begin by setting up a chart of accounts (this is just a list of the accounts you are going to use to classify your receipts and expenditures). The accounts you use should be those that make the most sense to you. For example, one person may list printer paper as an office supply while another may list it in the more general category of office expense. It's simply a matter of how detailed you want your reporting to be. Just remember that if you did not create an account for it, you cannot create a report for it.

Here's a little trick for you: You don't have to create a separate chart of accounts for every property. Instead, you can create a "class" for each property. This allows you to do all of the bookkeeping for your real estate business in one Quickbooks "company" while creating the detail and report options that you need in order to understand what is happening with each property.

If you need help setting up your chart of accounts, ask your accountant/ CPA—a critical member of your team—to lend you a hand. This person should be happy to help, and can do this fairly quickly for you.

#### KEY NO. 2B: DETAILED DATA ENTRY

Once you have your chart of accounts set up, you are ready to begin entering your data. Remember that you need to enter the details of every transaction. Most transactions will have some cash involved, so if you enter the details every time you receive or spend money, you probably will catch 98 percent of your transactions. Some transactions don't have cash involved, such as recording depreciation expense. These are done through journal entries. Since you will likely have some journal entries to do, I will give you a brief explanation of how to do these.

Understand that every transaction has two sides to it for accounting purposes; a debit side and a credit side (think left and right so the total of the left side always equals the total of the right side). Expenditures are always a debit to the expense, income, or asset account (left side), and a credit to cash (right side). Receipts are always a credit to an income, expense, or liability account (left side), and a debit to cash (right side). To increase an expense or an asset, you debit that account, and to increase income or a liability, you credit that account.

#### **KEY NO. 2C: JOURNAL ENTRIES**

When you enter a receipt or an expenditure into Quickbooks, the software automatically creates both the debit and the credit. But sometimes you will need to make a correction or adjustment to your books when there has not been a cash transaction. You do this with a journal entry. When you make a journal entry, you simply enter both a credit and a debit. Let's use our depreciation journal entry as an example, since everyone has to make this journal entry at least once a year:

Debit to Depreciation Expense in the amount of depreciation calculated for the period (usually based on tables provided by the Internal Revenue Service or your accountant). See page 26 for more details about the Magic of Depreciation.

Credit to Accumulated Depreciation in the same amount (this account is an offset to the asset account for the asset you are depreciating, such as a building). See? It's simple.

#### KEY NO. 3: CONSISTENCY

Learn to use the correct accounts, and use the same accounts for all similar receipts and expenditures. If you decide to put paper costs into office supplies, *always* put purchases of paper into office supplies. Don't put them into the office supply account one month and the office expense account the next month.

#### **KEY No. 4: FREQUENCY**

Do your bookkeeping no less than once a week. Two problems happen when you get behind. First, it becomes overwhelming, and you will tend to continue putting it off until the end of the year when it becomes urgent for your tax returns. This creates the second problem: Not having up-to-date bookkeeping means you cannot get good reports to make good decisions.

#### KEY No. 5: ONLINE BANKING

Personally, I do my bookkeeping every Friday morning. It takes me less than one hour because I use the systems that are available to me, such as online banking and automatic bill pay. Quickbooks will automatically classify all of my online banking to the right accounts with a few clicks of the mouse. I actually find it quicker to do the bookkeeping myself using these systems than if I were to use an outside bookkeeper (I tried that once and found it took me more time to correct the bookkeeping than if I just did it myself using online banking).

The next principle I'm going to share with you is how to get good reports from your bookkeeping software. If you review these reports each month, you will be able to make good decisions about your real estate business quickly and effectively.

### BUSINESS PRINCIPLE No. 4: REPORTING

All successful entrepreneurs understand the importance of managing their business by metrics. Metrics is simply a measurement of the day-to-day results of the business. Sometimes these measurements are raw numbers, such as cash flow. Other times they take the form of ratios. And still other times these measurements are comparisons, either to a previous period, to targets, or industry averages.

TIP If you don't know your numbers, you don't know your business.

#### REPORT NO. 1: STATEMENT OF CASH FLOWS

Let's start with the king of all raw numbers: cash flow. Unfortunately, it's rare that a real estate investor has a clear picture of his/her true cash flow. You should know the cash flow from each property as well as the overall cash flow for your real estate business.

There is a tendency among real estate investors to believe that all they need to know about cash flow is the difference in their bank account from the beginning of the month to the end of the month. But the real key to using cash flow as a tool

is to understand where the cash came from and where it went. A standard accounting report that you can use to figure this out is the Statement of Cash Flows. This report, though rarely used among real estate investors, is the most important report of all.

It begins with operating income. Operating income includes rents minus normal cash expenses, including repairs, maintenance, and management fees. It then details nonoperating items such as financing transactions and investing transactions. Financing transactions include any money that flows to or from your business because of loans. These include your mortgage payments as well as any loans you take out or money you put it. Investing transactions include any money that flows to or from your business because of investing activities. These include down payments on properties and cash from the sale of a property.

The end result is the increase or decrease in the amount of cash you have at the end of the period (month, quarter, or year) compared to what you had at the beginning of the period. This report makes it clear how much of your positive or negative cash flow is coming from operations versus other activities, such as financing or investing. Wouldn't it be great to know this and be able to

TABLE 1.3 Tom's Statement of Cash Flow

Property A	Oct - Dec
OPERATING ACTIVITIES	
Net Income	-6,706.40
Adjustments to reconcile Net Income to net cash provided by operations:	
Escrow Accounts	-174.40
Security Deposits	800.00
Net cash provided by Operating Activities	-6,080.80
INVESTING ACTIVITIES	
Accumulated depreciation	6,790.00
Accumulated amortization	18.00
Net cash provided by Investing Activities	6,808.00
FINANCING ACTIVITIES	
Mortgage Payable	-258.34
Net cash provided by Financing Activities	-258.34
Net cash increase for period	468.86

find out this information at any time? Table 1.3 is an example of a statement of cash flows for one of my properties. I pulled this report directly from my Quickbooks.

This report tells me several things about this property. First, it tells me there was positive cash flow. Second, it tells me that there was a loss for tax purposes (net income was negative), producing additional cash flow for me through depreciation. Third, it tells me that I paid down my mortgage by \$258, which is an additional benefit to me. If all I knew was that my cash had increased by \$468 for the period, I would never have learned these other important benefits from this property and may have thought the property wasn't doing too well.

#### REPORT No. 2: RATIO ANALYSIS

While raw numbers are helpful to know, serious analysis of your real estate business comes from ratios and comparisons. A list of the most common ratios used to analyze your results is found in Table 1.4.

TIP Two of the most important ratios are the cap rate on your properties and your return on investment (ROI).

TABLE 1.4 Most Common Ratios Used to Analyze Property Results

Ratio	Numerator	Denominator	Tells You
Cap rate	Net Operating Income	Property Value	How much the property is earning
ROI	Annual increase in value plus income	Cash invested	Total return
Cash on Cash return	Net cash from investment after taxes	Cash invested	Cash return
Current ratio	Current assets	Current liabilities	Ability to pay liabilities
Debt/equity ratio	Total debt	Net Equity	Leverage
Return on assets	Net operating income	Total assets	Profitability
Debt coverage	Net operating income	Annual debt service	Ability to service debt from cash flow
Loan to value (LTV)	Debt	Value of Property	Leverage
Internal Rate of Return (IRR)	Complex formula		Average annual return on investment

#### RATIO NO. 1: CAP RATE

Your cap rate (or capitalization rate) is simply your net operating income divided by the value of your property. Remember that this figure represents the value of the property, not the cost of the property. Let's look at an example. Suppose your property produces \$10,000 per month in rent, or \$120,000 for the year. And suppose your operating expenses (remember, this doesn't include mortgage interest or principal payments, or depreciation) are \$70,000. This means that your net operating income (NOI) is \$50,000. If your property is worth \$500,000, then your cap rate is 10 percent.

You can use this information to make decisions. Let's suppose that you have a loan on the property with a 7 percent interest rate. If your cap rate goes below 7 percent, then you need to think about selling the property. Why? Because now you have what is called "negative leverage." Negative leverage occurs when your return is less than you are paying on your loan. At this point, it is actually costing you money to borrow because the cap rate is lower than your borrowing rate.

When Ann and I sold our fourplexes in Mesa, the cap rate had dipped down around 5 percent. The interest rate on our mortgage was 6.5 percent. So we were now into negative leverage. On top of that, we had negative cash flow. So it was time to sell the properties. And we did so at a substantial profit because we watched the cap rate. When we purchased the properties, the cap rate was around 10 percent. Though our net operating income never increased, our property value doubled simply because of the cap rate decreasing from 10 percent to 5 percent.

#### RATIO No. 2: ROI

Another ratio we review is Return on Investment, or ROI. This ratio tells us how a property is doing overall. It's critical to review this ratio on a regular basis. I know several investors who calculate expected ROI when buying a property but never again. Like the cap rate, your ROI can tell you if you should be holding on to the property or if you need to do something different with the property.

For example, one of my criteria for investing is an after-tax return of at least 30 percent. This includes cash flow from the property and the appreciation on the property plus my tax benefits from the property and principal reduction

on my mortgage. A few years ago, I bought a property in Utah that looked like it would have an ROI of 35 percent over a five-year period. But it turned out that the property was very difficult to rent, so the ROI was less than expected. Once it was clear the ROI was going to fall below my 30 percent requirement, I sold the property and found another property that better fit my investment criteria. It should be obvious to you by now that a lot depends on coming up with the appropriate investment criteria. Many of your decisions will be based on these.

Working through your numbers and applying them to your criteria is where another member of your team—your wealth coach—will be critical. Everyone should have a coach for his/her business. Your coach should be someone well versed in real estate and in overall wealth strategies. Go to www.ProVision Wealth.com/wealthstrategies.asp for more information on wealth coaching.

#### REPORT No. 3: COMPARISON REPORTS

The third type of reporting is comparison reporting. Comparison reports take the actual data from your real estate business and compare it to some other data, such as industry standards, past performance, or expected/budgeted performance. Let's suppose that when you bought your property, you expected that it would appreciate 10 percent per year. Suppose the actual appreciation is 15 percent.

Your appreciation report should show you not only your current appreciation, but also your expected appreciation and perhaps the average appreciation in the market. This gives you a good idea of how you are doing compared to the market and to your own expectations and whether you might want to consider buying more property in that market or selling what you have so you can buy other property that better meets your criteria.

Can you see how important it is to have good reports? It's not just the raw data you want; it's also the ratios and the comparisons. One of my biggest complaints about many property managers is that they produce terrible reports. Typically, they give you only the raw data, and frequently even that is impossible to understand. Let me show you the type of report my property manager gives me.

While it doesn't give me any analysis, at least it gives me the data in a way I can create my own analysis. I can see immediately that I have positive cash flow, which meets my criteria. I now need to take this information and put it into my reporting system (Quickbooks or something similar), and from that system I can create reports that give me cap rates, ROI, and other analyses.

\$11.10 +

\$999.00

a dood i roperty Report			
Property Address	Lease Rate: \$1200/mo		
Rent Collected:	\$1200.00		
Less 8% Management Fee:	\$96.00		
Expenses-HOA Fee:	\$105.00		
Amount to Owner	\$999.00		
Mortgage Payment:	\$987.90		

TABLE 1.5 Real Life Example of a Good Property Report

#### **BUSINESS PRINCIPLE NO. 5: TAXES**

March 2009 Cashflow:

April 2009 Projection:

If you want to make an immediate impact on the return on your real estate, you need to pay close attention to tax laws.

The fastest way to increase your ROI on a property is to take advantage of the tax laws in place to encourage real estate investment.

The single biggest expense for most people is taxes. In the United States, which is routinely considered to be a low-tax country, the average business owner earning \$100,000 pays more than 50 percent of his earnings to the government in some form of taxes. These include income taxes, property taxes, transfer taxes, sales taxes, employment taxes, and excise taxes, not to mention estate taxes.

Some ancient civilizations equated a 50 percent tax to being in bondage. Yet here we are in the twenty-first century paying more than 50 percent of our income in taxes and accepting this as okay. The good news is that if you are in business, and particularly if that business is real estate investment, you can easily lower this rate from 50 percent to 20 or 30 percent. In fact, many of our clients at ProVision who are serious real estate investors legally pay no income tax at all.

Think about what you could do with the extra money you would have if you reduced your income taxes by even 20 or 30 percent. How much more real estate could you buy? How much faster would your portfolio grow? I once calculated that someone in the 30 percent tax bracket could double his investment portfolio over seven years if he simply maximized his tax benefits from real estate and reinvested these savings into his portfolio.

When I tell people that they can legally reduce their income tax by 30 percent or more, they are immediately skeptical. They think I must be getting my clients into some tax shelter. They are correct. That tax shelter is real estate investing. And it doesn't matter whether it is residential, commercial, or industrial property. In the United States and many other countries, real estate is a highly favored investment under the tax laws.

# In the United States and many other countries, real estate is a highly favored investment under the tax laws.

So let's talk about what you can do to receive the maximum tax benefit from your real estate. We will focus on the laws of the United States, but keep in mind that many other countries have similar laws. So even if you don't invest in the United States, these tax reduction principles may apply to your real estate investments in Canada, Europe, or other areas of the world. Here are five ways to reduce your income tax by 30 percent or more.

#### TIP No. 1: TAX STRATEGY

What? A tax strategy? Didn't we just talk about creating a business strategy for our real estate earlier in this chapter? And now we are going to create a tax strategy? That's right. A tax strategy: a systematic plan of action for permanently reducing or eliminating income taxes.

A good tax strategy is like a good business strategy in many ways. You have to look at the big picture, including not only your real estate but also any other businesses and investments you own. And you have to look at it from a long-term perspective. My personal tax strategy includes aspects relating to my two sons. One of my sons, Sam, works in both of my businesses and wants to be involved for many years to come. My other son, Max, has no interest in business and wants to write children's books. So my tax strategy keeps my sons' interests in mind. They both own parts of my business, but I have to structure their ownership differently, since one is actively involved and the other is not.

Many of our clients work together as a couple on their business. My wife, on the other hand, has no interest in business per se and is interested in helping me only with the speaking part of my business (she is a wonderful speaker and entertainer). So my tax strategy cannot, for example, include my wife as a real estate professional.

A good tax strategist could really help here. So, another team member for you is a tax advisor who specializes in tax strategies.

Your tax strategy needs to be a plan that you can readily accomplish without making life too complicated. Of course, a good tax strategist could really help here. So, another team member for you is a tax advisor who specializes in tax strategies.

#### TIP No. 2: ENTITY STRUCTURE

Which type of entity should you use? Should you use a limited liability company (LLC), a corporation, or a partnership? Or should you avoid using an entity at all? In some countries, where there is not a lot of litigation, you may not need a separate entity for your real estate. But in the United States, where 95 percent of lawsuits worldwide are filed, the proper entity is essential. Let's look at a quick overview of the tax entities available in the United States.

While every person's situation is different, let me give you a few pointers about which entity you may want to consider for holding your real estate investments. From an asset protection standpoint (discussed in detail in another chapter of this book), LLCs are frequently the best entity to use. One of the great things about LLCs is that they don't have any tax consequence. You can elect to tax an LLC anyway you want. An LLC can be treated as a sole proprietorship, a partnership, an S corporation, or a C corporation.

For most real estate rental properties, you will want to be taxed either as a partnership or a sole proprietorship. Don't make the mistake of putting your real estate rentals into an S corporation or a C corporation. This could spell disaster if you ever have to take the property out of the corporation to refinance it; you will be taxed as if the corporation sold the property to you at its fair market value. I had someone in my office recently who owned his investment property in an S corporation. We estimated the tax cost of refinancing to be in the neighborhood of \$250,000 simply because of the entity structure.

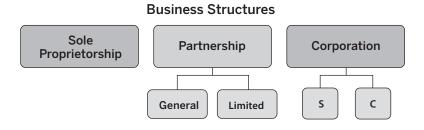


FIGURE 1.3 Overview of Entities

Don't make the mistake of putting your real estate rentals into an S corporation or a C corporation. This could spell disaster if you ever have to take the property out of the corporation to refinance it; you will be taxed as if the corporation sold the property to you at its fair market value.

If you are a real estate dealer or developer, you may want to consider S corporation taxation. This includes those of you who want to fix and flip properties. The reason? You can significantly lower your social security taxes by owning your property in an S corporation. And since you probably won't need to distribute the property out of the company except when you sell it, you won't have the bad income tax consequences I spoke of earlier.

#### TIP No. 3: TRAVEL, MEALS, AND ENTERTAINMENT

Remember that the United States and most other countries tax only the net income from a business. So any expenses that you can treat as deductible expenses lower your income tax. The most overlooked deductions in the real estate business are travel, meals, and entertainment expenses. The rule in the United States for meals and entertainment is that if you discuss business before, during, or after the meal or entertainment and the discussion is necessary and ordinary for your business, then you get to deduct the cost of the meal or entertainment.

I'm not talking about going to dinner with your real estate agent or your accountant (though I'm sure they would appreciate it). I'm talking about going to dinner or a sporting event with your partner. For most of you, your business partner in real estate is your spouse. My experience with business owners is that when they go to dinner with their spouses they almost always talk about business. And if you and your spouse are working on the real estate business together, I can virtually guarantee that you are talking about your real estate every time you go out to eat.

My wife and I eat out once or twice a week on average. I cannot even remember the last time we had dinner out and did not discuss business. These discussions are essential to our success as business owners, even though she does not maintain a very active role in any of our businesses. She has a perspective, though, that I find extremely useful as I make business decisions.

So stop paying for your meals out of your personal bank account, and start paying for them from your real estate business bank account.

Travel is a little more difficult to deduct, but not much. If you are traveling within the United States, you simply have to prove that your primary reason for the trip was business. You prove this by showing that you spent more than

50 percent of each eight-hour workday discussing or working on your real estate investment business. This could include your annual meeting or you could simply be investigating real estate opportunities in that location.

We had one client who applied these principles and ended up with a \$1 million deal. He really liked to travel to New Mexico. Knowing that he had to look at real estate to deduct his travel expense, he set up a meeting with a local real estate agent to review land development opportunities in his vacation spot. He ended up finding a deal that netted him \$1 million. And, of course, he got to deduct his travel expenses.

#### TIP No. 4: DEPRECIATION

After Robert and I met with the *Arizona Republic* journalist to discuss 40 percent returns, we walked across the street to have lunch at a local restaurant. Robert asked me what I thought about depreciation. I told him I thought it was like magic. Where else can you get a tax deduction for something you didn't pay for and that is appreciating in value? Yet that is exactly what happens with depreciation in the United States, Canada, and many other countries. Here's how it works:

Say you pay \$500,000 for a house that you are going to rent. You put \$100,000 of your own money into the house, and the bank loans you \$400,000. You get a deduction for a portion of the cost of the house each year—not just a portion of your \$100,000, but of the entire purchase price. Let me show you the calculation for U.S. tax purposes.

Let's estimate that 20 percent (or \$100,000) of the cost of the house was for the land. Even the IRS recognizes that land does not wear out, so we don't get to depreciate the land. But we do get to depreciate the remaining \$400,000. At a minimum for residential property, we should get a deduction of 3.636 percent or \$14,545 each year. And that's assuming that the entire \$400,000 is allocated to the building. You can increase this deduction by doing what's called a cost segregation or chattel appraisal.

Briefly, here is what happens in a cost segregation. Your accountant or his engineer goes through your property and segregates (on paper) everything that could easily be removed from the building and is not necessary for its basic operation from the building itself. Those items that can be removed are called personal property or chattels. Personal property can be depreciated at 20 percent or more per year.

In our case, let's suppose that \$100,000 of costs is segregated from the building. This would increase our annual depreciation deduction from \$14,545 to

\$30,900—more than double. So while our property appreciates, we still get a tax deduction for depreciation of more than \$30,000. This is the best of all deductions, since there is no cash outlay involved other than the down payment on the property.

So if our cash flow is \$30,900 or less, we will not pay any income tax on our monthly cash flow. And if our cash flow is less than our depreciation, then we create a tax loss from the property that we can use (with proper planning) to offset income from other sources. This is the primary reason many real estate investors are able to reduce their income tax by 30 percent or more and why some real estate investors pay no income tax at all. See how this can increase your return on investment?

#### TIP No. 5: DOCUMENTATION

Last but not least, let's talk briefly about the importance of properly documenting our real estate transactions and expenses. Without good documentation, the IRS has the right to disallow your deductions. What a waste of good deductions! We have already discussed the most important form of documentation—good accounting.

In addition, there are other forms of documentation you must keep. For travel, meals, and entertainment, you must keep receipts, and you must note who you were with, where you went, what you discussed, the date of the event, and why you incurred the expense. For automobile deductions, you need to maintain a log of business versus personal miles driven. And for your entities, you need to write down minutes that detail all of your meetings and major transactions.

Documentation is not the most fun part of real estate, but it's not too difficult if you just take a few minutes a week to take care of it. Stay on top of it. If you don't know exactly what you need to document, consult with your tax preparer. Remember that if it isn't documented, then you probably cannot prove to the IRS that it was a legitimate deduction.

So there you have it—five easy opportunities to reduce your income taxes while making tons of money in your real estate business. Now you can see why smart business owners include tax planning as one of their keys to success. Applying these basic principles to your real estate business will enable you to build enormous wealth in a very short time. Remember to begin with a strategy, add a team, maintain good accounting, regularly review your reports, and minimize your taxes by creating a long-term tax strategy. The sooner you begin treating your real estate investing as a real business, the sooner you can stop working so hard and start reaping the profits that are there for all good real estate investors.

#### WAYS TO LEARN MORE

ProVision Wealth Strategy U—a free resource at www.ProVisionWealth.com/WealthStrategyU

ProVision Business Start-up Kit—a series of five training modules on starting up your real estate business. Includes courses on bookkeeping, year-round tax planning, entity structuring, and setting up a business.

ProVision School of Wealth Strategy—a monthly subscription to comprehensive training materials on building wealth. Includes courses on creating your wealth vision, building your wealth team, and designing your personal wealth strategy.

ProVision School of Tax Strategy—a monthly subscription to comprehensive training materials on permanently reducing taxes. Includes courses on designing your family tax strategy, involving your children in your real estate business, and getting the greatest tax benefits out of your real estate.



For more than twenty-five years, **Tom Wheelwright** has strategically developed innovative tax, business, and wealth strategies for sophisticated investors and business owners across the United States and around the world, resulting in millions of dollars in profits. His goal is to teach people how to create a strategic and proactive approach to wealth that creates lasting success. As the founder of ProVision, Tom is the innovator of

proactive consulting services for ProVision's premium clientele, who on average, pay much less in taxes and earn much more on their investments. He coaches select clients on their wealth, business, and tax strategies; lectures on wealth and tax strategies around the world; and is an adjunct professor at Arizona State University.

Charles W. LOTZAR

# A Real Estate Attorney's View of Assembling and Managing Your Team

I first met Chuck Lotzar in 2001 or so when he was a senior partner in a national law firm. At Chuck's former law firm, I delivered a presentation to approximately ten attorneys that covered my rich dad's philosophy on money, wealth creation, and wealth management. Chuck seemed to be the only one out of the ten who understood or was interested in what I was saying.

In 2003, Kim and I used Chuck to finalize one of our biggest real estate investments. It was a zero-down deal that would put more than \$30,000 a month net income in our pockets. If not for Chuck, this deal could have been our biggest nightmare. He found irregularities that most people, including most lawyers, would have missed. On top of that, after the deal was closed, Chuck offered to give us a discount on some of his firm's legal fees since he felt his firm did not work as effectively as it could have. Needless to say, we told him to bill us in full and keep the money. He had more than earned it.

In 2007, Chuck again came to our rescue, this time as our personal attorney against our former business partner. The lawsuit was the worst, most vile event in Kim's and my life. If not for Chuck, I do not know where Kim and I would be today.

The good news is that Chuck Lotzar has turned out to be far more than our real estate attorney. Through Chuck's guidance, the Rich Dad Company has emerged stronger, better staffed, and much more profitable. Personally, I have emerged more

mature, wiser, and less of a hothead, which is a miracle. Chuck has not only made Kim and me vastly richer; we have become better entrepreneurs and investors.

The lesson again is this: It is often through our worst deals with the worst people that the best people emerge.

-ROBERT KIYOSAKI

I know attorneys see the world differently than most people. A working relationship isn't just a working relationship; it ideally should be a contract between two parties with built-in protections, limitations, and provisions, just in case the relationship goes south. A piece of real estate isn't just a piece of property; it's an asset that brings with it the need for appropriate entity structure, identification of risk, allocation of risk, mitigation of risk and liabilities, and a host of other legal protections and caveats associated with its development, management, and eventual sale.

I know you're thinking life is easier when you are not an attorney. You're probably right! But for me life as an attorney and particularly a real estate attorney is full of the excitement, the challenges, and the accomplishments that can come only from working with people so that they sleep well at night, have their family fortunes protected, and bring their dreams to life. It's a profession that keeps me continually learning, which I love. Real estate is a dynamic field that keeps every day at the office new and fresh.

The likelihood that you are reading the chapter written by an attorney first is slim, so I'll assume you've read at least a few chapters before mine. If you have, you've probably noticed that there are a number of references in them to team members: the professionals it takes to make a real estate deal actually happen. Many of the contributors list the types of team members that they need in the type of real estate work that they do and how they have helped.

Well, I will echo their beliefs. Team members are the deciding factors in spelling success or disaster for a real estate project. In my practice, I have seen teams that operate seemingly effortlessly and others that are clumsy and doomed to failure. So how do you assemble one that works effortlessly, and avoid the kinds that are disasters waiting to happen? The answer is, you can't. You can only try to do your best and know that the reality of your team—particularly as you are just starting out—will fall somewhere in the middle of those two extremes. Your job will be to assemble and manage a group of pros that makes its way progressively more efficient to close every deal you do.

My perspective on teams and team members is different from the views of many in this book because I am *one* of those team members. Many of the others

in this book are the investors who drive the team. They delegate to team members who advise them. I'm the one they delegate to and who advises them on how to lead the team. That gives me a slightly different perspective. Combine that with my attorney's perspective and you have a chapter with three primary purposes:

- 1. To tell you who you need on your team and how to know you have a winner.
- 2. To identify known risks and make sure that they are properly allocated among other writing parties, including the members of your team.
- 3. To establish performance measures and deadlines, and to follow up to make sure that each of those performance measures and deadlines are met in a timely manner.

See, this is where my lawyer's mentality comes into play. I know your team will not be perfect, no matter how perfectly you follow this book's directions, how well you interview potential team members, or how ironclad their references were. Life and real estate deals are not that cut and dried. So what do you do? Well, quite simply, you do your best on the front end, and you attempt to protect yourself on the back end.

#### THREE RULES OF THE GAME

Before you say to yourself, "This team thing seems like more trouble than it is worth. For my project, I'll keep it simple and do most of the work I need alone. I'll keep the team small—as small as possible—and that will minimize my problems," understand that it is very hard to do anything in real estate alone. It is a team sport and as such, I have assembled my Three Rules of the Game.

Nowhere else will your team come into play more than when it is time to perform your due diligence. It's a necessary part of every real estate deal, and with the right team it can be your best friend and actually a lot of fun because you often find the hidden gems that can signal great opportunity. On the other hand, it can be the beginnings of a vivid nightmare you are living because you are the proud owner of a "problem-property," thanks to a team that missed something big during due diligence. Again, the first camp is the place to be.

You'll recall that the due diligence period is usually not less than sixty days in length. Its purpose is to discover any problems and opportunities with a property to determine whether you want to go through with the transaction, and if so with what specific stipulations. It's also designed to allocate and alleviate risk among various parties: the buyer, the seller, the lender, and the various third-party professionals on your team.

#### Chuck's Three Rules of the Game

**Rule No. 1:** Talent pays for itself. Accept that hiring a capable and talented real estate team to complete your transaction is in your best interest. Although there will be costs up front, your investment should more than pay for itself over time.

**Rule No. 2:** You are hiring folks' brains; let them use their brains to solve your problems. Allow teammates to give you their honest and complete assessment of any transaction given the circumstances presented—you want to know all of the problems so that you can craft solutions and quantify the costs of obtaining those solutions. Unfortunately, in some instances you will learn that the cost of continuing with the transaction outweighs the opportunity to be achieved, and you are forced to stop so as to prevent yourself from throwing good money after bad.

**Rule No. 3:** It is better to hire someone with outstanding judgment and wisdom than a person who has merely completed similar types of transactions.

As I mention in rule number two, when it comes to due diligence, you want a team that will be willing to learn the truth about the property and tell you the brutal facts. If your baby is ugly, you need professionals and advisors who aren't going to be afraid to tell you the truth to your face—before the acquisition takes place. So let's delve into the team members and their roles from a fellow team member and a lawyer's perspective.

Consider these your core team members, the ones you'll need for virtually every real estate deal you do. I believe that people generally fall into two categories: those who are relationship oriented and those who are transaction oriented. Although I have a law practice based on the ability to successfully complete transactions, I am a relationship-oriented person who generally seeks out other teammates who are also relationship oriented. I am willing to work with other teammates who are transaction oriented, but I do so recognizing that their ability and willingness to step up to solve a problem is limited, especially after the transaction closes.

#### REAL ESTATE ATTORNEY

Notice how I wrote *real estate attorney*, not just *attorney*. That's the first tip I will give you right up front. Real estate transactions are significantly different from other transactions, so it is critical to hire an attorney who understands

and is experienced in real estate. Contract attorneys without real estate experience are not good enough.

The reason I am so emphatic here is because a good real estate attorney can take a lot of the pressure off you by acting as the quarterback and taking responsibility for coordinating the entire team. A good attorney is strong, experienced, and at the same time self-confident enough to know when he or she needs your input or help from a third party. There are times when a real estate transaction will have nuances that your lead real estate attorney—no matter how experienced—may not have ever encountered before. You don't want your attorney learning on your transaction; you want an attorney with a network of people, inside or outside the firm, that he or she can call on to bridge any gaps.

Often a good real estate attorney can be the master of the due diligence budget and calendar and keep all the other team members on track and on time with their deliverables. That means you'll want your attorney on board early, right at the very start, to handle the early documents, such as the term sheet or the letter of intent, to make sure that the allocation and assignment of risks are thoughtfully documented for closing.

#### **Real Life Story**

every real estate opportunity is different, and it's the truly unique ones that sometimes cause your teams to expand beyond your expectations, even into the realm of the unbelievable.

Too often real estate investors become successful based on their ability to overcome numerous problems, and they become insensitive to the weight of certain problems that would otherwise thwart a transaction. I recall one group of clients who were prolific real estate investors. Although they were astute business people who accomplished a number of successful transactions in sequence, their history of success impeded their ability to walk away from a bad deal, even when they knew that there would be insufficient equity in a transaction and visible and indivisible deferred maintenance issues with the heating and cooling system for the apartment complex, which needed replacement and caused the buildings to settle in the ground by more than one foot! No matter how successful you have been in the past, you need to replicate good habits for the diligence and closing with each new transaction.

Most often, however, your team will be highly predictable and consist of several core members. You will find that the more you work with them, the better you will all work together, which will increase your efficiency.

A good real estate attorney can be your greatest ally. I frequently find myself providing ideas and advice that will enhance my clients' transactions and their businesses as a whole. At our firm, we approach projects from a business-owner's perspective. Business owners want us to tell them the things that are standing in their way, of course. But they also want us to come up with innovative ways to transcend the problems and get the deal done. If you have an attorney who seems to be pointing out all the problems without posing solutions, that's a sign that you may need another attorney. If you have an attorney who conducts himself or herself in a manner that makes you uncomfortable, e.g., rudeness, or overly passive or overly aggressive under the circumstances, then that's another sign that you may need another attorney.

Specifically, it's our job to read and analyze all documentation, including third-party reports, title and survey, purchase and sale agreements, and loan documents. Sometimes, we may be requested to draft these documents along with corporate entity documents when dealing with equity investments and partnerships.

## Hiring a Real Estate Attorney? What to Look For, and What to Watch Out For

#### What to Look For

- Portability of past knowledge, wisdom, and judgment
- Availability of time to do the work
- An understanding of professional limitations
- Openness to engaging the assistance of other lawyers or law firms
- A willingness and ability to work as a team player
- Experience in various forms of real estate transactions
- Experience with complex finance structure of real estate transactions
- Demeanor and approach to the practice of law, e. g., that's part gentleman, part pit bull
- The support of the law firm—how deep is the bench?

#### What to Watch Out For

- Any past malpractice claims
- Any past Bar complaints
- Experience with contracts, business, and litigation, but not in relation to real estate
- A personality and/or demeanor incompatible with the client's personality and/or demeanor

Your attorney can either bill you hourly for his or her work or provide a soft estimate for the scope of work. Should the scope of work exceed the estimate, the additional work is billed at the hourly rate. Another payment method is hourly against a hard estimate. These agreements generally have a large contingency built in for unforeseen events that is payable at closing. This type of contract can put the attorney and the client at odds. You want your attorney to find the unexpected—that can save you in a real estate transaction—but if you are worried that the work of searching for the unexpected will cost you more money, you may be thwarting your own success. In the best instances, the fruits of the deal, or the savings in terms of money and/or risk, a contingent fee that changes which party is in control will more than pay for any attorney fees. Many of our clients feel we have more than earned our fees, and that's ideally what both sides want.

Over the years I have focused a good portion of my law practice working on contingent-fee matters related to large revenue bond financings and tax credit projects. Whenever I have a contingent fee, I want to be the person with the most control over the ability to advance and close the transaction. However, a lawyer's compass needs to be completely aligned with the interest of his client, regardless of his fee arrangement.

#### How to Construct an Effective Engagement Letter

ost members of your team will require an engagement letter before beginning work. They may provide one, or you can. To protect yourself, make sure the following points are included:

- Spell out scope of work, particularly the roles of each party.
- •Specify the nature and timing of payment, including timing of service and due date.
- Define the particulars of termination for both the contractor and you.
- Be specific on needs (software) and deliverables (eight copies of plans, etc.) due to cost and which party will bear the cost.
- Disclose conflicting relationships.
- · Identify and allocate known risks.
- · Dispute resolution.
- · Limit liability.

#### REAL ESTATE BROKERS

Real estate brokers are important team members because they are the generators of opportunities. They can decide who sees a property that is coming online first and can be the bearer of great opportunities. What it takes is a broker who understands the importance of relationships and working as part of a team.

On the other hand, many brokers are transactional, living and dying by their fees, which naturally results in an eat-what-you-kill mentality. They will indiscriminately pose opportunities that are nothing more than distractions because they do not fit your business goals. What you really want is a real estate broker who looks out for your best interest, understands your needs, and seeks out opportunities that match them. That adds value.

Beyond this, the true role of a real estate broker is to bring a willing buyer and willing seller together, not necessarily to ensure his or her client gets the best deal. But the good ones do both. They work to execute the best possible transaction for their client from start to finish.

Sometimes a real estate broker will perform what is known as dual representation, which means the same broker will represent both the buyer and the seller. On the surface, this may seem like an opportunity to save some money in commissions; after all, typical transactions have two brokers who must share

#### Real Life Story: How to Know Your Real Estate Broker Is Looking Out for You

The dual brokerage relationship does not trouble me when I see sophisticated parties on both sides of a transaction. The broker frequently has problems when there is a mismatch of sophistication among the parties. I have had many conversations with brokers who had dual agency relationships that they regretted once problems arose.

I have found that the best real estate brokers have the client's interests at heart. The best example I can give relates to my good friend and client, Craig Coppola, who was acting as my real estate broker in my attempt to buy an office building for my law firm. Although I had my heart set on buying a particular building, Craig was a good friend and professional broker who looked me in the eye and told me that it was not in my best interest to act and that I needed to be patient as the market was trending downward. Clearly, Craig's advice was in my best interest and not in his short-term interest since no commission would be paid.

the commissions. But dual representation can be tricky, and in the very least it requires full disclosure of all known facts and circumstances to avoid conflicts of interests.

While most people in business recognize the need to adjust to market changes, real estate brokers really need to moderate their styles as market conditions fluctuate. During the boom times of the mid 2000s, many real estate brokers, based on the volume of work, became more transactional as they tried to close as many deals as they could. But the best ones knew that booms also create busts, and it's the real pros who maintain relationships during the booms that have business during the down times. The best brokers also know that the height of the market is not the time to buy and provide that level of counsel to investor clients. They are market advisors as well as salespeople who are in it for the long term and know that no deal today is worth the loss of many deals tomorrow. That's the kind of broker you want.

#### ACCOUNTANT

I have found that almost all business is based on some form of mathematics, and it is important to have accountants who are well versed in the intricacies of real estate. In fact, much of the advice that I gave you with respect to establishing a relationship with a real estate attorney has equal weight to establishing a relationship with an accountant.

I have also found that one of the first folks hired internally by real estate investors is an accountant who will be charged with working cooperatively with an outside accounting firm. Frequently, the internal accountant is charged with a substantial amount of responsibility beyond accounting and feels pressure to limit the involvement of the outside accounting firm. If the internal accountant is strong enough, then there will not be problems. Unfortunately, problems frequently do arise based on lack of communication and sophistication.

A strong real estate accountant will understand the effect of changes in deal structure on the various tax attributes such as amortization, depreciation, and losses (which are inevitable during a construction phase since no money is being generated during the development and construction of the project). Additionally, a real estate accountant will know when it is in your best interest to obtain a cost segregation study to identify the component parts of the building(s) so as to allow for an accurate and possibly accelerated application of amortization and depreciation.

#### ARCHITECT

First of all, special thanks to Greg Zimmerman and Chris Ilg for sharing their knowledge on this subject. Architects are critical members of any real estate team because they have the ability like no one else to provide creativity, innovation, and magic that can transform an ordinary property into a showpiece. They also have the ability to create a lot of expense that sometimes isn't needed at all.

Good architect partners understand that while they may have the ability to turn a property into a project that provides accolades and acclaim, the project objectives may dictate otherwise. The project may require the architect make minor modifications that deliver big results. They are not exciting modifications, and they are often not very dramatic. They may not even be all that rewarding to do, but sometimes that's the nature of the project, and although the design work might be mundane, it can deliver a big payoff for the investors. And that is anything but mundane. While it's more fun to redesign an apartment building to create exciting loft living environments, a profitable, cash-flow-positive project may require only that the architect figure out how to fit a washer and dryer in each existing unit. This is actually one of the biggest challenges faced in the apartment industry. The trend is away from common area laundry rooms, and architects are challenged to make washers and dryers work in small spaces.

Design professionals are a lot like physicians or attorneys. They specialize. While there are excellent neurosurgeons out there, you don't want the neurosurgeon performing your heart surgery. And the attorney who makes a living in divorce court isn't the one you want handling the financial complexities of a real estate transaction. Just the same, you don't want the architect who designs million-dollar homes designing your mini-storage investment property. You want the architect who can design those structures in his or her sleep.

But the biggest reason why you want to work with experienced, specialized architects is because they know the ins and outs. National and local codes change almost daily. Only architects and their firms can keep up with it all. Even the slightest revision to any of the several codes could have a serious impact on a design. As an attorney, I have seen too many investors' projects get caught up in the complicated codes and laws of building, remodeling, and restoring a property. It wastes a lot of time and can get messy. It's never easy to fight city hall, and with the right architect who knows the laws and the regulations, you should not have to.

Let me elaborate on the word *experience*. Architecture is a lifelong endeavor, and it is not unusual for an architect to require years of experience before truly

#### **Experience Is Everything**

When you work with an experienced, specialized architect partner, you reap the advantages:

- · Design moves along quicker.
- There is not a steep learning curve.
- You get a completed design that works with fewer surprises.
- Plans, although custom, are somewhat field-tested.
- Building is smoother because the plans have commonalities with past projects.
- He knows the ins and outs of building codes.

gaining the amount of competence required to guide the client through a highly specialized project. It's not necessarily just the design aspects that I am talking about. It's the peripheral know-how that cannot be learned in school but can come only from doing things like working through the political process. Working positively and effectively with federal, state, and city employees is a honed skill that only comes over time. And let's not forget the value of a keen sense for anticipating market trends. After all, the work you are hiring from an architect may be happening today, but it needs to be valued by customers for years to come.

Once you interview and select your architectural firm from these perspectives, you can also look at other important requirements like working relationship and costs. I won't elaborate too much on the fact that regardless of how skilled the architect, if that person can't work with the team or with you, you need to keep looking. Relationships are everything, particularly when it comes to the architect. Too often the design side of the project can put off the trades side of the project by being overly demanding about aesthetics and not being open to finding reasonable solutions that don't compromise the look and function of the project. It's extremely important to have a strong and collaborative working relationship between an architect and the general contractor. Forcing the architect or the general contractor to work with an architect or general contractor that they don't work well with leads only to trouble for the property owner.

When it comes to money, be prepared to fully spell out exactly what you are hoping to achieve—your objectives—and how you would like to achieve them. Share your budget both for the design aspects of the project and for how much you plan to put into the building process. You must be concerned at this point with the architect's fees, yes, but also the cost to build out the architect's design.

Again, having been involved in many real estate projects, I have seen architects create designs that are simply too costly to build under the predefined budget and profitability constraints. Those are severe mistakes that can cost time and money. Architects and contractors must communicate to avoid these kinds of problems.

The better the information that you give the architect up front, the more accurate his fee proposal should be. Understandably, it is difficult to have a handle on every issue surrounding a project; things do come up that are unexpected. But there are ways to protect yourself a bit from costs getting out of control. First of all, you may want to begin your working relationship with an architect by putting together an agreement for the due diligence and preliminary design/consulting work. There is nothing wrong with doing this, and as long as both you and the architect understand that further work is contingent on the success and outcomes of the preliminary work, you may find this is the best arrangement.

You can implement this kind of arrangement with either a phased contract or better yet, a time and materials contract with provisions for a subsequent contract using the American Institute of Architects (AIA) form B181, which is a standard agreement between an owner and an architect. You can find this form on the Internet when you search AIA B181. It may serve as a good reference for you.

The benefit of this arrangement is that you can move forward without a huge commitment and no real idea of what can be done. That's handy because most likely at this point, you won't have much idea of what can be done. That's why you need the architect. The benefit to the architect is job security. It's nice to know that if the due diligence is favorable, all further work, including time, designs, and working drawings will be developed in his or her office. That also is excellent incentive for the architect to work harder to find feasible design solutions that fit into the budget for the project. If he or she wants more work, then make the project work.

I've seen this approach work well quite often. One minor, but important, point is that the services you contract with the architect may require the services of other consultants. I recommend contracting with them directly to maintain knowledge and control over the outside service provider's work and progress.

Assuming the project moves forward, and you and the architect have executed the contracts, the next phase is all about communication. The best, most efficient projects I've been associated with have been ones where the design team holds weekly meetings and provides progress plans and updates for review. With so many moving parts to any design project, keeping everyone in-

formed is always a top priority. When well executed, it speeds up the process and delivers far better outcomes.

Once the design and development phase is complete, the construction documents get under way. At this point, it is the architect who should control the consultants and keep the attorneys and lender informed of all progress. As a ring leader for the design and construction side of the project, all information needs to funnel through the architect to maintain control and ensure that no deviation to the schedule, scope, and of course, fees are made without his or her knowledge.

#### CIVIL ENGINEER

Civil engineers are frequently hired by your architect. They are responsible for locating existing utilities and developing the plans to connect to them or determine if and how to upsize the capacity. ALTA surveys are part of this process, as is obtaining a "will serve" letter from the utility provider, which legally obliges it to serve the particular project with utility service.

Civil engineers are also responsible for such things as drainage, grading requirements, and in cases where canal irrigation is involved, that too. Your architect will inform you when and why a civil engineer is needed for a project.

Your architect will review all contracts for service from not only civil engineers but all related design consultants. And I recommend you allow your real estate attorney to review these documents as well, solely from a legal perspective. By contrast, the architect will review them to make sure the intent of the design is being met and to look for gaps and overlaps with the goal of a seamless scope of service.

You will want to execute the contracts once your real estate attorney and architect have reviewed them and given them the go ahead. Often these contracts contain contingencies or line items in them that are part of the contract, but which could be separately executed or deleted as needed. Your attorney and architect can point these out, but be aware that if these contingencies are executed in the course of work because of requirements in the field, they can and often will cost you more money.

In my experience, civil engineers are not known for adding on unneeded services, but rather omitting services. And it is very difficult as a property owner, particularly if you have not been doing this work for twenty years, to know what the civil engineer should have done until there's a torrential rain and you find half your parking lot is submerged in a murky brown puddle. Then you know more work should have been done regarding drainage. These things happen.

The challenges a civil engineer can solve go beyond the concrete world of grading, utilities, and drainage. I always recommend to my clients that they find civil engineering firms with a lead engineer or representative who is not only knowledgeable of civil engineering but knows how to walk the corridors of city hall. Political savvy is a huge value-added advantage. Knowing the people who matter and then presenting your case before city officials and a crowd of interested citizens without acting and sounding like a civil engineer is a real ace card to hold.

#### **Three Most Common Pitfalls with Civil Engineers**

- 1. Delivering in a timely manner.
- 2. Plans that do not have sufficient detail to match the existing utilities.
- 3. Plans that fail to adequately take into consideration the property's topography as it relates to water retention and drainage.

Overcome these problems by holding your civil engineers to incentivized timetables and have your engineer, architect, and your contractor review the drawings with all those involved in advance.

#### PROFESSIONAL SURVEYOR

We've all seen surveyors standing in the middle of the street, gazing through their transits and taking measurements of the ground. This information is precisely what makes property owners and lenders sleep well at night, knowing that the properties they are considering during the due diligence phase are all that they have been stated to be. And best of all, they report this information with a very official document that bears all the appropriate seals and certifications. It's the real deal, and it becomes a matter of public record.

So what exactly are surveyors looking for, and looking at, through those tiny site scopes? When it comes to most projects, they are confirming or establishing the following:

- Easements. The surveyor is designating or verifying the access into and out of the property.
- Dimension and Location of Property. The surveyor is looking at and marking the property lines to determine the property's exact size and location in respect to other properties.

• Encroachments. The surveyor is looking at the property lines and determining if any structures belonging to another party are within your property line... or yours within theirs. This can affect the appraised value of a property and cost money to remediate.

- Location of All Buildings and Improvements. The surveyor is determining the exact placement of all buildings and improvements within the land parcel to assert that they are placed as specified and that they are within the constraints of local building codes.
- Nonvehicular Access. The surveyor is determining the exact placement of any nonvehicular access easements like pedestrian walkways that may exist on the property. These can impact building improvement and building placement plans.
- Traffic Calming Measures. The surveyor is looking at and indicating or planning the location of traffic-calming improvements such as speed humps, median plantings, etc., that slow traffic and improve the environment for residents, pedestrians, and bicyclists.

Of course, every project dictates what your surveyor will need to do, and every piece of land brings its own unique needs, too. In the mountainous, boulder-ridden terrain of Arizona—a state with strict laws related to indigenous plants and natural formations—surveyors indicate the location of every giant saguaro cactus, every palo verde tree, and any rock outcroppings that are to be preserved as natural space.

Ultimately, your title company and the surveyors themselves do not want there to be any gaps between adjacent properties. There are a lot of reasons for this when you think about it. One is ownership. Who is responsible to care and maintain the gap area? A second is liability. Are both owners, one or neither, responsible for a mishap that may take place in between property lines?

Another is property value. It can be really expensive to buy a small piece of land that your project may need in order to be compliant with development requirements related to setbacks, ingress, and egress, etc. Remember, just because you may need additional land to complete your project does not mean that your neighbor has to sell it to you.

#### HAZARDOUS SUBSTANCE SITE ASSESSMENT ENGINEER

This is a professional you want to bring on very early in the due diligence process because if he or she finds there are hazardous substances on the property, you may want to rethink everything. Your lenders will strongly advise and may even insist upon it. You simply must know the status of the property in terms of hazardous substances. There have been too many cases where—and these are the worst kind—entire housing developments have been built in areas that were later found to be toxic. Love Canal in New York is one of them. Cases that are far less dramatic, but still incredibly expensive, are those where a hazard exists but can be remediated. You never want to find yourself responsible for the first scenario; it is actually quite difficult, given the law and requirements for development and redevelopment today. But in the event of the second case, which is more likely to occur, at least know what kind of remediation costs you are in for.

When selecting an environmental engineer, begin by finding one who is fully accredited in the field. Having a trustworthy relationship with your mortgage banking professional is also key. The mortgage banker will know which environmental engineers are responsive and familiar with the reporting requirements of a broad spectrum of lenders. The lender may have a list of preferred providers that may at times take selection out of the borrower's hands. It is also important that while your environmental engineer is thorough so as to identify actual existing recognized environmental conditions, he does not create unnecessary work by requiring more expensive Phase II reports.

During due diligence, you must contract what is called a Phase I hazardous substance site contamination study. Among the many things the inspector looks at, he or she will perform a visual assessment of the site and surrounding properties; interview the owner, neighbors, occupants; and take a look at the site's history. The goal is to determine if any hazardous materials were ever manufactured, stored, or dumped there. At this stage the inspector doesn't take any samples.

Ideally, you will receive a clean Phase I report and not need any additional testing or a Phase II study in which the inspector takes samples of the discovered hazardous materials. This process can be costly and time-consuming because sometimes just getting the "samples" requires excavation and core drillings.

Interestingly, certain entities in the chain of title may have remediation responsibility should hazardous materials be found. In addition, they have a disclosure responsibility should they know of these hazards during the due diligence period. Lenders obviously are looking for a clean Phase I report so that there is no drag on their ability to seize collateral and liquidate, should the need arise. This action usually requires stepping into the chain of title, and it's best if there are no obstacles due to a history of hazardous materials liability.

Recently, engineers to prepare Phase I and II reports have sought to limit the amount of their liability to property owners by having their engagement letter or contract specify that damages are limited to the amount of fees paid to the engineer. Obviously, limitations of this nature do not afford the property owner the benefit intended when a professional engineer was hired to conduct the Phase I or II investigation and report.

#### **ESCROW OFFICER/TITLE AGENT**

The more real estate deals you do, the more you will get to know your escrow officer/title agent. This person acts as a neutral party who is attempting to carry out the express written instructions of the buyer, the seller, the lender(s), and in some cases the real estate brokers. They review and verify all documents and pass the documents along with the funds between the appropriate parties in the transaction. They are there at closing.

Again, my approach to this chapter is from a legal perspective. Where I have seen issues relating to this area is in title insurance. It is the title agent who issues the title insurance policy. Title insurance is insurance covering the past because it protects only against losses arising from events that occurred *prior* to the date of the policy. Coverage ends on the day the policy is issued and extends backward in time for an indefinite period. This is in marked contrast to property or life insurance, which protect against losses resulting from events that occur *after* the policy is issued, for a specified period into the future. A Title policy protects property owners and lenders from monetary losses that could result from ownership of a property's title, which may include fraud, liens against the property, or errors missed during the title search. Title insurance does not prevent loss of marketability due to a title claim, and that is important to know if you are going to assume ownership of a property.

In other words, a title insurance policy does not obligate the title insurance company to make corrections to your property's title if a problem is discovered; rather it simply provides a basis to receive monetary compensation for your loss at a maximum level specified by the title policy limits.

I am frequently surprised by a real estate investor's willingness to accept a title company's offer to "insure over" a known risk because the title insurance does not cure the apparent defect in the title; which may come back to haunt the property owner in the future.

The policy covers only the amount of the loan, so the policy's cost is based on this amount. It is best to obtain both a lender and owner's policy. The coverage extended to the owner is usually referred to as the ALTA policy, which must be based in part on a survey.

The talent associated with escrow and title officers varies widely. For that reason it is important to know who we are dealing with and their approach to solving problems. An effective escrow agent anticipates the demand of the transaction for all parties and is proactive. I am very loyal to escrow and title officers who I know have the capacity to close complex transactions in a timely manner. Unfortunately, I had to kiss a few toads in order to find folks who are keepers!

#### MORTGAGE BROKER

Selecting your mortgage broker is one of the most important decisions you will make. You want to find a mortgage broker, who like the architect you choose, specializes in your area of investment. You may not know this, but the brokerage industry is a specialty business, and few brokers possess the expertise needed to service all areas of the lending arena. I want a broker who is well versed in not only the execution of the loan but also very in touch with the local trends. If your proposed project is not well suited to the market, your mortgage broker should tell you outright or will facilitate the market telling you. Either way, you'll know because the process will be arduous and most likely not well received by lenders.

Almost anything can trigger lending difficulties. Perhaps the proposed project isn't right for the location. Or maybe the location is right, but the timing isn't right for the project. Sometimes the lender will raise flags because the plan and proposed product didn't go through enough feasibility studies or a satisfactory amount of market research to ensure the project is on target. Any investor who comes to a mortgage broker without having done his or her homework and as a result made the proper adjustments to the plan and design will find the underwriting will stall, and a loan will be next to impossible to attain. That's a failure by the investor.

A failure on the mortgage broker's side can happen, too. A good mortgage broker should guide you to the most appropriate lending vehicle and steer you clear of the ones that are not in your best interest. Too often I have seen or heard of mismatches between a product and the type of loan terms, even when the product has qualified for that kind of loan. A mismatch can impact a lot of things, not the least of which is the pro forma of the property. It can also contribute to reduced profitability. And loan vehicles such as city, local, and federal

funding have stringent requirements so their cost-benefit is questionable, unless the fit is just right. Your mortgage broker should be very clear about every loan term so you can take full advantage of them and avoid the pitfalls. If there is something you don't understand, do whatever it takes to clarify it.

You also should ask your mortgage broker what they know about tax credit, HUD financing, and related agencies, and ask them to relate to you the advantages and disadvantages of these financing vehicles. Experience with them in addition to knowledge about them is a real advantage. The last thing you want is a mortgage broker who is learning on the job with your project. Look for a seasoned veteran.

In the absence of a good mortgage broker partner, some real estate attorneys—I am one of them—also specialize in obtaining the most favorable financing vehicles available. It is a service we provide, and I am sure we are not alone. Given that your attorney is looking out for your best interest, he or she will analyze the loan for more than just interest rates and amortization schedules. He or she will read the fine print and the finer points to discover any possible ways a loan, because of its terms, could come back to bite you years later.

#### INSURANCE AGENT

I won't go into big detail on this one except to make a few points. Have an insurance agent who specializes in real estate and development early on in the process to avoid easily avoidable pitfalls. The lender generally has the specific coverage required for your transaction. You should be able to rely on your insurance broker to easily interpret the requirements and deliver an insurance certificate covering the same within twenty-four hours.

Over the years, as lending has become more oriented to packaging loans for sale in the secondary market, lenders have dictated the types of insurance that must be obtained, as well as the limits that they believe to be appropriate. Your insurance agent should be able to provide you additional insight with respect to the suitability of the proposed forms of coverage applicability of the proposed limits.

There are probably entire agencies in your city or town that offer mostly real estate, construction, and development insurance. There are a number of things, based on your project, that will require insurance of one sort or another. Insurance is all about risk management and the question becomes how much risk you want to assume versus if you should pay a premium to have someone else assume it. If you know in advance the type of insurance you will need, you can

factor it into your project budget and determine if the project is feasible and will deliver a solid return with these added costs. If it won't, then you may want to reconsider the project entirely.

#### 1031 Exchange Intermediary

Every time a client presents me with an opportunity to participate in an IRC Section 1031 transaction, I insist that he or she had his or her accountants run the numbers to determine the effect of paying the taxes versus deferring the tax with an exchange. From my vantage point, the tax savings do not replace the need for a strong real estate transaction for the replacement property. I believe you make money buying real estate; which is best demonstrated when you sell real estate.

Many times, investors are working on a project that will be part of a 1031 Exchange. There's an entire chapter in this book about exchanges, but in a nutshell, a 1031 Exchange occurs when you sell one property and purchase another property under the tax code 1031 and minimize or avoid paying taxes on the gain. Anytime a 1031 Exchange is involved, you should have a qualified intermediary execute it. The reason is simple. If there is any misstep with the procedures of the exchange, you will not qualify and you will end up paying the taxes you were trying to avoid.

You want to know exactly how much the tax is and weigh the pros and cons of the exchange. A good test in my opinion, is asking yourself whether or not you would go forward with the transaction if an exchange was not involved. In other words, would you still consider this opportunity a good investment? Even if you answer yes to this question, I always make sure my client has discussed the exchange with me and his or her tax advisor so the entire plan can be viewed in light of the investor's bigger financial picture.

There are also nontax reasons for exchanges. Here are a few that you may not have considered:

- Exchange from fully depreciated property to a higher value property that can be depreciated.
- Exchange from non-income-producing raw land to improved property to create cash flow.
- Exchange to meet location requirements.
- Exchange from a larger property to several smaller properties, used to divide an estate among several heirs or for retirement reasons.

• Exchange from a tenants-in-common interest in one property to a fee interest in another property.

So what do you look for in a qualified intermediary? Exchangors must feel confident that exchange funds will be safe and available for the successful conclusion of their exchange. It is best to hire a qualified intermediary that, first, comes highly recommended by other real estate investors. You should also do your own due diligence to determine how the intermediary is investing funds it has on hand. Recently, a large intermediary was unable to fulfill its funding obligations because it had invested the bulk of its funds in auction rate securities, which became illiquid overnight! If you cannot understand the nature of the intermediary's underlying investments, then you should not let the intermediary hold your money!

Second, be sure to obtain a written guarantee for the exchange of funds. And, finally, verify that the qualified intermediary has fidelity bond coverage, preferably in the amount of \$100 million professional liability insurance and employee theft and dishonesty coverage.

#### GENERAL CONTRACTORS

Nearly all real estate projects involve some construction or renovation. And for that reason, having a general contractor run the show is a good idea. Unless you are a general contractor yourself, you should never attempt to manage your own construction, no matter how well you think you can do it. If you are an investor, remain an investor.

It should almost go without saying that you want to be very careful which contractor you choose. Your decision will greatly impact the quality of your project. You can get excellent referrals from your architect who may even recommend one particular contractor. And if you have selected the right insurance agency in your city or town, the one that specializes in construction and does the bond work for all the contractors in town, you will be able to get some solid referrals from them as well. Other than that, you can ask your attorney, mortgage brokers, lender, and look around town at the projects that are currently underway. That will give you a good idea of which companies are the most reputable.

No matter how tempting it is to go cheap and hire a small-time player for your "small job," it is never a good idea to hire any contractor who isn't licensed and insured. As an attorney, I will never allow my clients to assume the astronomical risks that they are assuming when working with a contractor or any trades person who is not licensed and insured.

I think it is always a good idea to determine whether or not the general contractor can obtain a performance and payment bond. If you learn that the general contractor is unable to obtain a performance and payment bond, you should find out exactly why that is the case. If the general contractor is involved in its own development activities, bonding companies will frequently shy away from the risk. However, if the general contractor is not involved in development, then bonding companies should be more inclined to underwrite the risk associated with the general contractor's affairs. If a performance and payment bond is obtained, the general contractor will pass the cost on to the developer, which may be significant.

Your general contractor is responsible for carrying out the design plans to the letter, and for managing the trade contractors (subcontractors) who will actually do the work. General contractors seldom actually perform any of the trades themselves; they are simply very experienced project managers who know the process of construction and know the people and the companies that will get the work done. Pick a good contractor and you elevate your chances of having good trades people working on your project. You should look for general contractors who pay their subcontractors and material men in a timely manner and have a systematized manner of obtaining all of the required lien releases. Too often, general contractors who are struggling look to use subcontractors and material men as a form of working capital financing, as a result of the general contractor's failure to pay them in a timely manner. Ask for a list of references who are subcontractors from various trades and material men from various product lines.

How do you know you have a good contractor? First of all, look at their previous projects. Walk through them. Is the quality up to your standards of excellence? You can tell by looking at finishes and details. If the details are shoddy, one can only assume what lies behind the walls hidden from view isn't much better. Second, and perhaps even more important, is ask the tradespeople. Does the contractor pay them on time, or is the company always running way behind on payment? This could be a sign of cash flow problems. Stay as far clear of that as you can. What you don't want is to have construction loan draws that are meant to be buying your building materials going to pay off an old debt on another project.

And speaking of money, building costs—like anything else—can start out in one solar system and end up in a completely differently galaxy if not closely managed right from the time of the initial estimate. To set a price, you'll need a

clearly defined budget, a clearly defined scope of work, and a clearly defined schedule.

From my vantage point, I believe that folks starting out in development should look to work with established general contractors who have obtained a performance or payment bond for the project. The additional costs associated with the performance and payment bond are substantially less than the potential downside.

#### Construction Risks That Can Cost You Money

As an attorney, I'm always concerned about risks, so here are a few that I have encountered, which you'll want to keep within your field of view. It will save you money.

- Poorly defined separation of functions between architect, engineer, and contractor.
- Scope creep that causes a small project to become a big one based on change orders.
- Project acceleration. This may be done as a way to provide an incentive for your contractor to complete your project prior to the original date for purposes of interest savings, favorable material pricing, or changes and deadlines for laws or regulations.
- Poor working relationships between parties that cause a lack of collaboration and inefficiencies.

Keeping your contractors happy is pretty easy. Mostly what they want is to be paid on time. They, in turn, have subcontractors to pay and paying them on time keeps their tradespeople happy. Pay on time and you have a happy worksite. Contractors also tend to take great pride in the work that they do and feel a great sense of accomplishment bringing a building out of the ground. And, finally, they value their relationships with owners, designers, and subcontractors. Work as a team, keeping all these things in good standing, and you'll have a general contractor who will become a valued asset to your real estate investment business.

You can learn more about contractors in Chapter 4, in which Ross McCallister talks about profits from the ground up.

#### A FEW FINAL WORDS

Any real estate project is all about minimizing financial risk, time risk, design risk, and quality risk. It's about choosing the right people to help you achieve this and working collaboratively all along the way. If you are the type of person who seems to foster adversarial relationships, this will be difficult. That's not to say that there won't be times when being tough will be required. There most definitely will be.

You'll find as you go from simple projects to the more complex that your team will have to function at a higher level with greater cooperation and problem-solving abilities. In all instances, and with every project—big or small—that you do, have a good attorney looking out for your interests. Find the best one you can, and let him or her do the job you deserve.



**Charles W. Lotzar** is founder of the Lotzar Law Firm, P.C., a diversified practice with representation of clients in commercial and real estate transactions, low-income housing, tax credit financings, administrative proceedings, and various forms of tax-exempt and taxable bond financings. A former senior partner in the national law firm, Kutak Rock LLP, Lotzar is involved in all phases of real estate development, including debt

and equity financing. He has extensive experience in dealing with public contracts and issues related to public officials, and he has been involved in bond financings that have an aggregate value in excess of \$5 billion.

Wayne PALMER 3

### The Way to Exotic Wealth

Wayne Palmer is an artist and a creative genius. However, his creativity is not seen in a painting or heard in the harmony of a song. Wayne's creative genius comes from seeing what cannot be seen: putting a deal together out of the invisible and creating a financial masterpiece.

Wayne is really an alchemist, taking different disciplines such law, taxes, marketing, and design and transforming them into exceptional real estate investments. In other words, it is not the building or the raw land that is the investment. It is the ability to create value out of the elements and forces that surround real estate that gives Wayne his advantage.

Wayne's mastery of creative financing can't be fully described; it must be experienced. As you study Wayne's three chapters in this book, you'll begin to see what I mean by that. You'll begin to understand the difference between Wayne and the rest of the world. Wayne can see a way to make a deal work in less time than it takes most people to pick up a pen and sign their name. And his often simple solutions to financing problems will leave you asking, "Why didn't I think of that?" He has a rare gift that maybe he was born with, and that his lifetime of experience as a real estate developer, certified real estate note appraiser, certified cash flow master broker, and licensed continuing education provider has certainly honed. Wayne is one of kind, and he presents to anyone reading this book an opportunity to see the world of finance in a way that you've never seen it before.

Wayne is a man I trust. If a person is going to be creative, it is imperative that he or she holds him or herself to the highest of legal, ethical, and moral standards, which is Wayne's true strong suit. While he is always pleasant, enthusiastic, and speaks with a smile, his graciousness does not interfere with his straightforward candor. He will tell you what he thinks, even if it means saying that he thinks the deal stinks or that the person representing it is either incompetent or of shady character.

The beauty and power of real estate investing is found in the scope of creativity each property affords the investor. Whenever I am at a dead end, brain dead, and in need of a shot of creativity, Wayne is the person I call.

-Robert Kiyosaki

I sat staring at the envelope with the anticipation of a youngster on Christmas morning. Seeing the title company logo, I had a pretty good idea of what was inside. After months of patient teamwork, the escrow had finally closed. It had required our best collective skills to complete the transaction. I felt a vibration that I knew was part steel on paper and part the tingle of adrenaline as the letter opener glided through the cotton bond. I carefully reached in and removed a single document and unfolded it. It was a proceeds check made payable to my company for \$1,175,206.16.

As I paused to savor the victory, my mind wandered back over my thirty years in real estate. How had we come so far? I remembered days in the distant past when lunch money was hard to come by. What was so different about then compared to now? Why was it so relatively easy today to make a million dollars on a single transaction while it had sometimes seemed so difficult to make a living years ago? As I breathed in the magnitude of the moment, one word came to mind, and it wasn't the economy or boom times or anything about having more money. It was simple: formulas.

The word "formula" is rarely used in the real estate industry. We hear about formulas in math and chemistry, but not in real estate. What could a cluster of numerals and digits, strung together with mathematical operatives, possibly have to do with making money? I smiled at the thought, realizing how few people in real estate understand the power of one good formula. I noticed a wave of gratitude flood over me. I felt so lucky to know the formula that had proven to be worth a million dollars.

## What could a cluster of numerals and digits, strung together with mathematical operatives, possibly have to do with making money?

A Harvard friend once explained to me that certain truths are too big and too powerful to express, except in the language of mathematics. Even Einstein and his fellow physicist couldn't explain the nature of our universe with mere words, only with equations. Formulas allow us to identify, condense, and use chunks of information that would otherwise be too big to manage.

As I held a \$1 million check in my hand, I thought about all that had led up to receiving it. If I were to write a formula to express how that had happened, what would it be? I put the check down on my desk where I could glance at it, and just for fun, I picked up a pad and pen to see if I could create a formula that captured the key elements. Since I didn't major in math, I didn't intend to come up with anything of cosmic significance. I just wanted to know if there was a way to boil it down to one simple and concise expression. After a few failed attempts, scratch-outs, and rearrangements, I looked at what I had scrawled on the paper with a strange sense of satisfaction.

$$W = (XO(T+E))/K$$

Yes! That was it! My entire career summarized in one inch or less. All of the study, all of the acquired skills, all of the systems I had learned to operate within the "big system" we call real estate were included. I knew I was on to something. I could see that if I could put the essence of my formula in writing, others could save years of struggle by applying the same principles to build their own wealth. That is what I set out to do!

So what exactly does the formula mean?

## [W] WEALTH equals [X] EXCHANGE multiplied by [O] OPPORTUNITY multiplied by the sum of [T] TALENT plus [E] EQUITY divided by [K] SPEED/TIME.

Let's look at what each of these variables mean.

#### W "WEALTH"

What is it? The word clearly has different meanings for different people. Tabloids provide ample examples of the fabulously rich and famous who often appear to live miserable lives in spite of their money. On the other end of the

spectrum, I have seen those who barely survive economically but who seem blissfully happy. True wealth, it would seem, is not only about cash in the bank, although most definitions of wealth do include a certain amount of money. I know my own definition of wealth has evolved over time to include freedom, good health, peace of mind, happy relationships, education, recreation, and the ability to serve others. However, for purposes of this chapter and this book, my formula—W = (XO(T+E))/K—focuses primarily on monetary wealth.

I define monetary wealth as assets that generate enough cash flow to sustain my chosen lifestyle indefinitely, with minimal time and effort required on my part to manage them. In Rich Dad terms, it is getting out of the rat race. Wealth is an end result, just like the million-dollar check was the end result of one transaction. Becoming wealthy is an overarching goal of the game of business.

I have concluded that one of the great gifts of living in a free society is that everyone has the right to choose what works best for them and how much wealth is enough.

#### X "EXCHANGE"

Whenever an economic transaction occurs, there is an eXchange of value that takes place. In ancient barter- or commodity-based economies, a cow may have been traded for several bushels of wheat. Milk was traded for eggs. Chickens were traded for hogs, etc. In each of these transactions, it is easy to see the symmetry of the exchange. In currency-based economies, we trade money for goods and services. Regardless, if we look past the symbols of value, such as the animals or the coins, we can see that something else is actually being exchanged. What is the "something else"?

It has been said that energy is everything and everything is energy. With modern scientific tools, such as electron microscopes, we have learned that things are not what they appear to be. What appears to be solid is actually a mass of atoms that each has electrons swirling around the nucleus at astonishing speeds. Each atom that makes up any substance on earth is pure energy. There is relatively as much space between the nucleus and the electrons of the average atom as there is between the earth and the sun. What we see as solid isn't solid at all. We only perceive it as such.

Our perceptions about money are much the same. We have come to think of it as real wealth, but is it real, or is it only the symbol of the energy that constitutes real wealth? I would suggest that the real wealth, or value, that is exchanged in any economic transaction—the "something else"—is not the money

but the energy that the exchange of the money causes to move from one place to another. If I use my money to buy oil, it is not the oil that I want but the energy contained in the oil that has value to me. If I exchange my money for food, the value isn't in the food itself but in its ability to provide me with physical energy and perhaps some pleasure in the eating.

The X in our formula represents the eXchange of energy that takes place in a transaction. There are elements of both quantity and quality to each of these exchanges. The element of quantity is easy to see. I pay \$2 for a loaf of bread, \$3 for a gallon of milk, \$4 for a gallon of gas, or \$6 for a pound of fish. The aspect of quality is a bit trickier.

Left to its own devices, nature always returns to balance. In the deserts of the Western United States, we have lots of rabbits. From time to time, the population of rabbits may increase to the point that they overrun their habitat. In response, nature produces only enough food in the habitat for so many rabbits, and so the weakest starve and die. Or, the coyotes in surrounding areas discover that rabbits are plentiful and come to dine on the bounteous bunnies. As human beings, we have the opportunity to rise above the random and seemingly violent balancing that's found in nature, by committing ourselves to balancing the energy of our transactions right up front. This is where the quality of the exchange comes into play. If I make sure that I give full value, or in other words, a full measure of energy, in each transaction to which I am a party, I harness the power of nature in providing perpetual abundance. Nature is inherently abundant when balance is maintained.

So, for purposes of our formula, a fair exchange of energy is simply to consciously give something equal to or greater in value than what one receives. It is a living commitment to the principle of win/win. It is taking pride in the quality of one's contribution. If I give at least as much as I want to receive, nature will balance the scales by seeing that I get full measure in return. If I give extra, I create a vacuum and nature rushes to fill a vacuum, so I set myself up to receive a greater portion. Once this principle of energy eXhange is understood and followed, there can no longer be any lack of any kind. Natural law will see to that.

#### O "OPPORTUNITY"

Oh, say, can you see? "America is [still] the land of opportunity." In my opinion, this statement is actually truer today than it has ever been. If anyone doubts its validity, I invite them to observe the accomplishments of people immigrating

to the United States. They typically come to America with little money, lacking in language skills, and having no background about how Americans do things. Yet, many immigrants build successful businesses, buy nice homes, and end up sending their children to the best schools available, all within a fifteen-to twenty-year period. They seize opportunities and acquire wealth that forever changes their economic standing.

"America is [still] the land of opportunity." In my opinion, this statement is actually truer today than it has ever been. . . . However, I don't believe America is the *only* land of opportunity.

However, I don't believe America is the *only* land of opportunity. Through my travels, studies, and friends, I see tremendous entrepreneurial possibilities in every capitalist country in the world. It is a matter of clear vision and of training ourselves to see things as they are, not as they once were, or as we hope they might be.

I would ask this of anyone doubting the quality of today's opportunities: Are you willing to work as hard, study as long, and sacrifice as much as the immigrants that come to this country do? I think it is an important question because those newcomers are today's competitors, just as the ancestors of most Americans were the newcomers competing for opportunities when they passed through Boston Harbor or Ellis Island. I have no patience for those who stand around whining about things, instead of harvesting the opportunities that are everywhere to be found. Some may cite economic downturns as evidence that the good days are gone. To the contrary, times of economic turbulence may arguably provide greater opportunities to build wealth even faster.

I trust in Buckminster Fuller's concept of "ephemeralization," which paraphrased is to progressively do more with less, faster. The technological revolution we are part of gives us incredible competitive capability and leaves us without excuse. Yes, many things are different now than they were generations ago and may be even more difficult in some ways. However, given all of the advantages we have that our ancestors lacked, I believe we still have the edge. I know I wouldn't want to trade places with them.

Think about the leverage inherent in just a few of our modern conveniences: **Air travel.** More than once, I have left Europe in the morning and arrived home in the Rocky Mountains by nightfall, traveling in the comfort of kings. It took my ancestors months of sacrifice and peril to make the same journey by ship.

**Cell phones.** I am able to talk to anyone from almost anywhere, at minimal expense. I remember the days when I had to get back to my office before I could return calls, act on a thought, or solve a critical problem. Now I can make use of drive time, down time, and spare time as it occurs, with the greatest convenience.

**Word-processing software.** Decades ago, what constituted a workforce of several secretaries in an office of several hundred square feet is now the size of a book and sits comfortably on my lap. My PC gives me word processing capacity with instant correction, printing, graphics, and even video and sound, if desired. It even surpasses the capacity of entire publishing companies of another era.

**Electronic document transfer.** When I first started in real estate (1976) there were no fax machines. I put fifty thousand miles a year on my car, just chasing down signatures on documents and delivering them to mortgage companies, title companies, clients, etc. Now I can send a fully executed copy to everyone simultaneously, without ever leaving my desk and without using a single sheet of paper or a thimbleful of gasoline.

The Internet. It is difficult to begin to estimate the value of so much information at one's fingertips. The physical equivalent of the electronic information available on the Internet today would obviously fill the world's libraries and require a staff of several thousand to retrieve when needed. Even then, it would be impossible to match the speeds at which such information is delivered to my computer screen. It is as though all of the knowledge in the world is just a click away. How could our forbearers compete with that?

Consider how only these few tools multiply a person's time, especially when you consider the time, effort, and knowledge it would take to physically reproduce the results one can achieve by using these spectacular tools. We truly live in a time of marvelous opportunities.

As I see it, the biggest challenge in real estate today is to sort through the hundreds of opportunities that are constantly available to determine which ones are the best and which ones truly warrant the allocation of precious time, talent, and capital. My only frustration with "opportunity" is that I cannot possibly invest in all of the good deals I see.

Since opportunity is all around us and the challenge is to sort through the many to find the fabulous few, I believe the most important aspect of the "O" is to become skilled at analyzing opportunity. While this book is full of powerful ideas on how to do just that, here are my basic guidelines in the form of ten questions. (Yes, we literally put every deal through the "Ten Questions" routine!)

#### Wayne's Opportunity Filter—Ten Questions

- 1. Is the project in harmony with our major goals and purposes?
- 2. Are the people involved of good character, and will we likely enjoy working with them?
- 3. Does the project make sense as explained?
- 4. Does it promise returns equal to, or better than, our target rates?
- 5. Do we have, or can we hire, the skill required to successfully complete the project?
- 6. Do we have, or can we get, the capital needed?
- 7. Do we have the time to successfully oversee the project?
- 8. Does it provide at least three acceptable exit strategies?
- 9. Can we live with the worst case scenario, and is it within our risk profile?
- 10. Is it a win/win for everyone concerned?

We call this our Opportunity Filter. If we are satisfied with the answers to these ten questions, we will go to the next step and do in-depth underwriting, or "due diligence," as it is called in our industry.

Let's go back to the million-dollar check mentioned at the beginning of this chapter and walk through the project that generated it. As background, the project was a sixty-acre residential development that was only partway through the entitlement process and was in foreclosure. The owners had twenty-four hours to cure the default or they would lose the property, their down payment of nearly \$200,000 cash, and more than \$3 million in equity.

- 1. Was the project in harmony with our major goals and purposes? *Yes. We are real estate lenders and developers, and it fit well within our portfolio.*
- 2. Were the people involved of good character, and would we likely enjoy working with them? Although we had just met them, their references were positive, and we were willing to give it a go, knowing we could remain lenders only if we chose to do so.
- 3. Did the project make sense as explained? Yes, the proposed lots were in high demand, and the views from the property were exceptional.
- 4. Did it promise returns equal to, or better than, our target rates? Yes. The owners were willing to pay our standard hard-money rates.
- 5. Did we have, or could we hire, the skill to do the project? We saw the owners to be a bit weak in their ability to complete the project, but they had plenty of equity to insure their performance. We were content we had the skills on our team, even if it turned out that they didn't.

6. Did we have the capital required? Yes. We had the money on deposit to make the loan and knew we could borrow to complete the improvements, if necessary.

- 7. Did we have the time to successfully oversee the project? Yes. The project was close to home and could be spread across our existing staff, without overloading anyone.
- 8. Did it provide at least three acceptable exit strategies? Yes: (a) get paid off as agreed; (b) complete the project in partnership with the existing owners; or (c) foreclose on the property and sell it or complete the development ourselves.
- 9. Could we live with the worst case scenario, and was it within our risk profile? The answer turned out to be "No," because we discovered the property did not yet have a deeded right of way for access. Although a contract was in place with the neighbor to provide access, it contained no deadline for doing so. This was a deal breaker for us. It threw us outside of our risk profile because we couldn't get title insurance without deeded access to the property.
- 10. Is it a win/win for everyone concerned? *No. Because of the problem with the access, it was not a win for us.*

So, how did we solve the problems identified in numbers nine and ten (above)? We renegotiated the terms of our proposed loan agreement with the owners. We knew that we had legal grounds for getting the access from the neighbor. If it took a year longer under the worst case scenario to acquire the access by litigation, we simply needed a way to be compensated for our added exposure. Our solution was this: In addition to our loan fees, and as an offset for our additional risk, the owners agreed to grant us a 35 percent ownership interest in the property.

It took us ten months to acquire the access, at which time we sold the property for a \$3.35 million gain. The check in the envelope was our 35 percent share of the net profit.

Sometimes opportunities must be massaged a bit to discover the real gems lurking beneath the surface.

#### (T+E) "THE SUM OF TALENT AND EQUITY"

This is the mathematics of synergy. One plus one is greater than two. Talent is wasted without equity, and equity tends to dissipate without talent. However, properly combined, T+E equals pure power. While it may be true that *it sometimes takes money to make money*, my experience tells me that of the two, talent or equity, talent is somewhat more important in building and maintaining wealth. For example, who wouldn't want to have the talent of Warren Buffett managing one's equities? Of course, Mr. Buffett is not for hire. I understand it is

often difficult to acquire Berkshire Hathaway stock because Buffett's talent has proven so exceptional that the current owners rarely sell their shares. I see that as an undeniable testament to talent. The stock market at large would throw billions of dollars at Mr. Buffett to have him get the results his talent has achieved for his investors.

There is an old adage that states, "When money meets experience, the experience gets the money, and the money gets the experience." I have found that money (or equity) will flock to anyone who demonstrates an ability to protect it and cause it to grow. So, let's consider the value of talent.

#### T "TALENT"

The New Oxford American Dictionary defines talent as aptitude, gift, knack, technique, ability, expertise, capacity, and faculty; strength, forte, genius, skill, and artistry.

It is easy to see that Mr. Buffett has all of these elements of talent on his team. I refer to the Buffett team because in today's business environment, things move too fast and are too technical for any individual to successfully compete against a talented team. I must admit it took me a while to realize this glaring truth. As a self-employed "S," within Rich Dad's CASHFLOW Quadrant\*, I took pride in doing everything myself. I remember the day it finally dawned on me that others could actually do some things better than I could. An employee, to whom I had reluctantly delegated a task, not only completed it ahead of schedule, but did it better than I would have done and in a way I would not have considered. I felt a huge weight lift off of my shoulders as I realized that it wasn't all up to me anymore.

Since that glorious day of independence, I have devoted much of my time to building project teams that consist of the best players I can find. Team building became the key for my move from the "S" (self employed) to the "B" (business owner) quadrant (see Robert Kiyosaki's book, *CASHFLOW Quadrant*). The results have been astounding. With an in-house staff of less than ten people and outsourced "partners" of perhaps another dozen, I am now able to manage fifteen companies, nearly six hundred investor accounts, and as many as twenty projects at a time. It sometimes takes my breath away to see how productive our team has become. There are weeks when we close dozens of real estate transactions of one kind or another. I am so proud of my people for the way they produce and for the pride they take in the quality of their work.

Here is a snapshot of the team we assembled for the "million dollar" closing:

- 1. The previous owners, who became our partners.
- 2. My business partner, Reed, is our systems guy. I believe every team must have Reed's equivalent to truly excel. He takes care of all of the details required to run our businesses, such as communication systems, information systems, and personnel systems. The genius of his systems organizes our staff to handle every detail of every project and to respond to otherwise impossible deadlines.
- 3. My support staff, including our receptionist, Lindsey, my administrative assistant, Johanne, Renee who runs our document department, Lincoln, who operates our real estate company, Julie, Dan and Victor in accounting and Lila, our file clerk.
- 4. Our private investor clients, who, in part, provide the capital we use to fund our loans and acquisitions.
- 5. Civil engineers to design the proposed subdivision, roads, and utility systems.
- 6. Lawyers to advise, to draft documents, and to litigate if necessary to secure the needed right of way.
- 7. Accountants to keep accurate records, establish budgets, and give tax guidance.
- 8. Title officers to work through issues of boundary lines, easements, legal descriptions, and in resolving the right-of-way issue.
- 9. City officials, who worked with us to approve our proposed development and who helped formalize the needed right of way.

Each potential investment requires unique talent. I encourage you to learn what is needed for a given project and build a team made up of those who have spent their lives honing exceptional, fundamental skills that qualify them to be part of your team. I don't know who plays on Mr. Buffett's team, but I would wager with confidence that they are people of outrageous talent. After proving the talent of your team, and with a few wins to your record, you, too, should find it relatively easy to attract all of the equity you need to become wealthy.

## E "EQUITY"

Definition: value, worth; ownership, rights, and proprietorship (*New Oxford American Dictionary*)

Having said that equity is perishable without talent, let me now say that equity is everything when financing real estate—once one has the talent to activate

the equity. Equity leads to net worth on your balance sheet. Equity is the symbol of entrepreneurial wealth. Equity is capital, and understanding the role of equity is a key to raising capital.

I also view equity as paper wealth. Currency is paper. Stock shares are paper. In real estate, the difference between the value of the property and the debt on the property is paper equity. Mortgages are paper assets for those who own the notes and have the rights to receive the payments made by borrowers.

There are two segments of the real estate business where I have learned to use equity in unique ways to achieve outstanding results.

The first is using equity as a tool in the "equity marketing" arena covered in Chapter 22 and the second is real estate paper, or private mortgages. In each of these realms, equity is applied in specific formulas to accelerate the accumulation of personal wealth.

Let's look at the second part of equity—the private paper portion. Private mortgage paper is created by converting the seller's equity into financing for the buyer. A private note comes into existence when a seller "carries back," or in other words, loans equity to a buyer in the form of seller financing or when an owner pledges equity as collateral for money loaned against the property. Since all seller equity is capital, under our definition, seller equity provides one of the most convenient and effective sources of financing for the purchase of the seller's property. Think about it: all seller equity is part of a huge pool of potential financing for the building of your portfolio. Once you know how to use seller financing, it is like having a pre-approved credit line for millions of dollars just waiting to be tapped.

When I purchase real estate, I have trained myself to look to the seller's equity first and foremost for financing. In the overwhelming majority of the properties we have bought over the years, seller financing played some role. Even in the best of markets, when bank financing is plentiful, I prefer to use private financing, for many reasons.

#### THE BENEFITS OF PRIVATE FINANCING—FOR THE BUYER

- 1. Negotiable. Whereas banks and mortgage companies usually dictate the terms of their loans, a private note can include any clause the buyer and seller might agree to, such as lower interest rates, alternative collateral, irregular payment schedules to match income fluctuations, and payments tied to the performance of the property or project, to name a few.
- 2. Always available. Lending goes in cycles, and supplies of mortgage money sometimes dry up. Private financing is always available because there is constant equity in certain properties in the marketplace.

3. Not credit driven. Private financing may be available, even if a credit score is low, income is difficult to verify, or debt ratios are high.

- 4. No aggregate limit. Once the average borrower has a few loans outstanding, institutional lenders may restrict further borrowing. There is no set limit to what a real estate investor can borrow privately.
- 5. Flexible loan-to-value ratios. Banks and mortgage companies have set limits on loan-to-value ratios (LTVs), but it is possible to borrow 100 percent of the purchase price of the property from the owner with private financing.
- 6. A ship for rough seas. In tough times, institutions have historically been rigid in their default and foreclosure procedures. When making payments to a private party who doesn't want the property back, it is possible to re-negotiate terms, extend deadlines, and in general, work together to get through the storm. Equity is preserved for both parties, and in the process, creates another win/win.

These advantages of private financing for the buyer are clear, but I am often asked why sellers would carry back. What's in it for the seller?

#### BENEFITS OF PRIVATE FINANCING—FOR THE SELLER

- 1. Providing financing for a buyer in a slow market might make the property sell quicker.
- 2. By making it easier for the buyer to qualify for financing, sellers often get a higher price for the property.
- 3. A seller carry-back sale is usually considered an installment sale by the IRS, and any gain on the sale is deferred until the principal portion of the loan is received. Properly structured, an installment sale can push the tax consequences of the sale many years into the future (See Internal Revenue Code Section 453i).
- 4. The seller earns income from the interest portion of the payment. The rates of interest paid by buyers on private mortgages are usually higher than the rates paid by banks on certificates of deposit. This means that a seller can earn more money on a carry-back loan than he or she could by selling the property for cash and depositing the money in a CD at the bank. This is especially a boon to sellers who are of retirement age. It is as though they convert their home equity into an annuity of sorts.
- 5.A private note, properly structured, is legal tender. The seller can borrow against the note or use it for a down payment on his next property or even sell it for cash if desired. Selling a note for cash may result in the seller receiving less than the full face amount of the note.

# Real Life Story: How Private Financing Can Work for You

As an example, I purchased a condo from a private party who owned the unit free and clear. They agreed to accept a \$20,000 down payment and to carry a note of \$78,000 at 7.5 percent for twenty years. The monthly principal and interest payment was to be \$628.36. I asked for a clause in the note that provided for all payments made in the first year to be allocated to principal, such that the interest rate for the first year of the note was effectively 0 percent. The seller would still receive the same monthly income, while I could prepay as much of the balance as I desired, within twelve months, without interest. However, 7.5 percent interest would begin accruing against the unpaid balance on the first anniversary of the loan. That one simple clause, written into the private note, shortened the amortization of the note from 240 months to 205.68 months, a savings of \$21,565.76. You might note that the savings exceeded my down payment. In other words, the zero interest clause was, in essence, an agreement by the seller to rebate my down payment if I paid on the note to maturity.

I trust that now you can see how equity in exchanges and equity in paper, combined with talent, can turbocharge your investment results. I believe this is one of the most important benefits of understanding and using wealth formulas. Unless you were born into money or win the lottery, learning how to harness various forms of equity that currently belongs to someone else, will likely be your fastest road to riches.

Now, before we get to the last part of the formula, let's consider what we have learned so far:

**W**ealth is our goal—to be wealthy is to get out of the rat race

 ${\bf X}$  stands for the balanced exchange of value and for the context of the real estate exchange marketplace

**O** is for opportunity that is all around us, all of the time, just waiting to be multiplied by the synergy of

Talent plus

 $\mathbf{E} quity$ 

Looking once again at the million-dollar deal, let's take an inventory of what we had when the borrowers walked into our office with their problem. The property owners were about to lose a chunk of Wealth in foreclosure. We

were prepared to provide an eXchange of value using our cash and Equity Marketing formulas. We were presented with an Opportunity to help someone else solve a problem and to profit by doing so. We had the Talent, and they had the Equity to provide safety for our capital. It would seem the stars were all aligned, right? Wrong! There is one more critical element to the formula that I am convinced makes all the difference in today's business environment. I call it the "K" factor.

# K "SPEED/TIME"

In mathematics, a factor is defined as a number or algebraic expression by which another is exactly divisible (*New Oxford American Dictionary*). You may notice that in my wealth formula, the product of everything else is divided by K. K is the last operation that defines the ultimate sum of the wealth. So what could possibly be so important as to warrant this key spot? The K is critical to the equation because to me it represents time multiplied and compressed, as with the metric system K, which is the symbol for kilo, or one thousand. How can I do one thousand times more, a thousand times faster? In other words, SPEED! How much ground can be covered in the least amount of time?

We live in a world where transactional time frames are being condensed and collapsed by the effects of technology. What once took months to accomplish now takes seconds or no measurable time at all. When Benjamin Franklin lived in Paris as the U.S. ambassador to France, he communicated with his family and government through letters. Those letters took up to six months to arrive in the United States by boat from Paris. Today telephone, e-mail, text messaging, and facsimile technologies make such communications instant. We can sometimes do almost everything in almost no time at all. To compete and succeed today, we must prepare to accomplish ever more in ever shorter time frames in every way possible.

Even though all of the stars seemed to be aligned in our million dollar deal, there was one glaring exception. If we couldn't salvage the owner's Wealth by funding the transaction within twenty-four hours, the Opportunity for eXchange of value would expire, and all of the owner's Equity would be lost, regardless of how much Talent we had as a team. The key was the need for speed. Without speed, all else was of no value. Without the K factor, everything that preceded it in the formula was meaningless. Anything divided by zero is zero. What was the key to our speed?

#### THE KEYS TO SPEED

- 1. Private capital—the money system. Because we control private capital, there was no need to make a loan application to a bank, order a lengthy appraisal, wait for a meeting of the loan committee, or wade through the rivers of red tape surrounding institutional transactions. In short, we were working in a niche market where their bureaucratic structures knock the banks out of the box. They simply could not compete with us on the basis of speed, and our client was indeed in need of speed.
- 2. Technology—the mechanical system. Under Reed's direction, our office is wired with high-speed Internet, and we maintain accounts that connect us to all kinds of data sources. These allow us to rapidly download title information, zoning maps, tax rolls, market information, property histories, satellite photos, and demographic data pertinent to our decision-making processes. We can access much of this information instantly or communicate very quickly with others who may be in possession of electronic versions of the data that can be instantly forwarded to us. We can build a loan file in a matter of hours instead of weeks.
- 3. Talent—the training system. Our staff has a broad scope of talents and disciplines necessary to gather and process information, create documents, communicate with vested parties, and support all others involved in the process. We work as a team. We function as a whole, slicing and dicing the workload and delivering the intended results in dramatically condensed time frames.
- 4. Relationships—the people system. We consciously invest in people. We do all we can on a day-to-day basis to treat others as we would like to be treated. We make every effort to accommodate others when called upon. We have an absolute rule in our businesses that requires telling the truth and keeping our word to everyone at all times. By making this investment in others, we find that they are there for us when we have a need for speed and they readily respond to our requests. We see these people as extensions of our team's talent and resources. Our network of connected people is one of our greatest assets. We also have an unbreakable rule: No matter what else is right with a transaction, if the people piece is wrong, we walk away. As Robert Kiyosaki so aptly teaches, "You can't do a good deal with a bad partner." The guidelines we have set and hold to in our companies protect the integrity of our teams. Our people abide by such high standards that we rarely need to fire anyone. If the bad guys slip under the radar to find a way onto our team, they soon leave because they are made so uncomfortable by the culture that everyone else upholds. We have zero tolerance for lying, cheating, stealing, gossiping,

petty politics, and sexual harassment. We intend for our business relationships to last for a lifetime and create an environment that is mutually respectful, safe, clean, fun, and productive.

TIP Time is the investor's friend in an appreciating market. As we say, "Appreciation will cover a multitude of investor sins." However in a down market, time is the enemy, and the need for speed, for precision, and for bulletproof decision making becomes even more critical. Speed is often the difference between success and failure, especially in a contracting real estate market.

Many modern tools allow us to cover more ground in less time. I encourage you to use cell phones, computers, e-mail, text messaging, a paperless office, video conferencing, and anything else that gets more out of the time allotted. To illustrate how valuable this can be, one of my favorite tech tools is a digital voice recorder. I keep it in my pocket most of the time. When I have a creative idea or think of something I need to do, I make a quick note of it on the micro recorder. Because I can talk faster than I write, this high tech tool consolidates what would be a scattered pile of sticky notes into one location. I use the recorded notes to compile my daily to-do list. This habit keeps important ideas and tasks from slipping through the cracks. It also reduces my stress levels considerably because my mind is free of all of those details. In addition, I keep an audio journal of important thoughts, events, and new things I learn. It is amazing how valuable some of that information is at a later date, especially when imbued with the emotion of the moment, as captured in my voice. It accelerates the learning process and the implementation of new ideas. Perhaps the most important benefit of all is that it saves so much of my time, which is irreplaceable.

So, there you have it! W = (XO(T+E))/K. Wealth is XOTEK. To make it easy to remember, say it phonetically. It sounds like "Wealth is exotic." Now you have your first formula for achieving exotic personal wealth.

On a bright spring morning in May, a few days after receiving the million dollar check, I walked down the hall to my office. It was my birthday. I noticed a document taped to the door at eye level. It was a copy of a deposit slip with a printout of my discretionary business account balance. It had been posted there by my accounting staff as a birthday surprise. It showed available funds of \$1,217,674.44. All of the bills were paid. There were no strings attached to that money.

It struck me that I had more than a million dollars in cash with which I could do whatever I wanted. I sat down at my desk and again let the full impact of the moment settle in on me. My thoughts were strangely drawn once more to those times in the past when I struggled to learn the secrets of abundance. Of course, I felt joy, peace, gratitude, and a sense of well being, but most of all, I felt vindicated for every effort I had made through years of hard work, tireless study, and the gathering of experiences that collectively prepared me to close million-dollar transactions. A sense of excitement welled up inside of me. I knew it was only the beginning because, now, I had the formula for replicating the same success over and over again.

I glanced at the equation I had scratched on the pad of paper a few days earlier. I felt so utterly blessed. I thought of thousands of other people who are out there in the world, going through the same process I had been through; struggling to find the right combination, the right recipe, the right formula for their own success. I picked up the piece of paper and with a smile, folded it and carefully tucked it in my pocket. I knew it would come in handy soon, when I would have a chance to share it with someone else who was diligently searching for the way to XOTEK Wealth.

#### WAYS TO LEARN MORE

www.waynelpalmer.com www.ncel031.com A soon-to-be-published book on real estate formulas, by Wayne Palmer



**Wayne Palmer** is widely regarded as a master of the creative structuring of real estate acquisition and financing, using notes and other forms of real estate paper, together with 1031 Equity Marketing formulas. As the owner and manager of National Note of Utah, LC, and several other companies, Wayne is a Certified Real Estate Note Appraiser, Certified Cash Flow Master Broker, a Licensed Continuing Education Provider, and holds

the Equity Marketing Specialist (EMS) designation with the National Council of Exchangors. He has been involved in real estate development since 1978 in Utah, Idaho, Arizona, Hawai'i, and Minnesota.

Ross MCCALLISTER 4

# **Profits from the Ground Up**

Ross is Ken McElroy's partner in their business MC Properties. Kim and I are often financial partners with Ken and Ross in a number of their projects and have done very well financially, even in tough economic times.

There are three primary reasons why our investments with Ross do so well. The first reason is that he is a builder. He understands the ins and outs of the construction industry. Second, he is a property manager. This is important because the key to long-term investing in real estate is professional property management. And third, Ross is exceptional at finance by managing the ratios between debt, equity, and expenses. When it comes to real estate investing, he is the complete package. On top of that, he is a great guy. He is fair and honest.

In 2002, when the Tucson apartment market was hot, Ross's background allowed us not only to do well buying existing apartment houses but also building new apartment houses. One of our first investments together was the purchase of an existing apartment complex his company was managing. This gave us an advantage because we knew the numbers were honest—which is important since most pro forma numbers provided by realtors are lies. Second, the property had an additional ten acres of vacant land. Once we bought the existing apartment house, our next step was to begin construction on an additional one hundred units on the vacant land. Then with the increased rents a few years later, Ross refinanced the property, and Kim and I got all of our initial investment money back. This

means each month we receive a check from the positive cash flow, and Kim and I have zero invested in the project. If you do the math, this means Kim and I have an infinite return on our money. In layman's terms, an infinite return is truly money for nothing . . . every month.

This is why Kim and I love being partners with Ross McCallister and Ken McElroy.

-Robert Kiyosaki

Perhaps you've already read and maybe even re-read *Rich Dad Poor Dad* by Robert Kiyosaki, as well as my partner Ken McElroy's book, *The Advanced Guide to Real Estate Investing*, and now you are ready to take the plunge and invest in real estate on your own. That's probably why you bought this book written by real estate professionals, each of whom have been earning their livings in real estate for decades.

There are pages in this book that are full of tremendous opportunities and innovative ways to make money in real estate. But one avenue of investment you may not have thought of and may want to consider is to develop your own project from the ground up.

The profits you have heard about from real estate development are mind boggling, and if you are like most people, the numbers leave you frothing at the mouth for a piece of the development pie. Yes, there is tremendous profit to be made from real estate development, but as with any high reward venture there is also the possibility of tremendous financial losses if you let your emotions override good judgment, or if you don't know what you are doing.

In this chapter I will outline some of the steps you need to take to evaluate a development opportunity, steps I've gleaned from my expertise in developing apartment communities during the past three decades and from some twenty-plus projects of about four thousand units. And because my experience is primarily in apartment development, that is what we will talk about. However, these fundamentals apply to any commercial development, such as office or retail, and to any size apartment community, be it four or four hundred units.

For me, development from the ground up is the most exciting way to invest in real estate. There are few professional accomplishments more rewarding than to see a project go from conception to reality. And it's even better when that project produces positive financial results. Yet, with that said, nothing can be more frustrating than working for years (yes, years!) to start your project and battling through environmental and governmental regulations, market con-

ditions, financial institutions, and your own continuous questioning about whether all this frustration and risk is worth it. That side of the business is a reality, too, even for those of us who have many projects already under our belts.

I know you can see yourself as the owner of that "perfect" corner lot at Main and Better Main, graced with a structure and a monument sign bearing the name you have been dreaming about for years. Maybe it's (insert your dream name here!) in large letters on the monument sign in the front. You can see all the happy families living there, and you can hear the ka-ching of the cash register as the rents roll in every month. But before you build that sign or take that cash to the bank, let's talk about some of the decisions you must make first before you consider embarking upon this adventure.

TIP The main lesson I have learned in thirty years of apartment development is that each project is unique and different. Each will bring its own set of opportunities and challenges.

Before you call me when you are in the middle of your next development and say, "But Ross, you didn't tell me I would need an environmental impact study on the duck-billed humpback pygmy field mouse!" remember, I did tell you that something always comes up to make your project harder than you thought it would be.

# A CLEAR VISION

From the beginning, for any project to be truly successful, you need to have a clear vision of what you want to build and how developing this property meets your own objectives. That means you also need to actually have objectives—or better said, you need a solid understanding what you want this project to achieve. One of the reasons MC Companies—the company Ken and I own—has been successful in development is that we have an infrastructure in place within our firm to develop, construct, manage, and profitably operate multifamily communities. We are careful to select communities large enough to support an onsite staff, earn economies of scale, and that fit within our investment model. We are careful to keep our egos in check and build for the market rather than for our own self esteem.

When we take on a new development, we draw upon each and every one of those disciplines—development, construction, and management—from inception to ensure that we make good decisions in the present because we know they will impact the future. This inclusive team approach is crucial to the successful development and operation of our multifamily communities. If you do not have expertise in all these areas, then it's in your best interest to create a team whose members do have the expertise in each of these fields before you venture into multifamily investments, whether you are building a duplex or four hundred units.

#### DEVELOP FOR THE LONG TERM

Without exception we build communities with the full intent of operating them once they are done. If the market is strong and the right buyer knocks on our door after the development is complete, we have an alternate option to make money on the investment, but we don't enter a project with this end in mind. It takes many months, or years, from the time we create the vision of our finished community to the time when we collect even a dollar in rent from the first tenant. To predict what the market will be like at the finish line is not always possible. But if you plan to own and operate the project after it is built and use those numbers in your pro forma, you begin with a more solid platform—a better business premise—from which to launch your development, lease it up, and operate the community profitably.

Let's look at the other scenario—from the point of view of building and selling rather than building and operating. What if the market changes from the time that you planned your development to the time it is built and ready for you to operate? If you have not planned on operating it from the beginning, the likelihood of you recognizing the changes, knowing how they affect your project, and then making the necessary adjustments are slim. In the end, you may find yourself holding an obsolete project or one that would require some serious adjustments to fit the new market conditions.

My examples are not entirely hypothetical. In the spring of 2006 the apartment market was hot, and any project completed could be sold for a big profit. Many developers began projects with the idea that they could cash in upon completion with an immediate sale. So, thousands of units were developed and built over the next two years. In 2008, banks had changed their qualification and ratios for loans, and their credit criteria changed dramatically, too. Investor money was not readily available, either. Economic conditions had deteriorated, resulting in higher unemployment and a tight economy. The market for new apartments was, at best, weak. Investors were demanding lower purchase prices to compensate for the slower economy.

Consequently, many developers found themselves sitting on their shiny new properties in a down economy, with cautious investors, reluctant banks, and a weak market for their product. All the assumptions they had made two years prior were based on factors that no longer applied. Because they didn't develop their projects with the idea that they were going to operate them, they created a scenario dependent on a sale and ripe for financial disaster!

Ken and I have avoided this situation because we plan from the start to operate the communities once they are completed, and we make sure all our actions are consistent with our investment objectives. Consequently, we have been able to adjust to market changes and ride out the difficult times, all the while building long-term value.

I don't believe that it is possible to hit a real estate cycle perfectly. If you do, it's luck. Building value from real estate development over the long term takes skill and expertise. It also takes an operator's eye to recognize market shifts and a mind-set that is open to change.

#### YOUR MARKET NICHE FOCUS

Just as you simply must have your objectives for a development in place, you must decide which market niche your apartment project, or other project, will fill. Here are the basics I consider when looking for a market niche:

- What are the demographics of the area you are considering?
- What is the salary level of the area?
- Is there a college population looking for more off-campus housing, and is that the type of community I want to run?
- Where are the major employment centers?
- Are new businesses and employment being generated in the area?
- What other communities are in the area that a prospective tenant will consider, and are they the same class as the community you are developing, that is, luxury, blue-collar, or subsidized housing?
- What can I build, and how much rent can I charge?
- Will I enjoy owning and managing the community?

In 1999, we took over the development of an eighty-unit townhome community in a town with lots of retirees. Twenty-four units had been built, and only two had sold in more than one year. When we inspected the project, it was obvious why the sales weren't happening. Each unit had two bedrooms with a

detached garage. When homeowners came home, they would park in the garage and would have to walk sometimes hundreds of feet through the property to enter their front doors. A review of other competing townhomes for sale in the area revealed they all had attached garages. Homeowners park, get out of their cars, and take a few steps right into their homes. Is it any surprise why an elderly buyer would prefer the competition?

When we took the project over, we bought the two sold units back and converted the entire community to an apartment project, offering it for rent, not to retirees, but to the people who worked in the town. We completed construction of the eighty units, leased the property to full occupancy within six months, and operated the project at a profit until we sold it four years later. That's understanding the niche and developing for it. The original developer of the townhomes clearly did not understand the market niche, which meant he did not understand the buyer.

The most beautiful project imaginable will not rent if it's built in the wrong place. A luxury apartment community may be your dream, but if you build it in a blue collar area, you won't be able to lease the community or be able to charge enough rent to make the economics work. Matching the needs of the community with the project you develop is crucial to your success. Research and know your demographics before you proceed. Only research will give you the perspective that you need before you take another step forward.

## WHERE TO BUILD YOUR COMMUNITY

You've most likely heard it before in this book and likely everywhere else: location, location, location. As you are standing on that dusty lot, filled with years of accumulated trash, a couple of homeless camps, and overgrown weeds, envision where the main entrance to your community will be located. Pretend you are driving in and driving out. Look around you. What do you see? If the view is of an industrial complex across the street, a junkyard, or poorly maintained buildings, don't just brush it off. Signs like that generally mean the area isn't going to entice many people to choose your community no matter how beautiful you make it. On the other hand, sometimes negative factors like these can be minimized.

We developed an apartment project on a site where our due diligence revealed that a processing plant was located just half a mile away. The plant took used grease from restaurants and processed it to be reused. When the plant was operating, it stunk to high heaven. But the site was an excellent infill location in a

good school district. The clincher was when we discovered that the processing plant was in the midst of implementing rigid pollution-control measures. We were able to pull off a really nice, affordable apartment community in an underserved area with confidence. Research paid off.

While a panoramic view of the mountains or ocean may not be possible, or even relevant to your community plans, don't forget to envision what residents will see and feel coming home. Is it welcoming? Does it feel safe? Would you want to call that home after a long day at work?

# Before Beginning a Multifamily Development Project, Ask Yourself These Questions

#### Lifestyle and Convenience

- Will your community have good exposure to drive-by traffic? Heavy drive-by traffic is a plus when you are trying to attract potential tenants, but possibly a negative for residents concerned about traffic noise. On the other hand, the cutest, most affordable community in town could suffer high vacancy rates if it is located on a street no one can find, even with a blitz of advertising.
- How far from the major thoroughfares will your community be, and how easy is the access to them? Is that important for the type of community you are planning to build?
- How easy will it be for residents to get to work, school, shopping, the movies, etc.?
- Where are the schools in relation to your community? What is the reputation and rating of those schools? What are the transportation options to and from those schools?
- What are the employment opportunities in the area? What mass transit is available to help your residents get to work?
- Is the major downtown area easily accessible?

#### **Social Amenities**

- Are parks, movie complexes, theaters, arcades, and sports facilities an acceptable distance from your proposed community?
- What is the "flavor" of the part of town you are considering?
- How does your apartment community plan fit in with the area?

#### **Neighborhood Amenities**

- Is shopping in close proximity?
- Is a major grocery store nearby? It matters for those 10 p.m. milk runs.

#### DEVELOPMENT OF YOUR SITE

By this point, you understand that you must choose a site based on your demographic research. Now consider your site from the development perspective. How easy will bringing the project, literally, out of the ground actually be? This is perhaps the most critical analysis you will need to do, and it is the one that will have the biggest effect on your development costs. Is the site fairly flat, with a minimum of site prep work required? Or does the site have some geographical features that are interesting but challenging?

Flat sites are wonderful, and they typically will allow for the highest density. That is, they allow you to construct the most units per acre. Drainage becomes your biggest concern with flat sites because water will not flow off them without effort. On the other hand, a lovely, hilly piece of land can make for an interesting project. But on the downside, density will be a challenge, and the geography itself can run up the site development and infrastructure costs very quickly. Foundational structures like retaining walls can take a huge chunk of your development budget in the blink of an eye. The point is, each site provides its own set of challenges and opportunities. You need to understand how they affect the number of units you can build and at what costs.

When considering the location of your community, consult with your local governing bodies regarding zoning and other development requirements as soon as you can. Your local government development department can help you determine the required process for gaining permission to develop your project. Be wary, though. I've found cities and counties are notorious for seeing new development as a significant revenue source, and they look for opportunities to solve their problems and budget overruns at your expense. For example, some will make approval of your project contingent upon the city or the town getting concessions from you. You need to understand the law and the regulations, so you know what a government jurisdiction can and cannot legitimately require. Do not take their word as gospel without checking. And most of all, be prepared to do battle on every issue.

Can you tell that I speak from experience? During the approval process for one project we developed, the city initially required us to build a traffic median in the middle of a six lane street—the major highway through town—with the excuse that the median was required to provide safe access to the proposed apartment community. Medians are not cheap! We were going to incur several hundred thousand dollars in off-site expenses that threatened to jeopardize the entire deal. However, after many sleepless nights, a great deal of contem-

plation, and consultation with our development team, we were able to determine that, although we were required to augment the street improvements to provide safe access, we could do it by slightly redesigning the entrance to the project and re-striping the street, at a cost of only \$3,000.

Just as important as knowing how to work with the city or town is knowing how to work with the utility companies. On your to-do list should be checking with the utility companies that will serve your community for availability of their services, hook-up fees, development fees, and monthly service rates. I've seen too many novices get surprised by utility access and hook-up issues. Another often overlooked detail is checking on the possible future infrastructure requirements of your site. For example, if your site is on a heavily traveled two-lane street, and the city decides to widen it to four or six lanes, you will be assessed for your portion of the cost, and you will lose part of your site for the right-of-way. Be prepared for these issues by knowing they can happen up front, then plan your development accordingly.

Oh, and let's not forget the remote possibility, which in some parts of the country isn't that remote, that your site could have archeological or environmental significance. Find out what rules are governing those discoveries in advance of even buying the land. Remember, finding out that your site is the home of those endangered duck-billed humpback pygmy field mice, or the next Machu Picchu, could either kill your development entirely or put it on hold for an indefinite period of time while experts complete expensive studies and develop mitigation plans.

Another tip that every developer must know is the value of checking for any riparian or wetland conditions on the property, as well as drainage, flooding potential, and soil conditions. You don't want your beautiful new community to be in a lake when the summer rains come. And you don't want to find your buildings slowly—or not so slowly—sinking into the ground because of poor soil conditions. When evaluating a site, you must consider all these factors. I know there are quite a number of them, and I can't stress enough that each site has its own nuances. As a developer you must be prepared to spend the money to do a proper evaluation. It's pretty easy to see the cost implications if you don't.

# YOUR DEVELOPMENT TEAM

In our company, Ken and I have worked out clear guidelines regarding who will handle which areas of development and management, based on our respective professional backgrounds. At the same time, we constantly consult with each other and make joint decisions.

You do not have the expertise to handle all the development, management, and construction phases for the community you want to build. You need to start by putting together a development team with the strongest expertise in each area you can find.

We're always certain to clarify up front and in writing who will be the team leader and who will make the final decisions. That holds people accountable and gives them ownership. It's fine to use people you know, but this is not the time to give your sister-in-law's cousin his first break in the development business!

#### YOUR ARCHITECTURAL TEAM

The next person on your team will be your architect. Ideally, this will be someone you have worked with in the past and have traveled a lot of rocky roads together. This person will have the experience and relationships with the governing jurisdiction to guide you through all the government requirements. He or she will also coordinate all the other design professions that you need, and will provide the site plan, design, and building elevations, unit plans, project amenities, and construction drawings with specifications.

Other members of your development team that your architect will coordinate include:

- Mechanical engineer who will design the plumbing and HVAC systems.
- Structural engineer who will design the foundations, the framing requirements, and the roofing system.
- Electrical engineer who will design both the underground electrical systems and the building electrical requirements.
- Civil engineer who will design the grading requirements for your site, including drainage, parking lot, and zoning compliances.

## YOUR CONTRACTOR

The contractor will be the guy or gal who is going to take all these drawings, plans, and specifications and construct your community. Think of him/her as

translating the two-dimensional plans into three-dimensional buildings, from overseeing the grading of the site all the way through handing over the keys of the finished units. You will want a general contractor licensed in the state in which you are building and who hires only licensed subcontractors in each trade qualified to do the work. Reputation and past performance of the general contractor will be your main guideline for this professional. Once chosen, you will want to have a signed contract between you as the developer/owner and the general contractor that will delineate the terms of the relationships including compensation.

#### **Common Construction Contracts**

- Lump Sum or Fixed Price Contract—In this type of contract, the contractor agrees to provide specified services for a specific price and receives this sum upon completion of the project or according to a negotiated payment schedule. If the actual costs of labor and materials are higher than the contractor's estimate, his profit will be reduced. If the actual costs are lower, the contractor will get more profit. Either way, the cost to the developer/owner is the same.
- Cost Plus a Fixed Fee Contract—In this contract, you as the owner/developer will pay the contractor the actual costs of construction plus a fee to the general contractor. If the actual costs are higher than the estimate, the owner must pay the additional amount. If the actual costs are lower, then the owner gets the savings.
- Guaranteed Maximum Price Contract—This contract states the owner/developer will pay for the costs like a Cost Plus contract, but the contractor will guarantee that the costs will not exceed a maximum amount. In the event that actual costs are lower than the estimates, the owner keeps the savings. As costs rise, the owner must pay for the additional costs up to the guaranteed maximum. Thereafter the contractor pays.

## THE CONSTRUCTION TEAM

For as important as the general contractor is to the success of any project, understand that the success or failure of your construction relies heavily on the expertise of the entire construction team. I cannot stress enough the importance of hiring a qualified, financially stable contractor who employs a bright project manager, assigns experienced superintendents, and hires excellent tradespeople.

Carefully scrutinize each person who will be involved with the construction of your project; not only is that your prerogative, it's your job. In addition to your general contractor being licensed in the state of your project, he or she must also be fully insured and be bondable. Another tip, and I know, everyone needs to get their start somewhere, but give careful consideration before you agree to allow your general contractor to break in a new superintendent or project manager on your job. His limited experience in the field may cost you money and may even jeopardize the quality of your finished product.

So just who constitutes a construction team? Your team should include a strong project manager. It is this person's responsibility, among other things, to decide which subcontractors will be awarded the contract for the project and to set the construction budget. The project manager studies the plans and specifications submitted by the architectural team and based on his or her experience will often suggest adjustments or changes in the plans. A few choice suggestions made by a perceptive and confident project manager can save you thousands of dollars in the construction budget without affecting the quality or the appearance of the finished product.

Each project has at least one on-site superintendent, based on the size and scope of the project. The superintendent is responsible for the day-to-day operations of all the subcontracting trades who will be working on the project at any given time. Superintendents set the schedule for the trades to ensure the proper flow of work. There is a sequential order to construction; for example, you don't want the painters arriving *before* the drywallers have finished putting up the walls. And you certainly want to make sure all the necessary site work—such as grading, compacting, etc.—is done before the concrete folks come to pour the building pads. This right-on-time kind of scheduling takes a person who has been around the block and knows how long things take to complete. It takes a person who knows what the demand is for the various trades and knows the appropriate lead times. It also takes someone who can forcefully, yet professionally, get you the best treatment from the subs.

Between the subcontractors, superintendents, and the project manager, this construction team is responsible for continued communication with the architect and engineers and for attending to construction methods and details that don't always show up on the drawings, yet become obvious as construction is in progress. They should also be in continual communication with the testing technicians, building inspectors, financial institution inspectors, and, of course, you the owner/developer! Remember, this is your baby, and you cannot deny the fact that you are ultimately responsible for the design and construction pros.

The project manager also has another very vital role, one you will come to appreciate. He or she is the person responsible for keeping a close eye on the construction budget. That involves closely monitoring if or when a particular trade is out of sync with the budget, and making adjustments before the close of the project. This is the person who looks out for your financial interests and communicates with you to discuss any overages. In construction, things often take longer and cost more than originally planned, so having a good project manager with good communication skills is a real plus.

Where does the general contractor make his money? When you get your first glimpse of a construction budget, you'll notice a line item built in for a specified percentage of the overall construction budget for the contractor's overhead and profit. Remember, construction costs are negotiated between you and the contractor, so you need to understand all the components of the construction budget, including direct costs for labor and materials, subcontractors, and general conditions, as well as profit and overhead.

Finally, you are part of the construction team, too. It is up to you to use every means available to make sure that the contractor builds the project correctly and pays his bills.

This includes hiring third party quality-control inspectors; requiring proof of payment for the materials and labor, such as lien waivers; and possibly requiring a payment and performance bond.

## YOUR TITLE COMPANY

Title companies have been mentioned several times in this book, and here they are again. Just as they play a role in acquiring existing property, they play a role in new development, too. Here it is their job to hold all monies involved in the transaction of the land transfer in escrow. They also provide a title report and title insurance. The title company can help you by periodically checking to make sure that the contractor is paying his bills and that no liens have been filed against the project by a subcontractor. You don't want to have your buildings almost completed only to find out that there is a lien on the property from an unpaid sub. It happens!

# YOUR PROPERTY MANAGEMENT COMPANY

Contrary to what you might think, you'll need a property management company, even before your project breaks ground. It is the property management company

that will prepare the market analysis and determine the rents your community can reasonably charge. From there they help you prepare a realistic operating budget. The way management companies make their money is usually based on a percentage of anticipated gross annual rents. Having an experienced property management company has been a true key to our success. The market knowledge and expertise it provides is something we would never dream of doing without.

#### YOUR FINANCING PARTNER

Unless you are related to Daddy Warbucks or recently won the lottery (if that describes you, let's talk!), you will need to obtain financing for your project. You may qualify for various forms of financing from governmentally controlled financing, to commercial banks, to private money. All are viable and all come with certain requirements.

It is possible to qualify for governmental or commercial bank loans that offer development and construction financing. These lenders historically will lend from 65 percent to 85 percent of the total cost of the project. The credit crunch of 2008 has changed those lending percentages, and developers are required to have more of their own cash in their deal, but regardless of the amount, those capital sources are options. However, governmental or commercial bank lenders will have a first mortgage priority, meaning that in the event of a default, they get paid first. Their interest rates are based on the current market.

Another finance option is securing money from private lenders, meaning individuals wanting to invest in a real estate project as opposed to stocks or bonds. If you have a successful track record and a convincing business plan/sales package for your proposed community, they will lend you the money with the condition that they receive an interest payment as well as a percentage of the profits from the operations of the completed project and any sales proceeds. Although private lenders are typically more expensive than traditional lenders, they are more flexible and may lend you a higher percentage of the project costs.

Given the scope of your project and your financial contacts, your funding may possibly come from a combination of these sources, depending on how you structure the financing. Most of the projects Ken and I work on are structured to obtain a commercial bank loan for approximately 67 percent of the total amount needed for the project, with the remaining 33 percent contributed as the equity, which may come from investors, our own funds, or both.

#### YOUR BUSINESS PLAN

Obtaining financing isn't as easy as strolling into a bank with a good idea. It takes much more than that. In reality, to obtain financing, you will need a business plan. Business plans come in many shapes and sizes, and you can find numerous templates for them all over the Internet. But let me cut to the chase and tell you exactly what banks want to see. This eliminates all the unnecessary fluff that they don't read anyway. Here's what you need to include in your business plan:

- Executive Summary, which explains the purpose of the project and gives a financial summary. You actually can write this first or last, but it's always the first few pages of your plan.
- Property Overview, which includes a description of the site, unit mix, floor plans, site plan, elevations, and pictures of the site.
- Market Overview, which presents neighborhood features, city economics, and the local apartment market.
- Financial Pro Forma, which includes development costs, construction costs, and projected operations income and expenses.
- Developer résumé which highlights your credentials.
- Development team résumés, which highlight the credentials of your architect, engineers, and property managers.

Those are the components lenders care about and are the sections they read. No amount of fluff or page volume will make up for a poor job assembling the details in these sections of the plan. Complete analysis and a realistic business case surrounding that analysis have a better chance of receiving funding. A sketchy plan based on incomplete research and analysis with blue sky projections won't. Not only is this document obviously important in your getting the financing for your project, the exercise of doing it helps articulate and establish your goals and objectives. It is the exercise that helps you determine if your project can ultimately be profitable, and let's face it, you should want to know that as much as the lender does.

# WILL YOU QUALIFY FOR A LOAN?

Ken and I have spent our entire careers building our credit and financial standing, as well as building our network of contacts within banking and investing

circles. These bankers and investors know our reputation and qualifications and are willing to entertain a development proposal that we present to them. Our track record and financial strength give banks and investors confidence that we can complete and operate a financially viable project. When searching for financing for your project, whatever your sources, you can count on them scrutinizing your background particularly in these areas:

- What is your financial strength? If you are building the community under the umbrella of a company, what is the financial strength of the entire company?
- What is your development experience? Have you successfully built numerous projects before, or is this your first time at bat? If this is your first development, what attributes and strengths do you have that will put to rest concerns about your experience?
- Have you had one or more previous projects fall through in some way?
- What are the backgrounds, experiences, and strengths of your development team? Are they all solid and strong, or are there any weak links that could potentially cause hesitation from the source of your loan?
- What is the source of the equity you will be bringing to the table for this project? How much of your own money are you willing to invest in the project?

The stronger your answers to each of these questions, the better the terms and rate of loan you will be able to qualify for. A lender will ask these questions regardless of the type of loan you are seeking—a construction loan or a permanent loan. And that leads us to our next subject.

# SHORT-TERM LOAN VS. LONG-TERM LOAN

A construction loan is a short-term loan with a term length from six to thirty-six months, depending on the size of your project and construction budget. Construction loans usually have variable interest rates and are interest-only loans. The lending institution holds your project as collateral during the course of the loan. In the event of default, you will lose your property. Construction loans are also typically personally guaranteed by the developer, meaning the bank has recourse to your personal assets in the event of default.

Unlike with other loans, with a short-term construction loan the lender will not hand over to you the full amount of the loan all at once. Rather, you'll receive it in monthly payments based on the percent of completion of your project. This process is called a *draw*, and each month your construction team will sub-

mit an application to the lending institution. The lending institution will send out an inspector to verify the work is completed as stated in a workmanlike fashion and that all local government inspections are complete and approved. Only with the inspector's approval will the lender issue that month's draw.

After construction is completed, then you, the developer, will need to obtain a permanent loan. The permanent loan is long-term financing that will require a monthly payment for principal and interest. The proceeds of the permanent loan are used to pay off the short-term construction loan, and possibly repay a portion of your equity. Sometimes, a lender will provide a construction loan that will convert to a permanent loan upon construction completion. This has the advantage of reducing your financing risk. There's always the outside chance that you may have trouble getting long-term financing once the project is done. With a loan of this type, that financing is already in place.

Financing terms can be very complicated. Our company never takes on a loan without thoroughly reviewing the loan documents ourselves, as well as having the documents reviewed by an attorney who specializes in real estate financing. Be sure you understand what you are obligating yourself to.

#### A FEW FINAL WORDS

You, the developer, will put yourself on the line for the money to fulfill your dream, but you won't see your profit until the project is completed and operational. While the rewards of a well-thought-out and well-constructed project are fantastic in the end, it is a long journey, and there is a lot of risk along the way. The processes I used for building my first home in 1976 for \$29,000, and the communities we have built for more than \$30 million are basically the same: lots of time, research, due diligence, expenses, and sleepless nights.

By the time we identify a site, analyze the market, hire the professionals, obtain financing, and start construction, we have invested huge amounts of time and money. Every day during the development process a new challenge presents itself. It is a major commitment and financial risk to take on an apartment development, with the prospect of financial reward in the distant future. The development process is complicated and frustrating but also exciting and fun. You cannot anticipate everything, but you can succeed if you approach your project methodically, get the best advice and help, don't cut corners, and never give up! The personal and financial rewards are unsurpassed.

Hang on for a challenging adventure. Watch out for the duck-billed humpback pygmy field mice and all the other bumps in this ride. You are either going to enjoy developing and building a new community as much as I do, or you will find that it isn't your cup of tea. Either way, I wish you much success!



Ross McCallister is a thirty-year industry expert in real estate/development and finance. He is a co-partner of MC Companies and oversees investment analysis, development, construction, financing, business development, and client relations. He is a licensed real estate broker and a licensed general contractor. Ross has developed and constructed more than four thousand apartment units in Arizona and managed condo-

minium conversions in Oregon, Las Vegas, and Arizona valued in excess of \$300 million. Prior to founding MC Companies with Ken McElroy, Ross was president of The McCallister Company, a real estate syndication firm and property management company. Ross believes in "giving back" and has served the real estate industry on various boards throughout his career, including the Office of the Governor's Arizona Housing Finance Authority Board.

Craig COPPOLA, CCIM, CRE, SIOR

# Master Your Universe: Get the Lay of the Land

Ommercial real estate is very different from residential real estate. Craig Coppola is recognized as one of the best commercial real estate brokers in the United States. That is why he is my partner in commercial real estate investments, and we have done extremely well financially.

When Kim and I began our transition from residential to commercial real estate, the first thing we had to do was let go of a residential real estate investor's mindset. We had to see real estate investing through a different set of eyes. If not for Craig's experience, Kim and I might have lost a lot of money paying for our commercial real estate education. Craig is great because he is a tremendous teacher and takes the time to explain what we fail to see.

As an example, Craig's education of Kim and me began with our interest in a beautiful office building in a great location. It was a cute structure, built in the 1980s. The first thing Craig said was that there was not enough parking. He did not even look at the building. Since the 1980s, zoning laws had been passed requiring more parking spaces. If we wanted to improve the building, we would have to tear it down completely and rebuild from the ground up to comply with the new zoning law. The second lesson from Craig on the same building was that "Cute buildings attract cute businesses." He went on to say, "Rent to well-run businesses, not cute people running cute businesses. You'll have fewer headaches and earn more money."

Craig is the most well-organized person I know. He has his days planned to the minute. He is constantly studying and investing in his personal development—his business—yet time with his family takes the highest priority. Craig is a great family man and natural teacher, and he is priceless as a real estate partner.

-Robert Kiyosaki

People who know me know that when I commit to doing something I generally jump in with both feet. And that is probably an understatement. It's not that I'm foolhardy about it; people would say I'm methodical and possibly relentless. I don't make rash decisions, and I don't give up. That's the way I approach my business goals, my personal goals, and my family goals. People would also say I'm consistent.

One of my passions in life has been baseball. I was an all-state high school and all-conference college player, and I was even drafted and played professionally with the Minnesota Twins organization. But after baseball, I knew I needed something that I could throw myself into 100 percent, something that I would love just as much and that would help me achieve my life goals.

Like so many people, my story of how I entered the real estate profession is a classic friend-of-a-friend story. I won't bore you with the details, but suffice it to say I did my share of dues paying. I didn't mind. My mentality then was no different than it is now and no different than it was playing baseball: Everything I do makes me stronger, smarter, and faster and gives me the only thing I ever ask for in life—an unfair advantage.

Yes, I want an unfair advantage and I do what it takes to get it—ethically. Getting the unfair advantage ethically usually means no shortcuts, lots of homework, discipline, and sacrifice. At least that is how it has been for me. When it pays off, those long days and longer nights of poring over real estate offering Memorandums, market comparables, and property financial data become distant memories that are replaced with cash, which flows into my mailbox on a monthly basis. It's a beautiful thing.

My career in real estate has afforded me spare time to do other things that I love; that was part of my plan when I got into this business. I wanted to be able to spend more time with my family, participate in my kids' lives, and pursue other passions in life such as running, Tai Kwon Do, and of course, baseball.

Today my passion for baseball takes the form of coaching a youth club baseball team—the Arcadia Rat Pack—and I approached that in much the same way I've approached everything else I've set out to do: with a startling amount of

research, analysis, planning, and detail all in preparation for intense action. I'm not coaching a pro sports team, but regardless, I had batting lineups (based on who from the opposing team was pitching), training schedules, practice schedules, scouting reports, game strategies, substitution plans, even a plan for who was going to coach first base. Some of the parents, I'm sure, thought I was going a little overboard.

But to me "going overboard" was simply preparing the team to face every challenge in practice so that when those same situations came up in a game, they weren't new. I wanted to give those kids the unfair advantage, ethically. In essence, my role was to put those kids in a position to win.

That included mastering our universe and knowing the lay of the land. What teams were we going to be up against? What were their strengths and their weaknesses? How could we exploit those weaknesses and overcome their strengths? What do we do in a first-and-third situation? What's our bunt defense? How do we handle a "run down"? We studied, strategized, and practiced all this and more. We made it all the way to the state finals and were state runner-ups—that was victory to us. Sixteen wins and three losses. The team played great and came away with better and more confident kids. I want the same for you when it comes to commercial real estate investing. I want you to win! I want you to be the master of your universe before you even think about investing in property.

In real estate, mastering your universe takes the form of knowing intimately your chosen area of city or town, fully understanding and enjoying your preferred type of real estate investment (also known as "asset class"), and being tuned in to the real estate cycle.

In real estate, mastering your universe takes the form of knowing intimately your chosen area of city or town, fully understanding and enjoying your preferred type of real estate investment (also known as "asset class"), and being tuned in to the real estate cycle. Once you've achieved all this, you are in a great position to begin considering properties. Here's your first pitch:

## LET'S TAKE A RIDE

Even if you have lived in the same city or town your whole life and feel you know every road and every building, humor me, and still hop in your car and take a ride. This won't be a ride to simply look at buildings; it's a ride to help you

look at your town or city with what I like to call "real estate eyes." Actually looking at the buildings is a minor thing at this point. This drive will help you to understand the lay of the land—the environment the buildings are sitting in—from many different perspectives. The drive is about location, location, location.

Start your drive with the goal of trying to understand the overall city from a real estate investment perspective. Be observant. What do you think is impacting real estate values in one neighborhood or another? Even if you think you know the area in which you want to invest, it's still a good idea to understand what's going on in other areas of your city or town. Those things will play a part in the value of the area you like best.

By now it is probably no surprise to you that I live by my schedule. My days, weeks, months, and years are open to change, but they are highly planned. Whether you are a heavy scheduler or not, if you really look at your life, you'll likely find that we are all creatures of habit. We drive the same way to work and the same way home, day in and day out. Not only do we miss the opportunities on that drive, but we never see the changes that are taking place in the other 90 percent of our community. So the first thing I recommend in order to get the lay of the land and master your universe is to drive a different way to work. If you normally take the highway, then take the residential streets. If you always stop at the same Starbucks for coffee, then go to a different coffee shop. Take in a variety of scenery and people.

Recommendation No. 1: Master your universe by driving a different way at different times to work, and take in the world from a real estate perspective. You'll be surprised by what you see.

Once you think you know an area, travel there at different times of the day. How about evenings, weekends, and at night? Really take the time to see how people live in this area, how it is trafficked. You may be surprised. There are neighborhoods that not only have changed over time, but there are neighborhoods that change with the time of day. I've seen parts of town that are "happening" spots during the week and during lunch, but they are absolute ghost towns during the dinner hour and at night. If you're looking for a great building for a daytime business, this area of town could be the right place. But if you're looking for a building for an evening business, look elsewhere. Your goal here is to look at an area and "get it." That means you get what it's about, and you know what is a fit. Once you "get an area," you will begin to be able to see the future. This is a gut response that may be helpful to write down. You'll have an

opportunity later to test how right you are when you talk to the experts who will eventually be on your team—appraisers, inspectors, attorneys, brokers, and builders.

# LOOK FOR "THE PATH OF GROWTH"

When it comes to understanding the lay of the land, I look for what real estate pros call "the path of growth" in the market. Even in cities that as a whole are not growing, there usually are areas that are. How do you recognize the path of growth when it comes to commercial real estate? Look for the areas where home builders are buying land, where new homes are being constructed, and where elementary schools are being planned and built. City governments are a great resource for this information because they tell you where they are planning to build new facilities and where infrastructure is going in. You can also get good insight from the economic development officials in your city offices. It's always interesting to see which projects they are the most excited about and what they see developing down the road.

Recommendation No. 2: Get to know your city officials and staff. Find out the projects that are underway that they are the most excited about. The more you talk with them, the more you'll come to know where the path of growth really is.

City officials often can be very excited about urban revitalization projects that are underway and often help fund projects that jump-start the process. How exciting it is to think about being part of the solution to violence, crime, and urban blight! But here's my caution: These kinds of projects take time, lots of time. Not only is there the obvious planning, zoning, designing, and entitlement process that must happen; sometimes votes are involved. Then there is the intangible consumer acceptance variable that can take years. In my hometown of Phoenix, there were more than \$800 million of revitalization projects built before I considered this area for investment, and the elapsed time to resolve them took more than twelve years. So stay cautious for a very long time because even neighborhoods marked for revitalization may remain in decline for years.

I should point out that some real estate investors make it their entire business to seek out declining neighborhoods. People who specialize in urban revitalization are just one example. That's not my area of interest or expertise, so for my specialty—commercial office space—I stay clear when I see a lot of graffiti or closed businesses. That seems obvious, but you'll be surprised how a quaint historic home that may have been recently rezoned commercial in a troubled neighborhood can still be compelling to emotional investors. These buyers can easily talk themselves into a bad decision by thinking that purchasing this building will be good for the neighborhood, or by telling themselves they will live with the location because the building is so perfect. None of these arguments is good enough. Remember, it's location first, no matter how difficult the dwelling is to pass up.

# It's Tough to Grow Your Way out of a Downhill Slide

The reason I'm such a stickler on this point is that it's really tough to grow your way out of a downhill slide. There's a difference between a declining area and an area that is going to be revitalized. When you get the feel that a neighborhood is going downhill, stay away. If it's on the upswing and that historic building is right in the center of it, don't let your preconceived beliefs about the neighborhood hold you back. There may be an opportunity. Understand they call it *real estate* for a reason. You're looking at the real estate first. That's the key underlying truth to all of this. The building is second.

To me an absolute must is to fully understand where the market is going, not just where it is today. It's all about feel and not getting in too early. What I mean by that is unlike some businesses where speed is everything, there is no need to be on the bleeding edge in real estate. You don't have to be first. You don't want to be first; leave that to the biggest players who can afford the risk. There's plenty of opportunity and money to be made by being second, third, and even twenty-third. Leave the bleeding edge to the big boys. In fact, if you're a small investor who is starting out, never be first.

Recommendation No. 3: Do the homework it takes to fully understand where the market is going, not just where it is at this moment in time. You're investing for the future, so see the future as best you can.

Even though time flies, when it comes to real estate, I've been surprised by how long it takes the future to actually arrive. And if you're in a downhill slide, the future can't happen quick enough, believe me. You may find out that your grand vision for the property isn't two years away; it's actually twenty. This has

happened to many real estate investors. The town of Fountain Hills, Arizona, was started by a real estate speculator in the 1970s. He built the world's highest fountain, which is powered by jet engines and shoots a huge plume of water 560 feet into the air. His goal was to attract curious people to the new community that at the time was out in the middle of nowhere. People came and marveled at the fountain, but not enough bought real estate. It took decades for the real estate in Fountain Hills to really take off. Today it is a thriving community, but it took almost thirty years for that to happen.

Is your view of the future too far ahead of the curve? My rule is to take my time and be patient. There's no need for excessive urgency at this point in the process. If there's room for one person to make money in an area, then there's room for more. In fact, I've found there are very few properties that are so special that if you miss them, you miss the deal of the century or even the decade. While those properties do exist, their owners know it and they typically overprice the properties anyway, negating the value of the deal. A good example is the Esplanade and Biltmore Fashion Park, both within the same city block in the highly sought after Camelback Corridor in Phoenix. Those properties are the types that are bought by huge institutions who want trophy properties where the look and the location are more critical than the solidity of the real estate and the return. For example, General Electric bought Hayden Ferry Lakeside in a prestigious area of Tempe, Arizona. MetLife bought the Esplanade in Phoenix. These are called core plus properties and are named such because they create a portfolio of foundation projects that entice other investors who are looking for glamorous investments.

**TIP** Recommendation No. 4: Real estate investing is about patience. There is no need to rush into an investment in any market.

## KEEP YOUR REAL ESTATE EYES OPEN

As you look at neighborhoods, don't overlook the places that you think might be too expensive, too cheap, or that used to be blighted. Neighborhoods change. I know one investor who has made a ton of money improving the looks and performance of less-than-stellar buildings and increasing the property values. It takes a big commitment to do that, but she's doing it. Understand, too, that there are slum lords out there who have made big bucks owning very shabby properties. That's not something I encourage; part of what we can do as investors is create better spaces for all. But with that said, it's a free country.

Everyone always asks this: What are the warning signs of a declining neighborhood? That's easy, and if you go with your feelings, you'll know them instinctively. True story, I was driving one morning, checking out a few neighborhoods I hadn't been through in a while and drove right by a car on blocks with the tires missing. That's the classic bad sign, and there it was in all its glory. Other signs are multiple cars parked in the street at night and a tenant mix in a building that looks fly-by-night or that are in shady businesses. Finally, take a look at the general upkeep. If the properties are unkempt, that's not good either. You may even want to take a look at the police reports to see how much crime happens in the area.

The bottom line is you can modify your building, but you alone can't modify the neighborhood your building sits in. And about that quaint historic building in a seedy part of town: Sure it would make great offices for a trendy design studio, but if your employees are too afraid to work there or stay after hours, how wise was your decision? Open your eyes and think through what you're seeing, and listen to your gut. Write down what you feel—yes, what you feel—about every neighborhood. On the next page is a form that will not only help you know important considerations, but also will give you a place to record your impressions about the area.

Recommendation No. 5: Look for the signs of a declining neighborhood, and don't be in denial about them. Unless you want to specialize in renewal projects, those signs matter.

# LET'S TALK BUILDINGS ... SORT OF

As I mentioned, the actual buildings themselves are practically the last things I look at when I'm getting familiar with a city and its neighborhoods. And even when it comes to a building, I don't initially see the vertical structure; I see the property it's sitting on. Are there enough parking spaces? Is it easy to get into and out of? In other words, does the property have good access? And looking at the building and the site it is sitting on, does it feel right? And can visitors find the location without getting lost?

From there I take a closer look at who is occupying the building. What are the tenants like? Are they quality, established companies or a little on the flakey side? A tenant doesn't have to be The Home Depot or Taco Bell to be acceptable. A local plumbing outfit that's been in a building for ten years is actually a good tenant—I have one like that—particularly when compared to let's say a start-up

#### **Drive Guide – The Neighborhood Environment** Below are the things you need to look for as you drive neighborhoods and look at environments. (Rating scale: 1 is poor, 2 is fair, 3 is average, 4 is good, 5 is very good.) Add comments to right. Neighborhood Environment: Border: N\_\_\_\_\_/ S\_\_\_\_/ E\_\_\_\_/ W\_\_\_ (comments) 2 3 Overall upkeep 1 2 3 General condition of buildings 1 4 2 Quality/condition of cars in area 1 3 Quality of businesses in area 2 3 3 Traffic patterns 1 2 3 Area landscape 4 1 2 Overall visual interest 3 4 1 2 3 4 Perceived prestige Would I buy here? Yes No If yes, what product type?\_ On what street(s) would I own? \_\_\_\_\_ Your Feelings and Impressions High points? Morning Noon Night Low points? Morning Noon Night **Future Outlook** In 5 years: \_\_\_\_\_ In 10 years: \_\_\_\_\_ Other impressions: Questions I need answered:

technology company that no one has ever heard of with millions in venture capital money and a burn rate of a million dollars per month with one customer and no profits. I also consider the tenant's position within their industry, the level of competition, and where the industry is going.

# Recommendation No. 6: Consider the building last and look at the location and property it's on first.

One afternoon, a friend called me from her car as she was traveling in a small town some distance from her home. She said, "Hey Craig, I'm looking at a great building here that's all set up for a call center. What do you think?" For me the answer was easy. Call centers are declining in the United States with most companies shipping their operations overseas. I replied, "Unless you're in India right now, I'd pass." Much of this is really common sense and having some knowledge of where the trends are, not just in real estate, but also in the areas of business and life that affect real estate.

The tracking form on the next page is a tool you can use to record your first-glance view and impressions of a property. It's also a great idea to bring along a digital camera so you can take photos of buildings and attach them to the Driving Guide records. Pay special attention to these items and be sure to record your overall impressions as well.

### COMMERCIAL ASSET CLASS OPTIONS

One of the most important decisions you as a real estate investor will have to make is in which area of the business you want to specialize. If reading this book tells you anything, it should tell you that there are a lot of ways to make and lose money in the world of real estate. Even within the commercial real estate sector, there are a number of different asset class options. You'll soon discover that they are each quite specialized with plenty of their own nuances and requirements. I believe it's important to see the commercial real estate sector in its entirety so that you get an accurate picture of how it is all interconnected because, even though the different asset classes are unique, they all do work together to create an environment within an area of a city or town. Here are the asset classes complete with descriptions and the risks and the rewards.

Recommendation No. 7: No one can possibly be an expert in every commercial asset class. Choose the one you think you'll enjoy most and specialize in it.

	Drive	Guide	– The B	Building	;
					ildings. You'll want one form ge, 4 is good, 5 is very good.)
Building Name:					
Building Address:					(comments)
Location within area	1	2	3	4	5
Curb appeal	1	2	3	4	5
General condition	1	2	3	4	5
Parking	1	2	3	4	5
Lighting	1	2	3	4	5
Access/entrance and exi	t 1	2	3	4	5
Tenants	1	2	3	4	5
Ease of finding	1	2	3	4	5
Landscaping	1	2	3	4	5
Fits with your needs/war	nts 1	2	3	4	5
Your Feelings and Im	pressions	;			
High points?	Morning		Noon		Night
Low points?	Morning		Noon		Night
Future Outlook In 5 years:					
In 10 years:					
Other impressions:					

#### **MULTIFAMILY**

The multifamily asset class includes everything from small duplex apartment buildings to entire apartment complexes with eight hundred units or more. The biggest risk in this asset class is oversupply because when people have lots of choices, rents can fall, affecting your property's operating performance and cash flow. Another risk with multifamily is that when interest rates are low, more people can afford to buy homes, so they don't have to rent. That leaves more apartment units vacant and competing for fewer residents. But on the plus side, when lending gets tighter and it becomes harder to qualify for a home mortgage, renting becomes the only option, and the demand for apartment homes increases. Investors have made a lot of money in this area of commercial real estate by buying right and managing efficiently. Like all commercial real estate, the value of a multifamily property increases based on increased operating performance. In other words, buying a property and then managing it and filling up the vacant space better than the previous owner can create an automatic bump in value.

#### RETAIL

Retail commercial space is something you know probably quite well: shopping centers, strip centers, malls, and stand-alone retailers. The benefit with retail property is that construction costs are high—often tens to hundreds of millions of dollars—making for a high barrier to entry by competitors. This keeps demand usually ahead of supply. As an investor, that's generally a good position to be in. But it's not all blue sky. Economic factors such as reports of inflation, recession, and declining consumer spending trends can trigger retailers to go out of business, and as a building owner you could lose a retail tenant. Competition can also turn a favored retail center into one that is second class. That's what I mean about knowing the lay of the land and seeing the future. You want to know what is coming, not just what is.

#### COMMERCIAL OFFICE

Office buildings and office condos are one of the largest real estate asset classes. Just look around. We all work somewhere, and offices house many of us daily from eight-to-five. Offices come in many shapes and sizes, so there is diversity and easy entry for new investors. Some offices are former residential buildings converted to office space. Others are conventional office buildings of all shapes and sizes. The benefit of commercial office space is that there is likely something in your town that will fit your budget whether you are a first-time or a seasoned

investor and give you plenty of room to grow as you increase your wealth and your level of investment.

#### INDUSTRIAL

Just like commercial office buildings, industrial spaces tend to have longer leases and lots of options when it comes to investing. There are giant warehouses with upward of five hundred thousand square feet and smaller mixeduse spaces in the neighborhood of three thousand square feet, along with everything in between. Because of the many options available, industrial space is a classic first-time-investor property. One reason for industrial's popularity with first-time investors is that many have their own businesses and need this kind of space.

#### HEALTH CARE

This asset class in commercial real estate includes not just hospitals, but also nursing homes, medical buildings, and assisted living facilities. The benefit of this class is that recessions and economic downturns don't really affect it much. But it is prone to the ups and downs of the tenant. Medical practices are small businesses. Hospitals are big businesses. And business can fluctuate. Plus, the medical profession is one that is in a state of flux, and it will be so for many years to come. Through my experience in this area I know that not only is it important to have the right tenants in your space, but it's important to have the right *mix* of tenants in your space—the right practices and the right practitioners. Assisted living facilities, on the other hand, rely heavily on good management. Having a reputable management company that specializes in these kinds of communities is a must.

#### **SELF STORAGE**

Self storage spaces are those mini-warehouse consumer and commercial facilities that you most likely have seen in your town. You may even have some of your things stored in one of them. They are seemingly recession resistant, and that is a big advantage for you as an investor. Generally, the management is relatively easy. Believe it or not, corporations are actually the biggest users of storage facilities, and every year they pay billions to store excess files, records, and general stuff. The downside is that building self storage facilities is a low-cost proposition. That means it's easy for competitors to break into the market, charge a lower price, and erode your margins. When it comes to self storage, I always make sure there are lots of rooftops nearby as well.

#### HOSPITALITY

This asset class includes hotels, motels, casinos, bed and breakfasts, resorts, and vacation rentals. And like assisted care facilities, management is important. In general, it is the asset class most closely connected with the health of the economy. In periods of economic decline, travels for business or pleasure are early casualties of cost-cutting and penny-pinching. That affects the number of room nights booked, which means per-night room rates can fall as properties vie for fewer customers. This, in turn, erodes income and profitability, but in markets with a balanced supply-and-demand ratio, hospitality can be very lucrative.

Within each of these asset classes are subcategories. All these options may at first seem overwhelming, but in reality it's this diversity that makes commercial real estate so lucrative and why smart investors specialize. It's this specialization that enables us to have an advantage over other types of investments and over other types of investors who are trying to do it all.

### THE ABCS OF COMMERCIAL SPACE

Just as you need to know the various asset classes and some of the nuances of each, it's a good idea to know the four classes of commercial space that refer to the quality of the property. Too often I have seen novice investors duped into believing that an office building is one class, when it is really a lesser class. Class matters because the better the class of building, the higher the rent per square foot. Here are the official class guidelines:

Class A+. Landmark quality, high-rise buildings with a central business district location. These are the best of the Class A buildings.

Class A. Buildings that are one hundred square feet or larger with at least five floors. The construction of these buildings is concrete and steel, and they were built after 1980. Buildings include business/support amenities such as cafés and banks, and they have strong identifiable locations and accesses.

Class B. Renovated buildings in good locations or newer buildings that are smaller in size. These can be wood frame construction in nonprime locations. Most first-time investors invest here.

Class C. Older buildings that are not renovated. They can be of any size, and are in average to fair condition.

Keep these qualifications in mind as you look at properties. They will help you know what you are looking at, and they will also help you recognize false advertising when you see it.

### THE REAL ESTATE CYCLE REVEALED

Although you now know there are more kinds of commercial property than you could have imagined, you may still be surprised to learn that their performance over time is cyclical in whole and in part. What I mean by that is that each asset class runs through a cycle. And each asset class's cycle either flows before, flows with, or flows after another asset class's cycle.

For example, you'll find that growth in residential housing will fuel a similar but slightly lagging rise in retail. This pattern makes sense when you consider that new homeowners will want shopping centers, grocery stores, and other conveniences near where they live. The surge in retail then drives growth in the industrial and distribution sectors, so that means warehouse and mixed-use property development grows. Home development also drives some growth in commercial office space, but again commercial lags behind. That's why when housing development slows, it takes a few years for commercial to slow down, too. You've probably noticed that. When the news is reporting real estate declines, new commercial projects are still getting underway. Now you know why.

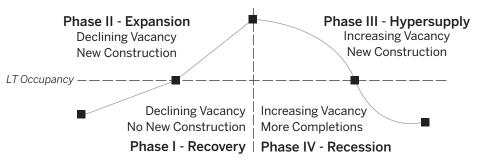
Real estate is about cycles and the inevitability of them. Once you know that and know how to pay attention to the cycles, you'll know the lay of the land in this regard, too, and you'll be in a position to make the best of the cycle by making the best decisions along the way.

# **TIP** Recommendation No. 8: Understand the real estate cycle and watch for the indicators, and you will seldom be surprised.

Cycles are important, but in reality if you buy right, your real estate will do well, regardless of where in the cycle you bought. But if you are just starting out, buying right may not be as intuitive to you, so understanding the real estate cycle becomes golden knowledge. The following diagram shows the typical commercial real estate cycle and how it affects new construction and vacancy.

Let's walk through each quadrant. In Phase 1, the lower left quadrant, the market is in recovery phase. There is declining vacancy and no new construction. You know the market is in this phase when there is some growth in the market indicated by properties being rented and properties being sold. This uptrend can, and often does, last a long time, years in many cases. That's why I never feel like I need to rush into an investment. I also don't like surprises, so I generally let the bigger guys make the first leaps during this phase. Then I make my moves with solid knowledge that we are solidly in Phase one—the buying phase.

# Market Cycle Quadrants



**FIGURE 5.3 Market Cycle Quadrants**Used with permission by Glenn R. Mueller, Ph.D.

# Recommendation No. 9: Phase 1 in the real estate cycle is the time to buy, and Phase 2 and 3 is the time to sell.

As you'll see in a minute when we talk about Phase 3 and Phase 4, declining markets aren't the time to take vacations. Doing lots of homework during those times will make you smarter and at the ready during a Phase 1 market when it *is* time to buy. When the other guys who bought poorly, or bought in the wrong phase of the market, have thrown in the towel, that's when I buy.

During Phase 2, you see the occupancy rates move below the Long Term Occupancy (LT Occupancy line on the diagram) for your market. (Long Term Occupancy means that owners typically need at least a minimum of five years of term remaining.) Every market is different, but in most cases, vacancy is very healthy when it is below 10 percent. Understand that new construction tends to start when vacancy rates drop below 10 and 15 percent, so during this phase new properties begin to be developed. Again, this phase of the cycle does not last days, weeks, or months. It tends to last a few years, so there is no hurry here. If and when I buy during this phase, I really make sure the numbers work and that the property meets my qualifications. There's no way of knowing exactly where the top of the market is or how long it will last, so caution is the rule. If you're going to sell, Phase 2 is when you do it.

Recommendation No. 10: Phase 3 and Phase 4 are not the times to buy. They are the times to research and target properties to buy when Phase 1 kicks in.

In Phase 3, the market is in obvious decline. The guessing game, however, is how far the market will fall and how long it will take. If you bought in Phase 1, you may have bought yourself some strength. But when you are still seeing new construction underway and occupancy rates increasing above the LT Occupancy for your market, recognize the signs that you are in Phase 3. This is known as "hyper supply." Obviously, I never buy during this phase no matter how badly I want a building. I am simply not willing to ride the wave to the bottom, not knowing how far down bottom is. What's the point when I know that there will be plenty of time for deals that make sense in Phase 1? In fact, I'll be buying at bargain prices the properties others foolishly bought in Phase 3! You'll hear people say that there are buying opportunities in every phase. That is true. But it just depends on how strong your constitution is and how deep your pockets are.

Finally, Phase 4 signals market bottom. But there's good news in Phase 4, too. The darker it gets in Phase 4, the better the buying opportunities will be in Phase 1. So if you're on the buying side, relish Phase 4, and take the time to look at properties. Look a lot, but don't buy a thing. There's no way of knowing the bottom until it makes the turn upward. You'll know you're in Phase 4 when vacancy hits its high well above the LT Occupancy and buildings are no longer under construction. The cranes and bulldozers will be replaced by completed buildings sitting vacant. At this time, I do a lot of research so that when Phase 1 kicks in I have pinpointed some ripe buying opportunities. I have lined up investors and financing and spoken to lots of people and told them that when the turnaround happens, I'll give them a call.

While it is helpful to know that real estate is cyclical and in all cases interconnected by asset class, knowing where you are in a market cycle and predicting where it is going is key. Savvy investors can make money anywhere in the cycle, but it takes great skill and experience to make money on the right side of the line.

Further, understand that all real estate follows this pattern and that some asset classes will follow the curve earlier or later than others. For instance, residential real estate is always the first to decline and the first to rebound. Multifamily follows a little later, and retail and commercial after that. Commercial/industrial is usually the last asset class to emerge from a down market; however it is usually the last to enter it. The more familiar you get with watching the real estate cycles, the better you will get at knowing where you are in them. Commercial real estate, for me, gives me plenty of warning to buy, sell, and hold.

### THE LAST WORD ON MASTERY

Well, now you know how critical the lay of the land in terms of neighborhood, asset class, and the real estate cycle is to the success of your real estate investment career. But just like in baseball, there's a huge gap between *knowing* how to hit a home run and *hitting* a home run. That gap, of course, is technique, practice, and unfortunately, failure. Becoming master of your real estate universe will take all of those, too. It did for me. I've lived in Phoenix for more than twenty years, and I still drive around the market with real estate eyes. Things are always changing, and I need to keep up with those changes. I develop new systems to make me more efficient as I analyze properties and deals. And I'm not ashamed to say on my first deal I lost \$15,000 and didn't even end up with the property! It never closed. These kinds of things happen to everyone, and they are what separate the serious investors from the novices.

The same goes for baseball. Every time the Arcadia Rat Pack stepped out on the diamond, they expected to win, but they also knew that losing was a possibility. Of course we did everything in our power to increase the odds of winning, but on those occasions when we didn't come out on top, our team learned what didn't work, what we had to do better next time, and what subtleties we missed. We didn't make the same mistakes twice, and that's the benefit of losing: the lessons.

Yes, knowledge is just part of the story. But action is the most critical part. All the information in this chapter and within this book as a whole is only as good as your willingness to take action on it. So make a pact with yourself to become master of your real estate universe. Step up to the plate. That first swing is yours to take.

### WAYS TO LEARN MORE

CCIM Institute (Certified Commercial Investment Manager)

SIOR (Society of Industrial and Office Realtors)

CRE (Councilors of Real Estate)

NAIOP (National Association of Industrial and Office Properties)

ULI (Urban Land Institute)

LoopNet.com—a great place to learn about your market and research properties InvestorWords.com—excellent online glossary of terms

A forthcoming Rich Dad Advisor book: How to Win in Commercial Real Estate: Your Guide to Finding, Evaluating, and Purchasing Your First Commercial Property in 9 Weeks or Less, by Craig Coppola



One of the premier commercial real estate brokers in the United States, **Craig Coppola** has been awarded the Arizona Office Broker of the Year six times in the past thirteen years by the National Association of Industrial and Office Properties. He has completed more than twenty-five hundred lease and sale transactions over the past twenty-three years, totaling a value in excess of \$2.5 billion. As founding principal of Lee & Associates

Arizona, Craig has earned the top three designations in the real estate industry: CCIM, CRE, and SIOR. Only thirty-five people worldwide hold all three.

6 Garrett SUTTON

# 10 Rules for Real Estate Asset Protection

Garrett and I share a common love: the love of the game of rugby. Although we do not remember each other, we played against each other years ago on opposing teams at the Monterrey Rugby Festival. He played for the Hastings Rugby Club of San Francisco, and I played for the Navy/Marine Corps Flight School team from Pensacola, Florida. Unfortunately, we were not the better team, but it was a great game.

In 2003, Garrett and I traveled to Sydney, Australia, to watch the Rugby World Cup. It is in our humble opinion that we witnessed the greatest game of rugby ever played. It was the final match between England and Australia. For as long as I live, I will always remember that game and feel honored to have been a spectator in the stands as we watched England beat Australia in overtime by a score of twenty to seventeen.

Besides being a rugby player, Garrett is an attorney. He is a very important attorney. He specializes in asset protection, which is a vital area of law because in today's world there are more attorneys who want to steal your assets than there are who want to protect them. One of the reasons why Kim and I can sleep soundly at night is because Garrett is an expert at making sure our assets are protected. This does not mean we are totally protected. This means Garrett has built legal firewalls around different assets. It means we might lose one or two properties, but we will not lose everything.

In today's litigious world, having a Garrett Sutton on your side is vital for anyone who wants to grow rich and get a good night's sleep, too.

-Robert Kiyosaki

As a Rich Dad's Advisor, one of the questions I am most frequently asked is:
"How can I protect my real estate?"

In answering this key question, a pattern of repetitive follow-up queries always ensues such that after several years I have been able to distill all of the issues and concerns into what I call the "10 Rules for Protecting Your Real Estate."

By knowing, following, and implementing these ten rules, you will not only properly protect your assets, but you will also avoid the many pitfalls placed in your path by the overpriced asset protection "gurus" and service providers out there who are more interested in your money than your situation. You will have the confidence to say "No" to these people because you will know more than they do.

Your important and easily acquired education lies ahead. Let's begin.

# RULE NO. 1: INSURANCE IS NEVER A COMPLETE ASSET PROTECTION STRATEGY

#### Or: Never let a commissioned salesperson tell you how to protect your assets.

At Rich Dad events around the country I am always confronted by the person who asserts that his insurance agent has assured him that asset protection is a hoax and that all that is needed is a good insurance policy. I have to laugh because there are so many instances of insurance companies failing to cover real estate investors and others on their coverage policies, that there is a whole area of law named after the situation. It is called "Bad Faith Litigation," as in the bad faith that occurs when insurance companies say they will cover you, collect your premiums, and then, heaven forbid, a claim arises and they find reasons not to cover you.

Never forget that insurance companies have an economic incentive not to cover you. As is clearly obvious, the less they pay out in claims, the more money they make. Also never forget that insurance agents receive a commission on all the policies they sell. So when an insurance agent says that all you need is insurance instead of asset protection, please remember where his incentive lies. It is also important to acknowledge that insurance agents are not licensed to give legal advice. You would have to question the motives of one who would do so.

# Real Life Story: The Plight of "Paul"

A client of mine, we'll call Paul, initially believed in the strident assertions of his "insurance professional." Instead of combining insurance with entities for his Aspen, Colorado, fourplex, he obtained only an insurance policy on the mountain property. He held title to the fourplex in his individual name.

Despite the 100 percent insurance protection guarantees of his agent, the policy was very clear that the company would not cover any claims related to an avalanche.

Sure enough, Paul's fourplex was greatly damaged in a swift and freakish avalanche. The insurance company quite correctly refused to cover the claim. Its policy expressly excluded avalanche damage.

Paul was furious at his agent who, besides assuring that the pricey policy covered everything and that no other protection was needed, had never pointed out the very clear policy exclusions. By relying on his agent and not taking any other protective steps, all of Paul's assets were exposed to the avalanche claim.

Paul's problem was completely avoidable. If he had relied on a team of advisors, including an asset protection attorney, the situation where a highly commissioned salesperson got away with giving legal advice would never have occurred.

Given my healthy skepticism of the insurance industry, you would think that I would advocate the exclusive use of asset protection entities without the use of any insurance at all.

Insurance is the first line of defense when protecting assets. The proper use of asset protection strategies is this second line of defense.

But to the contrary, I believe that insurance is the first line of defense when protecting assets. Many insurance companies are forthright in their dealings and will honor their coverage commitments. Others, with the help of a legal nudge, will do the right thing. So I always advocate the reasonable use of insurance as a protection strategy. However, because we know that a certain percentage of insurance companies will use exclusions and find reasons not to cover you, you most certainly need another defense mechanism. The proper use of asset protection strategies is this second line of defense. As we will learn in this section, asset protection is not difficult or expensive, but it is required if you are to succeed at building real estate wealth.

Now that we know that insurance alone will not completely protect us, let's review further ways to *not* protect your real estate before we get to the promised land of beneficial strategies in later rules.

# RULE NO. 2: THE TWO MOST COMMON WAYS OF TAKING TITLE TO YOUR REAL ESTATE DO NOT PROVIDE ASSET PROTECTION

### Or: Why to avoid joint tenancies and tenants in common.

It is indeed ironic that the two most common and popular methods of taking title to your real estate provide you with the least protection. Joint tenancy is one of the most popular forms of holding title because it provides for a right of survivorship. This works such that if one party dies the other joint tenant becomes the sole owner by operation of law, meaning it happens automatically. Joint tenancy is popular with husband and wife couples. If the husband, for example, passes away first, then the wife has complete control of the property without having to go to court or file new deeds.

The problem for real estate investors is twofold. First, joint tenancies offer no asset protection. Suppose Peter, Paul, and Coco own a sixplex as joint tenants. If Paul gets sued, his creditor can reach Paul's joint tenancy interest. Peter and Coco now have a new partner in the sixplex, most likely someone, who after suing their friend and barging their way in, they don't like right off the bat. As well, this new partner can bring a partition lawsuit to force a sale of the property. It can get expensive in legal fees and messy in court.

Secondly, the right of survivorship feature that makes joint tenancies easy and attractive to married couples is the same feature that makes them so scary and abhorrent to investors. Let's take another look at the joint tenancy that holds Peter, Paul, and Coco's sixplex. Suppose Coco were to die in a fashion industry disaster. Her interest in the sixplex is automatically terminated. She can't pass her interest on to her heirs because Peter and Paul, by operation of law, are now the two remaining joint tenants on title.

Savvy investors will not invest with you if you propose taking title as joint tenants. The good ones know that you should never put yourself in a position where someone will benefit from your demise. That's what you are doing with joint tenancies. I will withhold comment on the state of marriage today and why so many knowledgeable spouses continue to use joint tenancies. But for investors it is not the right choice.

# TIP Savvy investors will not invest with you if you propose taking title as joint tenants.

Similarly, but with one exception, taking title as tenants in common is not the best course, either. Again, there is no asset protection. In our example, if Peter gets sued, Paul and Coco can find themselves with a new and unwanted partner. Once again, the partner can bring a partition suit to force a sale of the property. As well, if there is a lawsuit involving the property (i.e., a tenant sues over a defective water heater) the individual tenants in common (or individual joint tenants, for that matter) can be held personally responsible. All of their personal assets can be exposed to such a claim. Holding title to any property as individual tenants in common does not make good sense in our very litigious world. In fact, it can make you more of a target.

The one exception for using tenants in common to hold title is when investors take their interest not as exposed individuals but with protected entities. In a TiC situation ("TiC" stands for tenants in common) investors come together from 1031 exchanges or with investment money to buy a large property. The large property is held as a tenancy in common with all the various investors holding their specific TiC interest through a protective entity such as a LLC (limited liability company).

A chart helps to illustrate:

# The Difference Between Individual Tenants in Common and Tenants in Common (TiC)



FIGURE 6.1

While I may have let the cat out of the bag (that LLCs are good entities for real estate), it is my belief that most of you may have already known this. Still, there are a few more rules involving what not to use before we get to positive asset protection territory.

# RULE NO. 3: NEVER HOLD REAL ESTATE IN A C CORPORATION

### Or: Fire the professional who even suggests such a thing.

One of the cardinal sins of real estate asset protection is to take title in the name of a C corporation. While there are certainly advantages to using a C corporation in business (which are discussed in my Rich Dad's Advisor book *Own Your Own Corporation*) there is a huge disadvantage to using a C corporation for real estate, which can be expressed in one word: taxes.

As you probably know, C corporations face a double tax. You pay taxes once at the company level and then again when dividends are distributed to shareholders. With an S corporation, LLC, or LP you pay tax only once at the company level. A chart graphically illustrates the difference between double taxation and flow-through taxation.

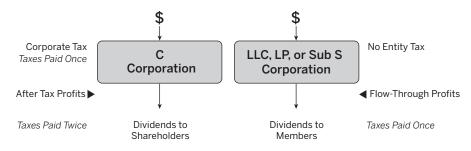


FIGURE 6.2

So what happens when you have a capital gain on the sale of real estate held by a C corporation? You pay a lot more in taxes.

Consider the situation in which a \$500,000 long-term capital gain is realized on the sale of real estate held for longer than one year.

As the chart on p. 114 indicates, you will pay \$144,500 more in federal taxes by using a C corporation instead of an LLC. Does Uncle Sam want you to use a C corporation? Of course. Will any investors join your deal if you propose using a C corporation? Of course not. They'll know you don't know what you are doing. Avoid the professional who advises you to use a C corporation to hold any interest in real estate. They just don't know what they are doing—to your later detriment.

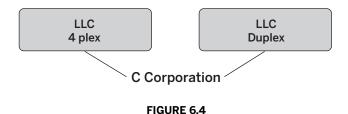
C Corporation

O Corporation	
\$500,000	Gain
-170,000	Less 34% corporate tax (35% for larger corporations)
\$330,000	
- 49,500	Less 15% tax to shareholder on distributions
\$280,500	Amount after tax
LLC	
\$500,000	Gain
- 75,000	Less 15% capital gain tax
\$425,000	Amount after tax

FIGURE 6.3

# Avoid the professional who advises you to use a C corporation to hold any interest in real estate.

We frequently have clients discuss how some asset protection "guru" or other promoter advised them to set up their structure as follows:



The rationale is that the two pieces of rental property are owned by the LLCs and each LLC is in turn owned by a C corporation. The gurus will state that all kinds of deductions can be taken with a C corporation. The problem is that, as flow-through entities, the profits flow from the LLCs to a double tax C corporation. You are still in a bad tax position.

If you are intent on using a C corporation in your entity mix (and please be cautious of promoters who overly tout the supposed glorious benefits of the C corporation) a better scenario is the following:

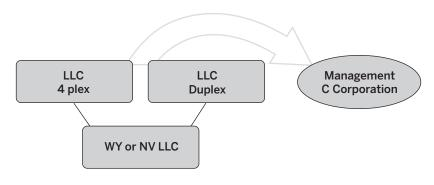


FIGURE 6.5

In the structure above, the title-holding LLCs are held by an asset protecting Wyoming or Nevada LLC, thus providing flow-through taxation throughout the structure. For those desiring the write-offs of a C corporation, a management C corporation is used. Each title-holding LLC pays a management fee to the corporation so their benefits are obtained. But there is no ownership of real estate through the C corporation, thus avoiding the double taxation of profits we had in the first instance.

Please also beware of promoters who would have you set up more entities than you need. The management corporation may provide some benefits in later years when there is plenty of cash flow. But at the start, do you really need one? Probably not. So be very cautious of those promoters who want what is in their best interest and not yours.

# RULE No. 4: OFFSHORE STRATEGIES DO NOT WORK FOR ONSHORE REAL ESTATE

### Or: What have you been smoking?

As you have probably noticed, throughout this chapter and in my other writings I have found the need to warn against the slick and salesy gurus and promoters with their incredible claims and come-ons. Certainly some of the most outrageous claims come from the offshore promoters who offer tax savings and absolute privacy. Of course, they never mention the existing United States rules and regulations that do, in fact, run contrary to their claims. In most cases, these people actually live on small Caribbean Islands or in European principalities beyond the reach of U.S. authorities. They can say what they want.

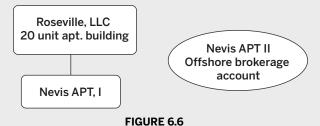
But as a U.S. citizen, can you afford to listen to those who intentionally misrepresent U.S. laws? Or course not.

To further your caution, let's review what can happen when offshore asset protection is used in attempt to protect U.S. real estate.

# Real Life Story: John's Bad Day

John was a doctor in California. He had worked hard and paid his taxes. He owned a twenty-unit Roseville apartment building free and clear and a significant brokerage account. He felt as if he were doing well, but the combination of the malpractice and real estate litigation explosion and the ravenous demands of both the IRS and California's notorious state tax collector—the Franchise Tax Board—had led John down the path of considering offshore options.

A promoter from the Caribbean Island of Nevis held a seminar for doctors and dentists in John's hometown. The self-styled asset protection man with glowing testimonials and advanced degrees from schools John had not heard of, laid out a comprehensive and seamless case for using Nevis structures to protect assets. The promoter boldly claimed that by using offshore trusts John could obtain complete privacy and incredible tax savings. His strategy was graphically represented as follows:



The promoter indicated that John would not have to pay any taxes. Because the apartment building LLC was owned by the Nevis APT ("asset protection trust"), profits generated from rents could pass offshore without taxes. The domestic LLC would simply file zero return. The promoter further stated that insurance was not needed on the apartment building because it was now in a bulletproof structure. As well, by moving John's significant brokerage account into the second APT, profits could be generated offshore without U.S. or California taxes. Better yet, the monies could be accessed by John, tax free, into the United States by simply requesting the Nevis trustee—who received \$3,000 a year for the service—wire the money.

John followed the promoter's advice, paid the \$25,000 for setting it all up, and in the first year his financial condition greatly improved. With his assets offshore and no onshore taxes paid, he was doing really well. He wondered why everyone didn't do this. Then, in one day, two problems arose. He was sued for malpractice by a patient and a tenant fell at the apartment building.

When the tenant's claim was made, John informed the claimants that there was no insurance. When the tenant's lawyer indicated they would sue anyway, John calmly replied that the building was owned by a bulletproof offshore asset protection trust.

The lawyer laughed and said John needed to get a local attorney to advise him. When John did so he learned the bitter truth: You can't protect U.S. real estate with offshore entities. The apartment building was located in California and, as such, California courts had jurisdiction. This was the law in all fifty states. The tenant could bring a claim against the LLC, and with no insurance in place, the tenant could reach the entire free-and-clear equity in the apartment building. The fact that the LLC was owned by an offshore APT was of absolutely no consequence and offered zero protection.

John also spoke to his new lawyer about the malpractice claim. As a doctor, John was sued individually. But he felt protected because his brokerage assets were privately all held offshore. This was when the second shoe dropped.

The lawyer explained that if John had followed all the tax reporting requirements associated with offshore entities, a creditor could easily learn what John owned.

John was incredulous. The promoter had assured him that he had bulletproof privacy and asset protection without the requirement of taxes or even tax reporting. The lawyer had seen other professionals lured in before. He presented John with the following chart detailing all the reporting requirements:

TABLE 6.1

IRS Requirement	IRS Rule
U.S. persons must report all gratuitous and nongratuitous transfers to a foreign trust.	Section 6048, Section 1494
Foreign trusts owned by U.S. persons must file an annual tax return on IRS Form 3520-A. U.S. persons are subject to a 5% penalty against the value of offshore assets each year for failure to file.	Sections 671 to 679
U.S. persons receiving offshore distributions, whether taxable or nontaxable, must report them or pay 35% penalty.	Section 6677(a)
Foreign trusts owned by U.S. persons must appoint a U.S. agent so that the IRS may examine offshore records.	Sections 7602 to 7604

CONTINUED

John now realized that everything the promoter said was false. Given the IRS rules, there was no privacy, no tax savings, and no bulletproof protection. With the help of his new lawyer, John cleaned up the offshore mess by paying significant IRS penalties and fees. A demand to the Nevis promoter for the \$25,000 John was lured into paying for worthless strategies and documents went unanswered.

TIP Offshore strategies do not work for onshore real estate.

# RULE No. 5: LIVING TRUSTS OFFER NO ASSET PROTECTION

### Or: Will you please stop listening to these guys?

Many of you have seen the ads touting the significant benefits of living trusts. Invariably, one of the great features mentioned is the ability of these trusts to protect your assets.

While living trusts do offer certain advantages it is very important to clearly recognize the one benefit they do not offer: asset protection.

Let's take a closer look.

Primarily used for estate planning, the key benefit of a living trust is to avoid probate. If you have only a will, or pass without a will, the distribution of your estate is supervised by a local probate court. The probate process is long and time consuming and a matter of public record, meaning that anyone can view the file to see what assets are involved, and perhaps challenge the distribution.

As well, the attorney's fees awarded for probate proceedings can be quite lucrative for the lawyers involved. For example, with a \$1 million primary residence passing through a California probate, the court awards a statutorily set attorney's fee of \$23,000. An executor is entitled to the same amount. These fees are due, even if the home is fully encumbered by loans, and thus without equity to pay the fees.

The solution is to set up a living trust, which is a trust document allowing you to use an appointed trustee, typically a surviving spouse or other family member, to distribute your assets without the need for probate court assistance or review. The several thousand dollars spent on a living trust can easily save many more thousands of dollars in probate fees.

The living trust also features a great deal of flexibility. It is a revocable trust, meaning you can change its terms and/or beneficiaries at any time. But that also means it does not offer any asset protection. Because it can be easily altered, a judgment creditor can get a court order forcing a transfer of any property from the trust to the litigation party.

Despite this factual lack of asset protection, living trust promoters continue to sell their services as offering such protection. When challenged, they will parse and narrow their overly broad claims to suggest



Probate Avoidance

FIGURE 6.7

that their living trusts help protect against creditor claims because they avoid the very public probate process. And this is true. But just as deciding not to sunbathe completely in the nude is not the same as the judicious use of sunscreen, avoiding a fully public probate is not the same as proper asset protection. By relying only on the former examples, you are going to get burned.

# Real Life Story: Mario's Mistake

A client of mine named Mario came to me after titling all of his assets—his house, a rental fourplex, and a significant brokerage account—in the name of his living trust. The formal name for the trust—The Mario T. and Carmen O. Sanchez Revocable Trust dated June 10, 2004—was given to the county recorder and assessor for taking title to the two real estate properties. The Smith Barney broker took the same name for the Sanchez's brokerage account.

Mario indicated that the seminar promoter who set up his living trust assured him that his assets were now fully protected. But now he was being sued by a tenant who fell at the fourplex, and he wanted a second opinion.

It was not pleasant to inform Mario that his assets were not protected. By titling everything in his living trust's name, all of his assets were exposed to the tenant's claim.

When Mario asked if he could re-title everything into a more protective structure, it was even more difficult to explain that it was now too late to do so. Once you've been sued, or even threatened with suit, it is too late for asset protection.

The next question clients always have is: How do they combine the benefit of a living trust's probate avoidance with the necessity of asset protection? The answer is simple, and it is graphically charted in Figure 6.7: The LLC is on title with the county recorder as owning the fourplex. We have asset protection at this level. The living trust owns the membership interests in XYZ, LLC. If both Mario and Carmen die, the living trust document will dictate who owns the LLC without the need for court supervision. At this level we have probate avoidance.

You can't rely on the LLC for probate avoidance, and you can never count on the living trust for asset protection, but in concert you can get both.

Properly structured LLCs and living trusts work well together and complement each other. You can't rely on the LLC for probate avoidance, and you can never count on the living trust for asset protection, but in concert you can get both.

### RULE No. 6: LAND TRUSTS OFFER PRIVACY BUT NOT ASSET PROTECTION

### Or: Why privacy is not enough.

For many of the same reasons a living trust offers no asset protection, neither does a land trust offer asset protection. In fact, a land trust is very similar to a living trust. In both, you are transferring assets to a trust administered by a trustee for your benefit.

According to the seminar promoters, the big benefit of a land trust is its privacy. By using a trustee other than yourself, your name can be kept off the chain of title and public records. And while privacy is a good thing in this day and age, it is not a perfect substitute for asset protection.

ABC Land Trust owns 4 plex

Jane, an individual Beneficiary

FIGURE 6.8

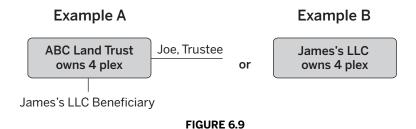
It is important to understand the structure of a land trust in order to appreciate why asset protection is not inherent.

In our chart, Joe is identified on public records as being the trustee, but Jane, as beneficiary, is not anywhere identified. In this manner, privacy can be achieved.

But the land trust, like the living trust, does not protect Jane. If there is a lawsuit involving the fourplex, a judgment rendered is against the ben-

eficiary. If Jane, as an individual, is the beneficiary, then any judgment is against her personally, and all of her personally held assets are exposed.

There are two better ways to handle it. In example A, we show the beneficiary to be an LLC.



In this way, a judgment attained against the beneficiary is rendered against a limited liability entity. James's personal assets are not exposed.

Of course, this structure entails setting up two structures—the land trust and the LLC—as well as paying the trustee to serve every year. The same asset protection is attained by just setting up one entity, the LLC, as in example B.

# If privacy is important you can certainly have the manager of the LLC be a nominee, a person other than yourself.

If privacy is important you can certainly have the manager of the LLC be a nominee, a person other than yourself. Our firm charges \$650 a year for this service. Others may charge more or less. But in this way you can achieve asset protection and privacy, without the need to set up a land trust.

# RULE No. 7: LLCs and LPs Are Excellent Asset Protection Entities

### Or: Why you want the charging order.

So, finally at rule seven we are getting to the good stuff. But as I mentioned, there is so much misinformation out there that I felt it was important to first dispel the myths and outright lies. With all that completed, I can now state that LLCs and LPs offer excellent asset protection via the *charging order*.

Before reviewing the charging order, the difference between LLCs and LPs must be explained. With an LP you must have at least one general partner and

one limited partner. The general partner, if an individual, is personally responsible for the LP's activities. To encapsulate that unlimited liability you must form a limited liability entity—a corporation or an LLC—to be the general partner. While you are now fully protected, it is important to remember that you have had to form two entities: first, the LP, and then second, a corporation or LLC to be the general partner of the LP. With the LLC you need to form only one entity, the LLC. Everyone is protected within the LLC. While LPs certainly have their place, due to the need for only one entity instead of two, we shall use the LLC example from here on out.

When it comes to protecting your real estate, we must also distinguish between attacks. A chart helps to explain:



In Attack No. 1, a tenant sues the LLC over a broken stairway. If successful, the tenant can get what is inside the LLC—the fourplex—subject to any deeds of trusts against the property.

But if the tenant can get the equity in the property, you ask, why even bother with an LLC? Because without the LLC, the tenant could get everything John owns—his house and bank account and everything else. The LLC limits the tenant to just what's in the LLC and shields your outside assets from attack.

In Attack No. 2, John gets in a car wreck, his insurance company won't cover him, and a judgment creditor (the person who won in court; we'll call him Nate) is seeking to get paid. Because the car wreck had nothing to do with the real estate, Nate, the judgment creditor, can't sue John's LLC directly. Instead, Nate must go after John's membership interest in the LLC.

This is where the charging order comes into play. The charging order rule provides that Nate can't take possession of John's membership interest, his ownership in the LLC. If Nate could, he could then sell the fourplex and get paid. (And please note, this is what can happen with a corporation. The judgment creditor gets the shares and takes control and sells all the corporate assets. Nevada, to date, is the only state that has extended charging order protections to corporate shares in corporations with between two and seventy-five shareholders.)

The charging order instead allows Nate to stand in John's shoes as a member and receive distributions.

But what if no distributions are made? Then Nate gets nothing. He has to wait to be paid. But what if money is made, there are taxes due, but no money is distributed to even pay the taxes? This is called phantom income, and is frustrating to creditors. Under the charging order, Nate is standing in John's shoes. So he must pay the taxes on money he did not receive.

Most people do not want to be put in this position, which is why the proper use of LLCs and LPs is an excellent deterrent to frivolous litigation. Not many people want to fight it out in court to not receive any money *and* have to pay taxes on the money they didn't receive. Using LLCs and LPs can be an aid in settlement discussions. They can even prevent a lawsuit from being filed in the first place.

# Using LLCs and LPs can be an aid in settlement discussions. They can even prevent a lawsuit from being filed in the first place.

Charging order rules vary from state to state. Nevada and Wyoming have the strongest laws. In those states, the exclusive creditor remedy is the charging order. California has the weakest law. There are two California court cases allowing creditors to pierce through and sell off LLC and LP assets to pay the creditor.

So if you are going to buy property in California or one of the many other states with weak asset protection laws (including Georgia), you have the choice of setting up your LLC or LP in the state where the property is located or forming in Nevada or Wyoming, and then qualifying in the state where the property is located. The process of qualifying involves submitting, for example, the Wyoming LLC papers and appropriate fees to the California secretary of state's office. If properly done it is always granted and keeps you within the law.

But the benefit is that if you get sued as in Attack No. 2, Wyoming or Nevada law applies, not California law. A judgment creditor has to hire a Wyoming or Nevada lawyer to fight a very uphill battle. This is what you want: a very strong reason for predators to leave you alone.

More information on this is found in my book, *How to Use Limited Liability Companies and Limited Partnerships* (SuccessDNA, 2009).

### RULE NO. 8: SEGREGATION OF ASSETS IS GOOD

### Or: Let's not put all of our eggs in one basket.

Since we've learned that LLCs and LPs are good entities for holding and protecting our real estate, the question then becomes: How many properties do I put in each entity?

This is a judgment call on your part. But consider these scenarios involving Liz, who owns twelve properties:

# Scenario #1

LLC 12 properties

#### Scenario #2

LLC	LLC LLC		LLC
3 properties	3 properties	3 properties	3 properties

#### Scenario #3

LLC	LLC	LLC	LLC
1 property	1 property	1 property	1 property
LLC	LLC	LLC	LLC
1 property	1 property	1 property	1 property
LLC	LLC	LLC	LLC
1 property	1 property	1 property	1 property

#### FIGURE 6.11

In Scenario 1, if a tenant sues over a problem at one property, the other eleven properties are exposed to the attack. In Scenario 2, with three properties in each LLC, only two additional properties are exposed if Liz is sued. Of course, in Scenario 3 with only one property in each LLC, only one property is exposed.

I would never suggest a client hold twelve properties in one LLC. With that many properties, your LLC is a rich target. In my experience, most of my clients

choose somewhere between Scenario 2 and 3. As is evident, the best asset protection is obtained through Scenario 3. Only one property is exposed to any one attack.

But some clients don't want to pay the one time initial set-up fees and continuing annual fees for twelve entities. In a state like California, where the annual fee is \$800 per entity, \$9,600 a year for twelve entities is rather daunting. So the choice of using one LLC to hold three properties is an option. It is your call. But once again, the fewer properties you hold in each entity, the better protected you will be.

Due to these issues, a new type of LLC is being touted to help reduce the number of LLCs you need to form, called the "Series LLC." Unfortunately, I cannot recommend this new creature. It attempts to place separate properties into separate series under one LLC, as follows:

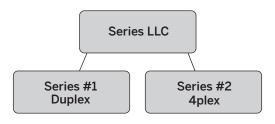


FIGURE 6.12

The supposed benefit is that by setting up one LLC you can independently protect two properties. The idea is that within the Series LLC there is an *internal liabilities shield* whereby a claim against the duplex in Series 1 does not affect the fourplex in Series 2. The problem is there is no guidance whether or not this supposed internal liability shield will be upheld. There are no court cases in the subject, and conceptually the strategy may be difficult for a court to uphold. Can two properties in the same state-chartered entity be protected from each other? As well, what if one series goes bankrupt? Will the other series be protected? No one knows.

The California tax authorities (the very aggressive Franchise Tax Board) have their opinion. If you are going to try and set up one series to hold two properties, they are going to charge you \$800 per series, the same as if you had set up two separate LLCs to begin with.

Of course, by setting up two separate LLCs you have the certainty of separateness, rather than hoping that someday a court will miraculously rule that

the muddled and imperfect concept of an internal liability shield actually makes sense.

# TIP Stay away from promoters who would put you into this untested entity called the Series LLC.

Interestingly, the American Bar Association brought together the nation's brightest lawyers to review LLC developments. After looking at the Series LLC they declined to endorse the whole concept. Stay away from promoters who would put you into this untested entity called the Series LLC.

### RULE NO. 9: TRANSFER TITLE INTO YOUR ENTITY

### Or: What's the point if you don't?

All right, so you have set up one or more LLCs to protect your real estate. You have the articles properly filed with the state. You have approved and signed the operating agreement governing how the LLC will run. You have signed the minutes of the first meeting and issued the membership certificates. All the important documents are in one binder in a safe place.

And remember, if all these steps are not taken, you are not ready. Beware of promoters who will sell you the articles for just \$99 but will not provide you with an operating agreement, meeting minutes, and membership certificates. Our firm charges \$695 (or less if you are with Rich Dad) plus state filing fees for the complete package—binder and all—with all your documents prepared and finalized according to your specific needs, along with live phone support through the whole process. You have the certainty of knowing that everything is in order.

# You've formed the asset protection entity. The next step is to transfer title to the property into the LLC.

So assuming that everything is in order, now what?

Just because you have your asset protection entity in place, are your real estate assets now protected? No, not yet. You must take the next step, which is to transfer title to the property into the name of the LLC.

You must prepare a grant deed transferring ownership of your fourplex, for example, from John Jones, as an individual, to the Jones Real Estate, LLC.

Several questions arise during this process.



FIGURE 6.13

First, is this a taxable event? Will the IRS or my state taxing authority assess taxes when this happens? The answer is no. This is not a sale of the property—you are not receiving any money in this transaction. Instead, it is a transfer. You are transferring the property from yourself (as an individual) to yourself (your new 100-percent-owned LLC).

The property goes into the LLC at its basis, which is the amount you paid for the property originally. That basis, for tax purposes, remains the same once the property is in the LLC. So, for example, if you paid \$250,000 for your fourplex, the basis of \$250,000 remains once it is titled in the LLC's name. There is no gain in the transaction, and with no gain there are no capital gain or ordinary income taxes.

If John Jones added new members (owners) into Jones Real Estate, LLC before or after the transfer, there could be a taxable event. Be sure to consult with your advisors prior to any change in ownership.

The next question is: Are there any transfer taxes? The answer is: It depends. Transfer taxes, a tax based upon the value of the property being transferred, vary from state to state. Many states have an exception to their transfer taxes. If you are transferring the property from yourself as an individual to yourself as an LLC, there is no tax. Check with your local advisors to understand your local rules.

Some states are very tricky, though. In Nevada, you are free to transfer title into your LLC. But if you transfer it from the LLC back to yourself there is a transfer tax. This situation occurs when you are refinancing and the lender wants title to be in your name when the new first deed of trust attaches. Resist the lender's attempts to require this. He will argue that he doesn't have security if title is in the LLC. That is nonsense. With title in the LLC, he will have your personal guarantee for the loan and a first deed of trust against the property, the same as if it was in your individual name. He is equally protected in either situation. Seek out lenders who are enlightened as to asset protection. They do exist.

One state is very costly when it comes to transfer taxes. Pennsylvania charges a 2 percent tax on the value of the property. So if you have a million dollar property

with a mortgage of \$950,000, you will still pay \$20,000 (2 percent of \$1 million) for the privilege of holding title in the name of your LLC. Ouch.

The best course in all of this is to take title in the name of your LLC when you first buy the property. With title in the proper entity at the start there is no need for a later transfer, thus no issue of transfer taxes. There are lenders who will let you take title at closing in the name of the LLC (or your LP). You can view the LLCLoan.com Web site for more information.

Speaking of banks and lenders, the next questions is: Will they call the loan if I transfer title? In dealing with clients, I have heard numerous times about the attitude of lenders regarding transferring title into an LLC. In their reptilian mind-set, they feel as if you are trying to hide assets from them and deny them their due. Of course, as mentioned, if the lender has your personal guarantee and a first deed of trust on the property, he is protected whether it is in your name or the LLC's name.

But that logic is lost on the functionaries at most lenders. They will argue that if you make the transfer they will enforce the due-on-sale clause, which states that the loan is due when you sell the property. Of course you haven't sold the property; you transferred it to yourself.

So what do you do?

In my experience it comes down to: Is it better to ask for permission or forgiveness? If you ask most lenders, as if by reflex, they will say no. But if you just go ahead and make the transfer without asking you can always say you are sorry later. The chances are good you will never have such a conversation. In my dealings, the lenders have never called a note. Will you be the first one? I don't know. But as long as you keep making the monthly payments, there is a very good chance that they are not going to call the loan. Why would they want to create such trouble for themselves, especially when they are being paid? If in some bizarre case they do, refinance with a lender comfortable with LLCs. It's not as if you are going to lose your property if they call the note.

But some of you may be overly cautious in this realm, which is fine. If you are willing to spend a little more money, there is another way to skin the cat.

Federal law holds that a lender can't prevent you from transferring title from your individual name to your living trust. Land trusts look like, and can be named like, a living trust. So by forming a land trust and transferring title into it, you may be able to accomplish your goals.

The extra money involved is the preparation of a land trust. Our firm charges \$395 for such a document; others may charge more or less. But remember, as discussed in Rules 5 and 6, neither land trusts nor living trusts offer asset pro-

tection. So when utilizing this strategy you still need to form that LLC and name the LLC as beneficiary of the land trust.

With the title transferred to the land trust and an LLC as beneficiary of the land trust you may be able to get the protection you need without irrational lender interference.

The only group you do need to notify when you transfer title is your insurance company. It needs to know the policy is in your LLC name and not in your personal name. Otherwise, and this does happen, your friendly insurance company may claim it was insuring you as an individual, not your LLC, and use that as an excuse to deny any coverage in the event of a problem at the property. And while the insurance company may notify the lender of the change in insureds, that usually does not lead to due-on-sale threats.

A final question always arises as to why to use a grant deed instead of a quit claim deed to transfer the title. A quit claim deed merely transfers everything you claim you may own to the next party. A grant deed is a much more affirmative grant of property rights. As such, in many cases, title insurance coverage flows to the next party with a grant deed. Since you are essentially transferring property from yourself to yourself, it makes sense to give yourself the most complete rights you can. Use a grant deed.

# RULE NO. 10: DON'T SET UP MORE ENTITIES THAN NECESSARY

### Or: Beware of promoters telling you otherwise.

Several years ago I was at a real estate event in San Francisco. A lady approached me after hearing my speech, in which I argued that people should not go overboard and set up more entities than are needed.

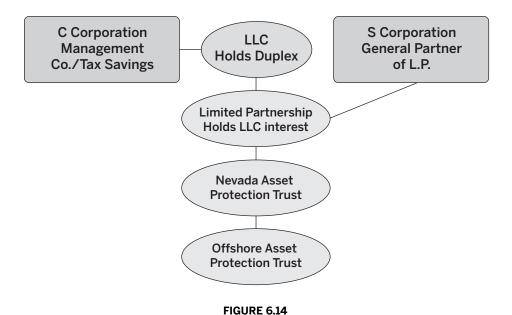
I was shocked by her story.

Jane was looking to invest in her first duplex. She had previously attended a seminar on asset protection given by a self-styled asset protection guru. The seminar had been sponsored by a local real estate organization. She trusted that the group would provide her only with competent service providers.

The asset protection guy indicated that she needed the following structure for protection: (See Figure 6.14.)

Jane stated that the man convinced her that for the necessary protection she:

1. Needed the LP to hold her LLC. The LP was then, in turn, owned by the Nevada Asset Protection Trust and the Offshore Asset Protection Trust. These structures gave her extra layers of protection.



- 2. Needed an S corporation to manage the LP in order to achieve necessary asset protection.
- 3. Needed the C corporation to manage the LLC in order to achieve significant tax savings.

The cost of this structure was \$20,000. The annual fees were more than \$5,000 to maintain all the entities. Jane was in tears because after spending such a large sum of money for asset protection, she no longer had enough money for the down payment on her duplex.

I told her the truth. She had spent way too much money. The asset protection man's arguments were false. Extra layers of entities do not necessarily provide extra layers of protection. If you aren't making any money yet, you don't really need a C corporation to save on taxes. The structure they created was designed for their profit, not her needs. Jane asked me to give her a chart of what she needed to protect her duplex. It took five seconds to chart her strategy:



FIGURE 6.15

Jane was in shock. She asked how the local real estate group promoter, a person she trusted, could let such a snake in the door to present to them. I told her something that was an open secret in that business. The local promoter in many cases receives 50 percent of what the service provider sells. As such, there is a powerful economic incentive for local promoters to tout the value, integrity, and importance of the service provider, as well as the urgent need for the services offered. In Jane's case, the local promoter may have made as much as \$10,000 for doing so.

Jane calculated that fifteen people had signed up for all this and figured the promoter must have cleared a total of \$150,000 at the one asset protection event. She was furious and sickened by what had happened. She vowed never to invest in real estate. I tried to counsel her but could not. She had gone through a horrible experience and was adamant that her decision was final.

Do not let Jane's experience be yours. Real estate is an excellent way to build wealth, but at some points during your journey you will need to be able to navigate through shark-infested waters.

### **Important Tips**

- Engage in critical thinking.
- · Ask yourself if the "expert" really is such an expert.
- Ask yourself if the services are for your legal benefit or the expert's financial benefit.
- Use healthy skepticism and old-fashioned due diligence.
- Check around, and don't bite at the first supposedly "discounted" offer.

These tips will work out to your advantage.

That said, asset protection, as we have seen, is important. You want to take the necessary steps to protect your real estate assets and your financial future. The correct use of entities will greatly assist you in achieving this goal.

Remember, asset protection is neither overly difficult nor outrageously expensive. And with critical thinking, never allow someone to tell you it is.

Good luck in all your asset-protected real estate investing.

### WHERE TO LEARN MORE

www.corporatedirect.com www.sutlaw.com www.successdna.com



**Garrett Sutton** is a Rich Dad's Advisor and is the author of *Own Your Own Corporation*, *The ABC's of Getting Out of Debt*, *The ABC's of Writing Winning Business Plans*, and *How to Buy and Sell a Business*. He is also the co-author of *Real Estate Advantages*. Garrett is an attorney with more than twenty-five years experience in assisting individuals and businesses to determine their appropriate corporate structure, limit their liability,

protect their assets, and advance their financial, personal, and credit success goals. He has been featured in the *Wall Street Journal* and the *New York Times*, among others. His firm, Sutton Law Center, has offices in Reno, Nevada; Jackson Hole, Wyoming; and Rocklin, California, and accepts new clients at (800) 700-1430.

Wayne PALMER 7

# Of Marbles and Capital

This book is called The Real Book of Real Estate because the people I chose to be a part of it are real-life real estate investors. They are not people who just teach real estate and make their money teaching. Wayne like the others who I asked to be part of this book, makes his money doing what he teaches. He is one of the best real estate investors and one of the best finance guys I know. He is, like all of the advisors in this book, doing his own deals while teaching others how to be rich using the same methods and formulas he uses himself. I am always leery of people who give advice and say, "Trust me." Then they don't do what they are telling me to do. Those are not the kind of teachers I want around me. And they are not the kind of teachers who are in this book. This book is real people and real-life real estate strategies that they use to build wealth.

One of the things I like most about Wayne is how his brain goes into overdrive whenever he sees a roadblock in the way of his or one of his client's goals. When it comes to finance, nothing stops Wayne's creative mind. Obstacles become excuses for Wayne to find innovative ways to get around them.

Wayne is an excellent teacher, and he has taught me more through example and through the deals we do together than even he probably knows. He can take things that are very complex and make them simple so that I can understand

them. When I first met Wayne, I could tell from the way he talked and the way he carried himself that he spoke from years of experience, successes, and failures. Life is the best teacher, and that's why Wayne's chapters and the others in this book are so powerful. They are full of stories and experiences that are entertaining and educational. Education should be fun. If it isn't, I'm not interested. Wayne is a great communicator. He has a way of telling a story and teaching a lesson that keeps you wanting more. Read this chapter, and you'll see what I mean.

-Robert Kiyosaki

On the bookshelf opposite the desk in my office sits an antique jar filled with marbles. It is there to remind me of the importance of capital. As a fourth grader, I didn't call it capital, and I surely didn't realize the role that capital plays in business. I just knew I wanted to play marbles with the other kids, and I couldn't get in the game unless I owned some marbles, or at least one marble.

Coming from a family of modest means, it was out of the question to ask for money for marbles. I accepted that I should expect only a few new toys on my birthday and on Christmas. If I didn't take care of the toys I received twice a year, I would go without or make my own. I made trucks out of scrap lumber, bows and arrows out of whittled sticks, and forts out of haystacks, but I could think of no way to make a marble. Every day I watched with envy as other boys, and a few bold girls, played with those flashing glass spheres on the playground. I studied their techniques and strategies. I ached to get in the game. I had a plan as to how I would approach the game if I could find a way to play, but I was locked out. I had no "taw."

Where I come from, a taw is that one precious marble that each player selects in order to play with the greatest skill. It is the perfect weight. It fits the thumb just so. It is the single marble out of the entire bag that the player feels will give him or her the greatest advantage in a particular game. I knew if I could just find a taw, I could get in the game.

"FIND A TAW!" That was it! I suddenly remembered playing along the side of our home as a five-year-old. While digging in the dirt to build roads for my toy cars, I had unearthed a white marble. Having no value to me at the time, I left it lying in my diggings where I had found it. I wondered if it was still there. I rushed to the barn and grabbed a shovel. I turned up the dirt and carefully

chopped through the overturned earth to loosen it. I got down on my hands and knees and sifted through the soil with a spoon. After a few minutes of mining, I felt and heard a click on the end of the spoon. My heart jumped into my throat. I felt a burst of excitement tingling in my temples. I brushed back the soil, and there it was—a somewhat dirty, but perfectly formed, ivory-colored marble.

Something shifted within me at that moment. I felt a rush of freedom and opportunity. I was wild with excitement that I could finally get in the game on the playground. It was as if I had come of age or had been declared worthy to be a real boy. The doors to my future opened wide. I was prepared to be a marble master, or so I thought. Owning my own taw became a right of passage for me.

Suddenly, my jubilation was cut short by a flood of fears that crowded my thoughts. In every game of marbles, like battles in a war, someone wins and someone loses. What if I lose my only marble? Where will I find another one? Who am I to think I could win when the other kids have been playing for months or years? What if I get totally embarrassed? What if I start crying right there in front of the toughest guys and the bravest girls? What will they say about me? What if they make fun of me? I was petrified.

As I clutched the marble in my hand, I realized how critical it was to my game and yet knew I couldn't play without risking it. Finally, I decided that if I must take the chance, I would take the smallest risk possible. I would challenge someone of the lowest skill level. Because I had been watching others play marbles for months, I knew who the champions were and who to avoid. Even if they called me out and teased me for being too chicken to play them, I would refuse to risk my taw on a game I couldn't win. I would play to win by carefully choosing the first games I entered and the opponents I faced.

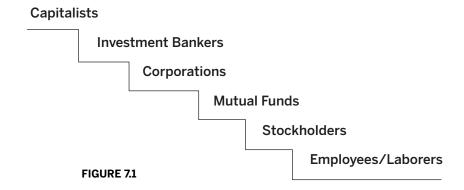
I took my chances and got in the game. By the end of fourth grade, my shooting skills had improved considerably. I dared to play anyone in the school under the right conditions, and I had a gallon can full of marbles as proof of my progress. They were treasure to me. Each one held a memory, and each had a story of how it had been won. I kept my original white taw safely in a smaller pouch to remind me of how far I had come. It was no longer my best marble for play, but would always be my favorite, for sentimental reasons.

Sometimes when I teach seminars, I ask which of the attendees consider themselves to be capitalists. Almost every hand in the room goes up. Then I ask how many have capital. Most of the hands go down. To play in the game of cap-

italism, one must own or control some capital. Like marbles, capital is the "taw" that allows us to play the game. Raising capital is a vital skill for anyone who wants to get out of the rat race, as taught by the Rich Dad CASHFLOW game.

Louis Kelso, the father of the Employee Stock Option Plan in the United States said, "The right to life implies the right to earn a good income. When 90 percent of the goods and services are produced by capital workers—people who own capital—as it is in an industrial society like ours, you can't earn a good income without owning capital."

(BILL MOYERS, A WORLD OF IDEAS [NY: DOUBLEDAY, 1990])



Robert Kiyosaki expressed the same principle in one of the Rich Dad business schools, showing the hierarchy of the economic food chain:

You may notice that those who work for money are on the bottom of the food chain. They get only crumbs, after everyone else has taken the best returns. Also notice that the capitalists are at the top of the food chain. Everyone works for the capitalists. Capitalists fund all enterprises. The capitalists own and control the majority of the wealth. The biggest returns, the best leverage, and the greatest tax advantages go to the capitalists. The capitalists are also those who take the biggest risks. Still, given a choice, why would anyone want to remain an employee, rather than becoming a capitalist?

Working for money is an arduous way to move up the economic food chain. If you continue to work only for money you will never escape the trap of the rat race. What is the key to economic freedom? It is the ownership or control of

capital. If you want to be a capitalist instead of an employee, capital is the key. Capital is your taw. It empowers you to leverage and move ahead faster.

So how does someone who has no capital get started? Where do you go to get your first marble?

There are three basic ways:

- 1. Save it from your earnings
- 2. Borrow it from someone else
- 3. Trade ownership (equity) for capital

Let's look at each of these methods in more detail.

### SAVING

Accumulating seed capital by saving money is the long, hard way to get your taw, but it has been proven viable by fledgling capitalists since ancient times. In his classic book *The Richest Man in Babylon*, George S. Clason shares a fable that clearly shows how one can go from the Rich Dad E quadrant (employee) to the S quadrant (specialist/self-employed), and even to the I quadrant (investor), by frugality and sacrifice. In America and other capitalist countries, immigrants prove over and over again that by working hard—sometimes even for subsistence wages—and by saving part of what they earn, individuals or families can rise quickly to capital ownership and wealth. Setting aside a portion of one's labor to accumulate an initial capital stake is within everyone's reach, just as I employed my own labor to dig in the dirt until I found my first marble. However, no matter how much capital you acquire by your own labor, your earnings will always be limited by the hours you can spend at work. Using only the capital you can save from your own earnings means that you will be severely restricted in growth and income.



FIGURE 7.2 Rich Dad CASHFLOW® Ouadrant

# **BORROWING**

Back in fourth grade, I may have been able to get into a game of marbles sooner if I had thought to borrow a taw from someone else. But how would I have repaid the debt if I had lost? These are the kinds of risks we must consider when borrowing capital as well. As my grandpa Palmer used to say, "Any damn fool can run into debt, but everyone will crawl out!" In other words, it is easy to go into debt, but not usually so easy to get back out. Borrowing money has consequences, and it is wise to fully consider those consequences before signing for the debt. Under most market conditions, borrowing money is relatively easy for strong investors with viable collateral. Paying it back as agreed will determine the true nature of your character and business skills. If you become good at taking care of Other People's Money (OPM), you will likely have plenty of capital with which to pursue your investment opportunities.

# TIP Bad deals chase the money, while the money chases good ones.

The term OPM has become a popular acronym for the concept of raising capital. OPM can refer to borrowed capital as well as equity capital. It is sometimes spoken of with reckless abandon, as though getting others to back your idea is as easy as asking. As simple as some might make it appear, there are proven guidelines and important legalities for qualifying yourself and your project to attract the capital of others. I have often heard this said by lenders: "Bad deals chase the money, while the money chases good ones." In the end, how successful you are at borrowing will be largely determined by the answers to these two questions:

- 1. How viable is the opportunity?
- 2. How clear, concise, complete, compelling, and convincing is the communication contained in your loan package?

Let's consider these questions one at a time.

#### VIABLE OPPORTUNITY

First and foremost, what you propose must be viable—it must make sense. How do we define a viable opportunity? It is something that the average lender could look at and say, "Wow, I believe that will work." The projections of profit are based on reasonably probable outcomes, not on pie-in-the-sky dreams. The assumptions that lead to the bottom line are in harmony with the way things

work in the real world. The outcome is not dependent upon anyone turning back the tides or walking on water or otherwise doing things that mere humans have never done before. More importantly, the lender must believe that *you* can do it. Just because Donald Trump did it doesn't mean the average Joe can pull it off. The outcome must be highly likely, given the skills, experience, and resources of your team. Above all, it must be economic, which means it must make money. Why else would a lender risk capital on your idea?

#### LOAN PACKAGE

Two of our companies do real estate lending. As lenders, we see and hear dozens of loan requests each week. Not long ago I received an e-mail from a would-be borrower that consisted of merely six line items, each with a large number at the end of the line, all totaling \$2.44 million. There was nothing else in the email. No borrower information, no outline of the ownership entity, no information about the structure of the proposed loan, no indication of the value of the properties that were to be pledged as collateral. Frankly, such a proposal is an insult to a lender. Underwriters rarely have enough time to sort through the mountains of paper and electronic packages that end up on their desks each day. To have borrowers suppose that, as a lender, I am going to hold their hand, do their work for them, beg for the documents that are needed to underwrite the loan, or spend hours on the phone with them, educating them in the business of borrowing, communicates to me only how naïve, or perhaps lazy, the borrower must be. We do not risk our capital on naïve or lazy people. We prefer hardworking, well-informed, and experienced borrowers. They have a better track record of paying us back. To avoid making a complete fool of yourself, wasting everyone's time, and killing your chances of getting a loan, take the time to compile a complete and easy-to-read loan package. In other words, be prepared!

#### HOW TO PREPARE A LOAN PACKAGE

At a minimum, a good commercial real estate loan package includes the following twelve items:

- **1.A brief Executive Summary:** This is a one-page concise summary of the loan request in outline form. An executive summary typically includes:
  - a. Name and contact information of the borrower;
  - b. A description of the collateral property (address, type, age);
  - c. The requested loan amount; and

- d. The proposed terms of the loan (loan to value, interest rate, maturity date, and balloon or call date, if any).
- **2.A Table of Contents for the remainder of the package:** This allows the Lender to quickly and conveniently find any information that may be of interest without reading the entire binder. It is also in your best interest to insert tabs at the front of each section to make the package easy to navigate. The more convenient it is to access the information, the more likely it is that your loan proposal will receive full consideration.
- **3. Maps:** Include in the map section a state map, a city map, and a plat map of the subject property/site.
- **4. Photos:** Include a small group of pictures that give a good idea of the property, its condition, and a sense of the neighborhood.
- **5. Appraisal:** If you've had a professional appraisal done on the property, include the full document, or at a minimum, the summary pages. If there is no appraisal, provide some estimation of value, based on cost, comparative market analysis, or a list of comparable sales in the marketplace.
- **6. Environmental Study:** Because environmental contamination is almost always an automatic deal killer, it is in your best interest to pay for a Phase One Environmental Report and include it in the package. Such reports are compiled by environmental engineering firms. The only exception may be when the property is known to have had zero exposure to contaminants, such as might likely be the case with raw farm land or mountaintop property.
- **7.Operating Statement and/or Projections ("Pro forma"):** The operating statement sets forth the historic annual income and expenses on the property, usually for the past two to three years. This is one of the most important parts of the package so take extra care to make sure you compile and report this information accurately. Perhaps nothing will destroy the credibility of your proposal faster than a misstatement of the income or expenses on the property. The Pro forma is a projection of future income and expenses related to the property. An inaccurate or incomplete Pro forma is evidence that you, the borrower, have not entirely thought through the financial future of the project. That will likely result in the loan being declined.
- **8. Borrower Financial Information and Credit:** This section will typically include the balance sheets and income statements on you, the borrower, and Guarantors, as well as tax returns for the prior two years. Each borrower and Guarantor will likely be required to submit a credit report or allow the lender to pull one.

**9. Management Experience:** Make sure that you have a person on your team with the experience to manage the kind of project you are proposing. Include in the loan package a copy of his or her résumé or professional qualifications and experience.

- **10.Use of Funds Statement:** The use of funds statement is a one-page (or less) description of how you will use the borrowed funds. If the proposed loan is intended to be a purchase money mortgage, which is a term used to describe any mortgage that is taken out to pay for a property at the time of purchase, also include a statement of the source of the down payment.
- **11. Title Report:** Provide a title report on the property from a local title company. Such a report is generally called a PR (Preliminary Report) or a Title Commitment.
- **12.Ask in advance about any submission guidelines** your lender might have and if he would prefer to have you submit your package electronically or in hard copy.

Perhaps most importantly, once your loan is approved and closed, pay it back on time. Nothing will enhance your status with lenders or do more to encourage additional funding of your investments than precise performance on your part. I relish the comment Lee Iacocca made when he was chairman of Chrysler Corporation. He said, "We borrow money the old-fashioned way; we pay it back."

# **EQUITY**

Raising equity capital is another matter altogether. First of all, there are very stringent securities laws that govern the raising of capital. *Do not* start soliciting funds for your business without consulting a good lawyer to make sure you are within legal guidelines. The penalties for breaking securities laws can be severe.

Whereas lenders primarily look at collateral values, cash flows, and the strength of the borrower to repay his loans, venture capitalists who may consider investing in your enterprise additionally look to management expertise and a solid business plan. Raising capital for real estate can take on elements of both borrowing and venture capital. When others approach me to be their potential joint venture partner, I want to see all of the information contained in the loan packaging above. Additionally, I must also be satisfied concerning the following:

- Who is providing what to the venture? A real estate investment is made up of two basic parts: money and management. Who will provide the money and in what increments? And who will do the work of managing the project? Some investments require more money than work, and some require more work than money. Our companies generally negotiate to provide debt or equity. We may also sometimes choose to structure a combination of both. As equity investors, or venture capitalists, we will require our potential partners to answer these questions:
- How much capital are we being asked to risk?
- For how long will it be at risk?
- Will our rate of return be based on an interest rate paid periodically, with an
  equity kicker in the end, or will it be based solely on the upside equity and
  cash flow?
- What management skills are required to protect the capital and deliver the projected returns?
- Does anyone on the team possess these skills or will they be contracted from outside of the ownership group?
- How much of our time and expertise will be required?
- How will those who contribute their time to the project be compensated? Will they receive money or additional equity in the property?
- What is the order of priority for each team member in the disbursement of funds? Most of the time, a venture is structured to first pay expenses, including interest and personnel costs; second, the costs of sale; third, a payment of the remaining principal balance on the debt; fourth, a return of the initial joint venture (equity) capital; and finally, the disbursement of profits to each partner at the pre-agreed percentages. As sponsors of an opportunity, we sometimes agree to disburse profits to our money partners as a first priority, until they have achieved a predetermined rate of return, with remaining profits going to ourselves or to the group at large.

# A WORD ABOUT LEGAL COMPLIANCE

I have learned just enough about securities laws to know that they are complicated, diverse, and generally unforgiving. Inasmuch as I am not qualified or willing to give anyone legal advice, the only guidance I will venture to suggest is this: Make sure you get competent legal counsel if you are going to ask anyone else to participate in your projects with you. Do not underestimate the seriousness of even unintentional violations of securities regulations. The Securities

and Exchange Commission (SEC) is the regulator of securities issues on the federal level in the United States. Each state also has wide-ranging, and sometimes peculiar regulations for the issuance and governance of securities within its respective boundaries. You are well advised to stay in compliance with the rules and regulations they administer, when your venture falls within the definition of a securities transaction.

# A WORD ABOUT ENTITY STRUCTURE

It is critical to consider what legal structure will best serve the ownership group and its purposes. Will it be a corporation, a general partnership, a limited partnership, or a limited liability company? The structure chosen is more important than it may appear on the surface, especially when the tax position of each investor is taken into consideration. Once again, seek competent legal advice in forming the entity that will own and manage the investment. Garrett Sutton's chapter in this book is a great source of information, as is Garrett himself.

If I had been more astute at age ten, perhaps I could have convinced another player to spot me some marbles from his bag, with an agreement to share my winnings with him. In the end, I may have had fewer marbles, or I may have had more. My treasure would clearly have been reduced by the profits I shared with my partner, while on the other hand, getting in the game earlier may have resulted in more winnings over a longer period of time. You will face similar decisions as you decide how you will raise capital.

Regardless of which method you use to capitalize your investments—saving, borrowing, or equity—please consider the following perspective on money. If you use your own capital, it is probably painfully clear that it represents months, perhaps years, of work, sacrifice, and discipline on your part. Until we have a grubstake of our own we are stuck in the rat race. As employees, we trade our time for money. Our time is largely someone else's capital as long as we are stuck in the E quadrant.

In the end, the time we spend on this planet equals life. Most people would agree that a human life is sacred and carries a higher value than almost anything else on earth. Since we trade our time—our very lives—for money or capital, I conclude that capital equals life. If that is the case, then capital, like life, is sacred and should be treated as such.

How much different would the annals of business history read if executives regarded Other People's Money as a sacred trust, akin to life itself? When an investor has worked all of his or her life to accumulate capital, then invests in a venture that is mismanaged or illegally operated and the capital is lost, a very real part of that investor's life is destroyed. For the elderly, in particular, the hours, days, weeks, and years are irreplaceable. Risking your own marbles, your own time, your own life capital, is one thing. Taking upon yourself the moral responsibility of safeguarding someone else's capital is another. I encourage you to approach the use of OPM with this kind of serious moral grounding. There is nothing else you can do that will have a more positive influence on your success. If you conduct yourself with integrity not only in word, but in deed, and keep the capital entrusted to you secure and productive, a time will soon come when you will likely have more capital than you can put to use. As suggested earlier in this chapter, the money will begin to chase you, which is perhaps a crude way of saying that as you respect capital, you will attract capital.

Think of all the capital that exists in the world. Land, minerals, timber, plants, animals, fish, and even some insects and reptiles have capital value. In addition, tools, equipment, machinery, processes, intangibles (such as intellectual assets like software and know-how), and all forms of money and securities represent capital. Various forms of naturally occurring energy, such as solar, wind, tidal, gravitational, geothermal, human labor, and animal labor (horsepower) constitute capital as well.

The reason I ask you to consider this enormous supply of capital is to empower you to overcome any thoughts of scarcity. The more we need the money, the less likely we are to believe that it exists in abundance. Under such circumstances, fear overpowers faith that money is available in ample supply.

# Even in difficult economic times, capital is rarely destroyed. It only changes hands or changes forms.

Consider how capital flows around the world. It is mind-boggling to ponder the number of individual transactions that take place every day. From the child buying penny candy at the grocery store, to international banks moving mountains of money, to balancing government currency accounts, there are billions of individual capital flows that take place every day. In its most basic definition, capital is either energy or a symbol of energy. Capital is the energy that flows through each economic transaction, not the money itself. The money is only a

symbol of the energy, the value, the increment of human life (time) that is inherent in the underlying asset, process, or function.

When we start to see these countless transactions as flows of economic energy, having real value, instead of as merely the exchange of money, the true nature of capital is revealed. It is not in scarce supply. It is, in fact, infinitely abundant. It is not all locked up in vaults where you cannot get to it. You already possess a great deal of it in your time, your talent, your knowledge, and in your ability to start where you are to increase your stock of capital. One buried marble properly played soon becomes a bag of marbles and perhaps even a barrel. You need not wait for anyone else to begin growing your capital. You already have the power to start where you are to increase your holdings.

What, then, is the trigger that causes capital to flow in each of these individual transactions? I believe it is human emotion that drives each exchange. Commerce is driven by emotions such as need, greed, desire, trust, or confidence. Someone once told me that "emotion" is energy in motion. See if this is true by considering the following: If a person needs an expensive operation to preserve health and life, he will do all in his power to gather the money to pay for it. If someone is hungry, he will move what capital he has to someone who has food for sale. If I believe you can teach me something of value, I may direct some of my personal resources to you for books or seminars or personal coaching. If you decide to visit your grandma in a distant place, you will most likely pay for transportation to get from where you are to where you want to go. Notice how in each of these examples the influence of human desires causes the economic energy (money) to move.

My family once took a chartered bus trip across the United States. As I sat on the bus, gazing out the window, I came to a profound realization. Somewhere in the middle of Nebraska, while seeing farm after farm and wondering about the people who lived on each one, it struck me. I imagined a couple of people living in each farmhouse who had fallen in love and married. Their love brought children into the family. Every day they worked the farm to provide for their loved ones. It was then that I suspected the lyrics to the old song that my dad sang to my mother were true, "Love Makes the World Go'Round." I realized in that moment that the economy was actually the energy of human love and other human desires that spur us to creation and consumption of various kinds.

As we continued down Interstate 80 on the same bus, I noticed all the trucks passing by me in both directions, carrying the freight produced in the factories and foundries of America. It was then that I first knew that all would be well and that the economy would go on because people would keep falling in love,

keep having children, and keep working hard to give them a good life. The trucks would keep running, and capital would continue to be exchanged in countless daily transactions that support the needs and desires of human beings. No force on earth, no government blunder, could bring the real economy to a halt. It was energy in motion and would remain in motion as long as individual human beings had any desires for a better life.

So, since capital exists in abundance all around you, how do you cause it to move from wherever it is now to where you want it to be?

- 1. First, establish the mind-set of abundance. Ask yourself if you are operating from fear or from trust, from doubt or from confidence. Be constantly mindful that there is no shortage of capital and that it is eager to flow to you, if you do what is necessary to attract it and safeguard it. A dear friend of mine shared with me that her family loves blueberries. She had the feeling blueberries were scarce because they were quite expensive at the grocery store. One day she had the chance to take her boys to the country and pick blueberries on a farm. For the same price she paid for a small box at the store, she could buy two big flats from the farmer, and he let them eat all they wanted while they picked. She realized that blueberries were in abundant supply once she had a change of perspective.
- **2. Qualify yourself to attract capital flows.** Make a conscious choice to adopt an energy within and around yourself that is harmonious with the energy of the capital you wish to attract. What kind of energy attracts capital? Read on!
- 3. Practice full accountability. Take the committed stand that Gene Kranz, Apollo 13 mission control director (played by the actor Ed Harris in the movie) took during that fated mission. If you saw the movie, you may remember that there was an explosion that damaged the command module while on its journey to the moon, threatening its ability to return to earth. The astronauts had to extend their supplies of oxygen and electricity to survive. On the ground in Houston, Kranz pulled his team together and declared, "We never lost an American in space. We're sure as hell not going to lose one on my watch. Failure is not an option." He demanded that his engineers find a way to bring the crew home safely, using only the resources the astronauts had on board. Capital rushes toward that kind of commitment because complete accountability inspires confidence, creativity, and can-do attitudes. To the total extent of your ability and capacity take personal responsibility to make sure that no one ever loses a nickel on your watch.
- **4. Work with integrity.** To me, the meaning of integrity is clear. It is simply to do what you say you will do, when you say you will do it, and to tell the truth

in all things and under all conditions. Integrity is what integrity does. Being reliable will set you apart from most of your competition. People want to do business with those who are dependable.

- **5. Disclose.** Provide your potential lenders or investors with all of the information you would want to know if you were in their shoes and were considering placing capital with you.
- **6. Establish the habit of over-communicating.** Keep your lenders and investors constantly informed of important details. This attention shows respect and accountability.
- **7. Prepare yourself to attract capital flows.** You will notice I differentiate between qualification and preparation. Qualification is about energy, competency and your state of being. Preparation is the act of taking care of the mechanics and the details, where the rubber meets the road. My experience tells me these are the key areas of preparation.
- **8. Know your business.** Know a good deal from a bad one. Drive yourself to constantly study and stay abreast of the real estate industry. What are the trends in financing, demographics, product types, customer preferences, building materials and methods, technology, municipal codes, taxation, regulations, and risk management, to name but a few.
- **9. Write a business plan.** Create a comprehensive plan that fully explores the risks and responses that will be required to generate a profit.
- 10. Have multiple exit strategies. Do you have enough confidence in your proposed investment, based on solid economic principles and potentially changing conditions, to absolutely believe that you can achieve the projected results? Have you run different scenarios? Do you have multiple exit strategies? If the worst happens, how will you protect the capital that your investors have entrusted to you?
- 11. Define and staff up to provide core competencies. Do you, or does your team, have the skills, the core competencies, needed to fully execute your business plan? If something is lacking, are you realistically addressing it? How will you compensate for the weakness? Will you hire someone with that skill? Will you take on another partner who has the talent? Just imagine trying to drive your car with one flat tire! Your business won't run smoothly if there is a "flat" on the team. An abundance of talent will overcome a multitude of challenges.
- **12. Develop a stellar track record.** Protect your reputation by over-performing. If you are just starting out and have no track record, be honest about it, and clearly communicate to potential lenders and investors that you are aware of your lack of experience. Be prepared to show them how you will deal with

any shortfall in your experience. Remember, experience and expertise can be hired, too. Robert Kiyosaki continually emphasizes that he isn't the smartest guy in every situation, so he surrounds himself with those who understand certain things better than he does. I can't think of a time that I was unable to find the talent I needed. People of extreme capability love the game and are usually eager to play with a quality team, even if it is their experience the team must rely upon.

**13. Take care of business.** It has been my experience that my JOB ONE is to fully focus on whatever business I am operating. Businesses don't run themselves. Running a viable business requires the best energy and efforts of the team. Rich rewards are in store for those who give their all to protect business operations and to provide all it takes to prosper and turn a profit.

# PROTECT-PROVIDE-PROSPER-PROFIT

When a business does well, everyone wants to be a part of it. Wall Street clamors to buy shares in any enterprise that is producing a healthy return on investment. On the other hand, you have likely seen the statistics that suggest as many as 90 percent of small businesses fail within the first five years. People and companies squander billions of dollars in investment capital on poor business investments. If you want to attract capital to your business, make your business work. Make it profitable. Infuse it with passion and the prospect of continued success. People invest in real estate ventures to make money. If you develop a proven talent for generating solid returns and offer such an opportunity to others with proper disclosures, they will naturally want to be a part of your enterprise.

As you attract the capital of others, no matter how small-scale at first, and take exquisite care of that capital, your investors will spread the word. Others will be knocking on your door to become part of a good thing. It is almost as if the only thing you need to do is to prove your ability to run your company honorably and profitably. If you do that in the face of the corporate corruption that seems to be more and more prevalent, capital will seek a home in your enterprise. However, remember that even when potential investors come to you through referrals, you still have the same responsibility to provide all of the disclosures required by law.

I know these principles work because I applied them to build my own group of companies from zero to millions in assets over a sixteen-year period. What I am sharing with you I have learned from firsthand experience. Business school baloney would have you believe that there is some magical formula, some sci-

entific certainty that makes success in business predictable and fail-safe. Non-sense. There is much value in the average college curriculum, but it is mostly theory. A college degree is the beginning of the journey, not the end. A diploma is only a way of qualifying yourself for a position on a team in the real world where you will work for money.

It is no mistake that the metaphor of war is so often chosen to describe the dynamics of business. Once graduation is over, every student must meet the competition on the corporate battlefield. Out there, no one is taken prisoner. Economically speaking, everyone lives or dies by his own ability to recognize the opportunity, strategize the attack, and execute the plan under the everchanging conditions of battle. When I started the company National Note in December of 1992, my vision for it was very different than it is today. I originally intended to broker notes to institutional buyers for a commission. That put me squarely in the "S" corner of the Rich Dad CASHFLOW Quadrant. I soon found that many institutional note buyers were often too subjective and sometimes even fickle, I tired of seeing perfectly good proposals turned down for reasons that seemed capricious to me.

With IRA funds of my own and limited money from family, friends, and clients I had known for years, I started buying the notes myself with private capital. I soon realized that I was building assets and equity in my company at a rather rapid rate. My balance sheet was improving dramatically from year-to-year. It wasn't until I read Robert Kiyosaki's book, *The CASHFLOW Quadrant*, that I realized I had become an investor ("I" quadrant), instead of merely self-employed ("S" quadrant).

Years later, while teaching a seminar with Robert, I was stunned to learn that the rapid growth of my company was primarily because I had inadvertently managed to structure it in harmony with the Rich Dad philosophy. Not being sophisticated in any sense of the word, I simply kept my head down and focused on managing my business as best I knew how. Others came to me with various ideas and wanted to be part of National Note. Rather than share equity, I joint-ventured new business opportunities with a few of the best people. These enterprises, funded by National Note, prospered because of my partners' talents and National Note's capital. I split profits with my partners at pre-agreed percentages, as the companies grow and prosper.

Somewhere along the way, something phenomenal started to happen. Those to whom we had been faithfully sending checks each month, with never a delinquency, began to tell their family and friends about us. Our business has grown every year for the past sixteen years and is ten times larger today than it was

four years ago. We simply "stuck to our knitting," as the saying goes, and managed the company in such a way as to make it stronger and stronger to assure the safety of the capital entrusted to us.

What is the key to such growth? The very principles I am sharing with you now. By focusing on acquiring quality assets, running our business, telling the truth, making the required disclosures, under-promising, and over-performing, capital continues to be available to our companies.

From among the people who do business with us today, there are dozens of inspiring personal stories of how debts were liquidated, stock market losses recovered, retirements funded, tuition paid, and moms who quit work to stay at home with their babies. These private victories were possible because of the careful deployment of their capital in real estate and real estate paper. For me, seeing our clients achieve such milestones is the most rewarding aspect of being a capitalist.

There is no way I could have known when I was ten years old how important that white marble would become to me. I trust you now understand why I keep a jar of marbles in my office. Growing a business does not need to be difficult or highly technical. By gaining some proficiency in the practice of capitalism, just like learning to shoot marbles, you, too, can build a machine that will crank out profits for you and those who are fortunate enough to be in business with you.

There is no need to gamble or speculate, as so many do when investing. Find a simple system that works, and work it! Attend to your game of marbles. Pick your matches (investments) carefully, and celebrate as treasure fills first a bag, then a barrel, and perhaps even a bank vault. I am astonished at how far our companies have come. What a fabulous experience it is to be a capitalist! What a ride it has been! What a joy it is to look back and relish the journey and to look ahead with eager anticipation of an exciting future!

Now, could it be your turn? Where will you find your "taw"? When will you enter your first game? How long will it take you to acquire more marbles than you ever dreamed possible? Those questions are yours to answer, and the journey ahead is yours to begin. Good luck!

# WAYS TO LEARN MORE

www.waynelpalmer.com www.nce1031.com A soon-to-be published book on real estate formulas, by Wayne Palmer



**Wayne Palmer** is widely regarded as a master in the creative structuring of real estate acquisitions and financing, using notes and other forms of real estate paper, together with 1031 Equity Marketing formulas. His skills come from thirty years of daily practice of his trade, as the owner and manager of National Note of Utah, LC and several other companies. He has been involved in real estate development since 1978, in Utah, Idaho,

Arizona, Hawai'i, and Minnesota. By way of industry credentials, Wayne is a Licensed Principal Real Estate Broker, a Certified Real Estate Note Appraiser, a Certified Cash Flow Master Broker, a Licensed Continuing Education Provider, and holds the Equity Marketing Specialist (EMS) designation with the National Council of Exchangors.

8 Bernie BAYS

# How to Avoid and Handle Real Estate Disputes

Bernie Bays has been a friend of mine since the mid-1970s. He is also a fellow marine and rugby team member. If you go over his record, you can tell he is no ordinary marine, but a Force Recon Marine, the toughest of the tough. He is also no ordinary rugby player, playing for USC and for Stanford University on a national championship team. Small wonder he is such a smart and respected real estate attorney.

When I first started out in real estate, my deals were small, and I thought I did not need an attorney. Being naïve, I thought a real estate broker and a good appraiser were enough. On my first investment property—a small one bedroom, one bath condo on the island of Maui—my little dream bubble was popped. A few months after acquiring the property and putting a tenant in it, netting me a whopping \$25 a month, the septic system in the condominium complex burst and flooded the apartment. The apartment went empty, I began to lose money, the homeowners told me the septic damage to my unit was my problem, not theirs. My first asset became a liability, and I learned a priceless but expensive lesson about real estate. Hire an attorney before you invest, not after.

Real estate is more than dirt, sticks, bricks, financing, and tenants. Real estate is also law, agreements, boundaries, and disputes. This is why Bernie Bays is not only a friend; he is the real estate attorney I call before investing in Hawai'i.

-Robert Kiyosaki

One unfortunate reality of real estate deals today is that there is always the possibility that you can become involved in a dispute with other participants during the making of the deal. These participants can include sellers, lenders, construction and planning professionals, construction contractors, and buyers. Success in real estate means not only being great at picking properties, managing them well, and eventually selling at the right time, it also means knowing how to minimize the risk of becoming involved in a protracted dispute.

I have been representing clients involved in real estate-related disputes for more than thirty-eight years. During that time, I have observed that some participants in real estate deals are constantly involved in disputes. Others rarely get into disputes and when they do, they usually manage to resolve them relatively quickly. What's the difference between these two groups of people: the ones who seem to get into dispute after dispute and the ones who seldom do? How can you minimize your chances of being involved in a dispute?

Make no mistake about it. Disputes in real estate deals can spoil your party by diverting time, money, other resources, and, most importantly, emotional energy from what you are trying to achieve: a successful real estate deal. There are admittedly a few perverse individuals who occasionally come out ahead by picking fights in a real estate deal. And there are a few people who thrive on the negative emotional energy of disputes, even though they may not really come out ahead. You want to avoid these people in your real estate deals. But it's not always about the people. Sometimes it's the kind of real estate deals that are prone to disputes and you want to avoid those as well.

Disputes in real estate deals can spoil your party by diverting time, money, other resources, and, most importantly, emotional energy from what you are trying to achieve: a successful real estate deal.

My objective here is to give you some simple guidelines so you can reduce your chances of becoming involved in a real estate dispute. I also want to give you some suggestions for how best to handle the disputes that you cannot avoid.

# How to Avoid Disputes

The best defense against a dispute is to avoid the dispute altogether. Here's my list of how to keep yourself out of trouble.

### WORK WITH A GOOD, EXPERIENCED BROKER

Always work with your own real estate broker on a real estate deal. Do not just work with the seller's real estate broker when you are buying a property. You want to select a broker who has the experience and good sense to look out for your interests rather than simply pushing you to close the deal at hand in order to get a commission. You want a broker who is in it for the long term and knows that there will be other deals to do with you if this one does not work out. You want a trusted broker who will advise you to walk away from the deal if that is the best thing for you to do under the circumstances.

I recently concluded a case for a client who had purchased a development property through the listing broker without using his own broker. My client initially told the broker that he could not buy the property because of the three-unit affordable housing requirement. The broker told my client that if my client would sell him three of the lots in the proposed subdivision at a reduced price, he would construct the affordable housing on the three lots and satisfy the requirement. My client allowed the broker's lawyer to draft the agreement regarding the three lots and proceeded with the purchase of the property. He did not have his own lawyer review the agreement, but instead just trusted the seller's broker. After my client purchased the property, he discovered that the affordable housing requirement for the project was actually five units, not three. Even more shocking, the broker said that he was not obligated to build *any* affordable housing at the site. "That was just something we discussed that I might do if it worked out," the broker said.

The broker then demanded that my client convey the three lots to him at the reduced price and threatened to sue. When my client came to me, we discovered that the agreement drafted by the broker's attorney provided for a sale of the lots to the broker at a reduced price, but said nothing about building the affordable housing.

My client did not have a legal leg to stand on. We were finally able to settle the case by conveying only two of the three lots to the broker. My client was left to satisfy the five-unit affordable housing requirement on his other lots. This case demonstrates how dangerous it is not to have your own broker representing you in a real estate transaction. It also demonstrates how dangerous it is not to have your own lawyer representing you in documenting your agreements, which is what the next section is about.

Do not just work with the seller's real estate broker when you are buying a property. You want a trusted broker who will advise you to walk away from the deal if that is the best thing for you to do.

# CONSULT WITH A GOOD, EXPERIENCED LAWYER EARLY AND OFTEN

I was giving a speech a few months ago to a group of real estate developers and joked that in real estate deals you should get a lawyer involved "early and often." I was joking, but there is a good deal of truth in what I said. The truth here is that an ounce of prevention in lawyer time spent drafting the deal contracts is worth a pound of cure in the form of costly litigation. So spend a little money on lawyers in the beginning to get clear contracts that protect your interests. It may save you a fortune in litigation costs later on. These are my suggestions to get the most value from your lawyer in a real estate deal:

- Find an experienced real estate attorney you trust and can afford.
- Keep him or her up to speed on pending transactions and request advice early and often.
- Specifically, have your lawyer involved in the preparation of any term sheets or letters of intent, even though they may be nonbinding. This is usually when the buyer and the seller agree upon important deal points that are difficult to change later on.
- Have your lawyer prepare any binding contracts.
- Do not try to save money by allowing the lawyer on the other side to prepare the first draft of the contracts. It is better to spend the money to have your lawyer prepare the first draft. It is often difficult to change a contract drafted by the other side. Once they have prepared and approved it, they tend to become wedded to it.
- Involve your lawyer in your due diligence process for any property you are buying. Skimping on legal due diligence to save money is a bad idea, a false economy. If a property is worth putting under contract, then it is worth spending the money on a thorough due diligence including legal.

The truth here is that an ounce of prevention in lawyer time spent drafting the deal contracts is worth a pound of cure in the form of costly litigation.

#### INSIST ON CLEAR CONTRACTS THAT PROTECT YOUR INTERESTS

I handle real estate litigation that results when real estate deals go bad. Often these cases result from poorly drafted contracts that do not do a good job of protecting the legitimate interests of the parties. For example, I have had two cases in the last year or so where, believe it or not, the contracts really did not require one of the parties to follow through on his commitments to complete the real estate projects that were the subject of those contracts. Clearly the intent of the parties was to execute contracts that were binding, but the contracts

they signed did not effectively do the job. In one case, the party financing the development just refused to proceed with the project, even though the market was good and the project would have been profitable. Unfortunately, the contracts did not explicitly require the investor to proceed. The developers had allowed the investor's lawyer to prepare the agreements without hiring their own lawyer, which turned out to be a very costly mistake.

In the other case, the investors gave the developer the money he said he needed to complete the development. Unfortunately the contracts did not really obligate him to finish the project, and the contracts also prevented the investors from replacing the developer, even if he completely failed to finish the project. The lesson here is to insist on clear contracts that obligate the parties to do what they have agreed to do and to have a lawyer represent you who is looking out for your interests and protecting your rights.

You are entitled to contracts that spell out precisely what you expect to happen in the real estate deal; contracts that reduce the uncertainty and keep ambiguity to a minimum. You also want to make absolutely sure the other parties are required to do exactly what you expect them to do when you expect them to do it. Spell out the consequences if the other parties do not do what you expect them to do. By the same token, you also want to know what the consequences will be if you do not or cannot uphold your side of the agreement. A good lawyer can help you define and limit your downside as much as possible in those situations. Later we'll talk about limiting remedies in more detail, but here's some legal advice: If you are not sure you can perform under the terms of the contract, then you should not sign it.

Beyond these words of wisdom, take the time to read and understand the contracts you are going to sign. In doing so, your real estate broker and your lawyer can give you all the help you need. Let them help you identify any risks that others will not perform or that you cannot perform, and make the necessary changes to fix the problems. Don't hesitate to have things explained again if you do not understand. And don't worry about looking stupid. The more you understand, the smarter you will get. The stupid thing is to sign a contract you really do not understand.

You are entitled to contracts that spell out precisely what you expect to happen in the real estate deal; contracts that reduce the uncertainty and keep ambiguity to a minimum. You also want to make absolutely sure the other parties are required to do exactly what you expect them to do when you expect them to do it.

### CAREFULLY SPECIFY AND LIMIT REMEDIES IN THE CONTRACT

Much of the uncertainty regarding real estate contracts can be eliminated by clearly specifying remedies. For example, real estate contracts often provide that the seller's only remedy if the buyer defaults is to keep the buyer's deposit. On the other hand, if you are a seller, you want to limit the buyer's remedy to just getting the deposit back and you want to specifically preclude the buyer from getting what is called "specific performance."

"Specific performance" is an equitable remedy that gives the buyer the right to legally compel the seller to sell the property to the buyer upon the terms in the contract. If the buyer is arguably entitled to specific performance, the buyer may have the ability to tie up the seller's property in court for years while the parties litigate their respective obligations under the contract and who did what. This could effectively give the buyer an option on the seller's property for years with only the deposit at risk. This is not where you want to be if you are a seller. If you cannot completely negotiate out specific performance, you want to limit the situations where the buyer is entitled to seek specific performance as much as possible.

"Specific performance" is an equitable remedy that gives the buyer the right to legally compel the seller to sell the property to the buyer upon the terms in the contract. As a seller, if you cannot completely negotiate out specific performance, you want to limit it as much as possible.

Let me share with you a story of how powerful specific performance can be. I represented a large hotel chain in litigation that resulted from the failed sale of a trophy resort hotel in Honolulu. The buyer had failed to perform according to the exact terms of the contract, so my client finally canceled the deal and kept the buyer's \$1 million deposit. The buyer had also spent more than \$200,000 on a lengthy due diligence before my client canceled the contract. Had I been involved earlier, I would have recommended that my client give the buyer more time to perform and would have carefully positioned the buyer before canceling. But by the time the case got to me, the contract had been canceled, and the buyer had sued. We asked the court for summary judgment without a trial based upon the fact that the buyer had not met the time deadlines provided for in the contract. We got lucky and the federal court gave us summary judgment against the buyer.

After the hearing, I advised the top management of the hotel chain that we had been very lucky to get summary judgment, and that the court's decision

might be reversed on appeal. I told them that they did not want a premier hotel tied up for years by the buyer's potential right to specific performance while the appeal got resolved. I recommended that they use this opportunity to settle with the buyer by returning some of the deposit. But warmed by the glow of victory, they refused to offer the buyer anything, and I was reprimanded by a senior partner for spoiling our victory with my dismal predictions about an appeal.

To make a long story short, I left the firm with some of my colleagues to form our own firm, and someone else handled the appeal. Years later, after the hotel had increased 50 percent in value, the appeals court ruled that the buyer should be allowed to proceed with the purchase of the hotel at the original price with full credit for the deposit the seller had retained.

# **TIP** Here are some words of experience:

- Limit the buyer's right to specific performance whenever possible
- Always try to resolve the dispute instead of rolling the dice in litigation

In that case, the seller's failure to limit specific performance and insistence on keeping the buyer's \$1 million tied up a premier hotel for years and resulted in the sale of an \$80 million hotel for \$55 million. Not a good outcome!

#### AVOID PROBLEM PEOPLE

Do not do real estate deals with people who are likely to be trouble down the road. Some people get into disputes with everyone. You want to do online litigation checks on people you are considering doing business with. If they have been involved in a lot of litigation you want to avoid them. This is also another good reason for you to avoid litigation; so that other people will not avoid doing business with you! Conversely, you want to do business with people who have a history and reputation for working things out when a real estate deal hits a rough spot. You want to have a mutual trust and respect for the other people involved in a real estate deal whenever possible, especially a real estate development project that will go on for several years.

# Do online litigation checks on people you are considering doing business with. Avoid litigation so people will do business with you!

Rough spots are sure to come up, and potential disagreements are certain to arise. You want to be involved with people who will work them out with you,

not make a mountain out of every molehill. The last thing you want is someone who will blow up your deal in litigation to prove they are right.

#### Avoid Problem Deals

Some deals are just more trouble than they are worth. Some deals get more complicated, involved, and difficult as they progress. And the more complicated and difficult the deal becomes, the more likely there are to be disputes later on that will be difficult to resolve. So when the deal gets more and more difficult and the brain damage mounts, you need to ask: Is it worth it? Is this deal so good and so beneficial for you that it is worth the brain damage and risk that is inherent in complex, difficult deals? Some are worth it, and you may want to continue. Most are not, and you will be better off letting those go. Let someone else deal with all the headaches and problems if the potential benefit to you is really not worth the trouble. If the benefit is there and you decide to go ahead, then the help of a good lawyer and the need for clear contracts become doubly important. However, even a good lawyer can do only so much to overcome the risks inherent in a difficult deal.

TIP The more complicated and difficult the deal becomes, the more likely there are to be disputes later on—and problem people and problem deals often go hand in hand.

The purchase of a large ranch that I helped a friend put together several years ago was a deal that was just too difficult and complicated. A limited partnership owned the ranch and the general partner who originally formed the group that owned the ranch had sold his interest to a stranger who had gotten into litigation with the holder of the grazing license. In order to buy the ranch, my friend had to put together another partnership composed of some of the partners in the original partnership that owned the ranch and some new investor partners. We also had to get a federal farm loan, renegotiate the underlying ground lease to extend it to twenty-five years, settle the litigation between the general partner and the licensee, and resolve the disagreements among everyone as to how all this should be done. I was the person responsible for doing all of this. As I look back, the brain damage, work, and stress involved in trying to put this extremely complicated deal together clearly outweighed any gain. The deal finally collapsed of its own weight when the buyer went on a long-planned, month-long family vacation when the deal was supposed to close. Luckily, no one involved got sued; we just wasted a lot of time and money on a deal that was just too difficult and complicated.

Another point to consider is that problem people and problem deals often go hand in hand. Clear contracts can go only so far in controlling problem people in the context of a problem deal. The probability of serious disputes that will be difficult, if not impossible to resolve without litigation goes up exponentially. Some experienced real estate developers and investors would say that no deal is worth going through the brain damage, emotional drain, and risk of problem people and problem deals and would advise you to just walk away from them. I will just say that the problems will be more numerous and much worse than you expect so you need to be sure the deal is really worth it. A few deals are that good, but the vast majority are simply not worth it.

#### Do a Thorough Due Diligence, Including Legal Due Diligence

Due diligence is a period of time designated within a contract that allows a buyer to check out the property and the deal before committing to close. Usually the buyer's deposits are refundable until the buyer notifies the seller that the property and the deal are acceptable. At that point, the buyer's deposit "goes hard" (becomes nonrefundable) and the buyer is also usually required to increase the deposit so that the buyer will lose a substantial amount of money if the buyer fails to close. This nonrefundable deposit also gives the seller comfort that the deal will close.

If you are a buyer and you think a deal is worth doing, then it is worth spending the money to do a thorough due diligence, including careful legal due diligence.

If you are a buyer and you think a deal is worth doing, then it is worth spending the money to do a thorough due diligence, including careful *legal* due diligence. If the deal is big, then you need to spend a substantial amount of money to check it out carefully before you agree to close. Many disputes can be avoided if you check out the property and the deal very carefully before you commit to close. If you discover problems or issues at the due diligence stage, you can insist that the contract be amended to fairly deal with the problems you have discovered. If you need more time to complete your due diligence, show the seller the effort you are making and the money you are spending on the deal and ask for an extension of time. You will usually get it if the seller is convinced you are proceeding in good faith. But sometimes the seller won't feel that way.

I recently had a development property in escrow and delayed the legal due diligence to save money. I instead focused a lot of time and money on planning the proposed subdivision and locating an adequate water source for the property. When I finally started the legal due diligence, my lawyers discovered an unusual legal restriction that prevented us from developing the subdivision project we had planned for the property. As a result, all the money we had spent on engineering and land planning was completely wasted.

# **How to Avoid Real Estate Disputes**

Avoid disputes in your real estate deals by doing the following:

- · Work with a good, experienced broker.
- Consult with a good, experienced lawyer early and often.
- Insist on clear contracts that protect your interests.
- Carefully specify and limit remedies in the contract.
- Avoid problem people.
- · Avoid problem deals.
- Do a thorough due diligence, including legal due diligence.

# HOW TO HANDLE REAL ESTATE DISPUTES

Even if you follow the steps I have outlined above, no contract is perfect, and conditions may change in ways that may make the deal more difficult for one or more of the parties. As a result, disputes can arise, even when you have clear contracts with decent people: One party may also just want to try to improve the deal after it is agreed upon. So how do you handle the disagreements that do arise in your real estate deals? The simple answer is that you should always do your best to work it out. In doing this, you may want to consider the following suggestions:

# CONSULT WITH A GOOD, EXPERIENCED LITIGATION LAWYER TO AVOID LITIGATION

Strangely enough, a good litigation lawyer knows better than anyone that litigation in real estate deals seldom pays off and also knows the best ways to avoid it. While helping you avoid litigation, an experienced litigation lawyer can also put you in the best position possible if litigation cannot be avoided. He or she

can also make sure you do not give up the farm or get bullied by the other parties. There is usually some middle ground between getting pushed around and doing your part to resolve disagreements. A good lawyer can help you find that middle ground.

But here is a fair warning. Litigation lawyers make a lot more money by representing you in litigation than they do in helping you avoid it. Some do not have enough work and may have a financial self interest in prolonging your dispute, or even aggravating it. Some lawyers also are just enamored with the litigation process and get carried away with protecting your position to the point they lose sight of the real objective, which is resolving the dispute for you as quickly and cheaply as possible. You do not want these unbalanced lawyers representing you. You want lawyers helping you who have the experience and good judgment to strike the right balance between protecting your interests and resolving your dispute.

**TIP** Experience warning: Litigation lawyers make a lot more money by representing you in litigation than they do in helping you avoid it. Choose carefully.

# WHEN DISPUTES ARISE, DO WHATEVER YOU CAN TO WORK IT OUT

As I have said, disagreements may occur in real estate deals, even though you have had clear contracts prepared by a good lawyer. Generally, the more complicated the deal and the longer it lasts, the more likely there are to be disagreements. For example, a joint venture agreement to develop a planned community over a ten- to twenty-year period is almost certain to involve a number of disagreements, while the sale of a house in "as is condition" for cash to close in thirty days is much less likely to generate disagreements.

My advice is when disagreements arise, you should do your best to work out the disagreements as soon as possible. This can usually be done by respecting the other party's interests while protecting your own. There is no need to force the other party to live up to the letter of the contract if you can accommodate their legitimate interests without hurting yourself. You are almost always better off giving up a little ground, generating some good will, and resolving the disagreement before it becomes a serious dispute. Here are some suggestions:

 Respect the legitimate interests of the other party, and try to accommodate them whenever you can. There is usually a way to respect the other party's interests while protecting your own. For example, if you are selling a prop-

erty, and the buyer wants to extend due diligence for thirty days, figure out a way to do it, maybe by getting a cash payment. This point is demonstrated by a case I handled several years ago for a very wealthy client whose name some of you would recognize. He was buying a large oceanfront resort property for development, and the seller refused to extend the time for due diligence in a situation where it was reasonable to do so. The seller's refusal to extend due diligence and abrupt cancellation of the sale precipitated a lawsuit by my client that tied up the seller's property for years and eventually led the seller to sell the property to my client for about \$2 million less than the contract price, even though the real estate market had gone up. All this could have been avoided if the seller had just given my client a thirty-day extension for due diligence.

- Generate clear correspondence to the other side with the help of your lawyer. This will often help avoid litigation and, if not, this correspondence will be valuable evidence for you in any litigation.
- You can usually make substantial concessions to resolve disputes and avoid litigation and still come out way ahead. The cost of litigation is always higher than you expect. The case always costs more than you expect and there are hidden costs. The emotional cost of litigation can be overwhelming for many people and the lost time, energy, and opportunities can also be huge and may be more expensive than the direct costs of the lawyers and experts who participate in the case. The adage "avoid litigation at all costs" is only slightly off the mark.

**TIP** You are almost always better off giving up a little ground, generating some good will and resolving the disagreement before it becomes a serious dispute.

### TRY MEDIATION

When you have tried your best and have been unable to settle the dispute directly with the other party, you may want to try mediation. Mediation is an abbreviated dispute resolution process where an experienced professional helps the parties reach a voluntary settlement of their dispute.

A number of years ago when mediation was first used, it had a very high success rate, between 80 and 90 percent. In recent years, the success rate is much lower. Today, the mediation process is only as good as the mediator. Highly skilled, experienced mediators still maintain a high success ratio while less skilled mediators probably succeed in less than half their attempts. Mediation

can work when you select the right mediator, and that is probably the most important factor in a successful mediation.

The second most important factor is a mutual desire by the parties to resolve the dispute in the mediation. Mediations used to take place in one day, but today a good mediator may work for as long as one or two months, going back and forth with the parties to resolve a dispute. A good mediator will put in whatever effort it takes to succeed. I was the mediator appointed by the court to resolve a series of interrelated cases that were estimated to use up one year of court time if they were not settled. That mediation lasted several months before I succeeded, but it saved a fortune in lawyers' fees and court time. It was well worth the effort I put into it.

# Mediation can work when you select the right mediator and when there is a mutual desire by the parties to resolve the dispute.

Another way to improve the odds for success in mediation is to begin the process with a comprehensive settlement offer that includes all the details of a settlement. You then want to insist that the negotiation of major terms take place within the context of this comprehensive agreement so you will know exactly what you are agreeing to.

Mediation is relatively inexpensive if it is successful and is much better than any other method of formal dispute resolution. However, if it is unsuccessful, then nothing has been accomplished, and the mediation will have been a waste of time and money. Because mediation can be so efficient and effective, many real estate contracts require mediation before arbitration or litigation. I recommend that you include a provision requiring mediation in most contracts.

Several years ago, I represented a client in a case that seemed ripe for mediation. The parties decided to pay a blue ribbon mediator \$10,000 for one day, and we all flew to San Francisco to have him mediate the case. Although the mediator was very experienced and had a good reputation, he completely screwed up this mediation and failed to get any concrete settlement offer out of the other side. My client was so anxious to resolve the case that he made repeatedly lower offers to the other side without any counter offer, all contrary to the instructions his business advisor and I gave him repeatedly. The client negotiated against himself throughout the day and reduced his settlement offer from \$500,000 (which was a fair deal for the other side) down to something substantially under \$100,000, which the arrogant folks on the other side should have jumped at.

The case finally settled years later when the vice president of the real estate title insurance company (who was himself an attorney) called me directly and said we had to settle the case right then. He said that he could no longer take the amount the case was costing. He indicated his lawyer's fees had already exceeded \$1 million with no end in sight. I recalled that his attorney had bragged after an earlier hearing in the case that he had "bought a new car" with the fees from the case. The title company finally agreed to pay my client \$850,000 in cash to settle a case that could have been settled at the outset for less than \$100,000 in the mediation. I estimate the total cost to the title company was well over \$2 million, all because it did not accept my client's offer in the mediation. You should avoid making this mistake!

#### CONSIDER ARBITRATION

If settlement fails and mediation fails, you may want to consider arbitration as an alternative to litigation in court. Arbitration is a trial conducted by an experienced arbitrator paid by the parties instead of a judge or jury who are paid by the federal or state government. Many real estate contracts require arbitration instead of litigation. Where the contract requires arbitration, then the parties are required to resolve the dispute by arbitration, and any court litigation initiated by either party based upon the contract will be dismissed by the court in favor of arbitration under the terms of the contract.

The arbitrator hears the evidence and makes a binding and final decision based upon the evidence and the law. Your ability to appeal a bad decision made by an arbitrator is very limited. Arbitration used to be quicker and cheaper than litigation, but today it is unclear whether there is any net benefit to arbitration over litigation. Because the arbitrator is getting paid and a refusal to hear all evidence may be grounds to upset the arbitration decision, arbitrations can tend to go on forever, can become more expensive than litigation, and may not get the case resolved any quicker.

The quality of arbitrators can also vary greatly with some having difficulty deciding cases correctly. Because the benefits of arbitration are unclear, the trend toward requiring arbitration instead of litigation in real estate contracts has been curtailed to some extent. The arbitration requirement has now been deleted from some real estate contracts in favor of traditional court litigation. For example, the standard real estate "Purchase Contract" used by real estate agents in Hawai'i was recently revised to delete the mandatory arbitration requirement.

To me, arbitration and litigation are now a toss up with no clear-cut advantage to either. If your case is assigned to a good judge that your attorney has

confidence in then you should stick with the judge. On the other hand, if your case is assigned to a poor judge and you can agree with the other side on a good arbitrator, then you may want to opt for arbitration. For example, both sides in a court case I handled recently agreed to arbitration instead of going through the litigation process. We selected a very experienced retired judge as the arbitrator, and my client just received a very fair award that the other side has paid in full. In that case, the arbitration was completed promptly and worked out very well for my client.

Arbitrations can tend to go on forever, become more expensive than litigation, and may not get the case resolved any quicker. Because the benefits of arbitration are unclear, the trend toward requiring arbitration instead of litigation in real estate contracts has been curtailed somewhat.

### LITIGATION IS YOUR LAST RESORT

If you are unable to resolve the dispute by negotiation or mediation and your contract does not require arbitration, then you are left with litigation. As I said earlier, litigation can be very expensive and emotionally draining. The direct cost—meaning cash—can be very high, and the indirect costs in terms of wasted time and emotional energy can be even higher. But there are also opportunities to resolve the dispute. The court will usually agree upon a request by either party to conduct settlement conferences in an effort to resolve the case early and without the expense of a trial. The court may also appoint a mediator to help settle the case. In my experience, a court-appointed mediator has a better chance of success than one without court backing.

In one case where I was acting as a court-appointed mediator, several of the parties were not even paying their own lawyers or returning their phone calls, much less contributing to a settlement of the case. Because I had been appointed by the court, I was able to get the presidents of those large companies on the phone and get their attention with some direct talk, and eventually I got their cooperation in contributing to a global settlement of a number of complicated interrelated cases.

There may also be opportunities to file motions to decide or limit issues in advance of the trial. However, generally things are not going well if you are embroiled in the litigation process. If you end up there, then you are left with no alternative but to do your best to win with the understanding that it will be very expensive.

A case earlier in my career demonstrates the financial and emotional toll that litigation can take. I recall sitting at the counsel table in court in the morn-

ing waiting for the trial to resume. The man on the opposing side was sitting at his table, waiting for his lawyer to arrive. I could not help feeling sorry for him; he looked so dejected. His lawyer had refused to settle the case, and he had been forced to go into this trial that was not going well for him. Things took a turn for the worse when the sheriff came in and served him with a complaint in a separate case that had been filed against him by his own lawyer to collect the fees he was owed. This caused a great deal of dissention between the client and his lawyer who arrived a few minutes later. The dissention lasted through the rest of the trial and probably contributed to the large monetary award the court made against this poor individual. Leaving aside the ethical problems with his lawyer, this graphically demonstrates the emotional and financial cost of litigation.

TIP The direct cost—meaning cash—of litigation can be very high, and the indirect costs in terms of wasted time and emotional energy can be even higher.

# NEVER QUIT TRYING TO RESOLVE THE DISPUTE NO MATTER WHERE YOU ARE IN THE PROCESS

Always keep in mind that mediation, arbitration, and litigation are only means to an end: resolving a dispute. No matter where you stand in these processes, you should never quit trying to resolve the case on some basis you can live with. Never quit trying to work things out with the other side. Also never hesitate to take the initiative in trying to settle. Don't worry too much about appearing weak because you have taken the initiative. Only a fool would not want to settle a case if it is at all possible. The other side is probably not having any more fun than you are, and as both sides get progressively more fed up with the time and expense of litigation, they may be more willing to settle. So never stop trying to come up with alternative ways to resolve the dispute.

Don't worry too much about appearing weak because you have taken the initiative to settle. Only a fool would not want to settle a case if it is at all possible.

Several years ago I represented the developer of the only large, new oceanfront hotel developed in Waikiki over the past twenty years. The owners and residents of the condominium apartment building across the street had opposed his project from the beginning through their association of apartment owners. They had contested the shoreline permit required for any oceanfront development in

Hawai'i and had appealed the granting of that permit all the way through the court system. They also contested a number of zoning variances that the developer required for the construction of the hotel. To say that my client had a great deal of animosity toward these people would be an understatement.

I filed a motion in the case to have the variances upheld as a matter of law so that my client could proceed with the construction of the hotel. The argument before the judge went very well. We were well organized and made a clear, compelling presentation using visual aids, while our opposition made a sloppy, disjointed presentation. The judge also appeared receptive to our arguments. To observers in the courtroom, including my client, it looked like we were sure to win. I told my client after the hearing that I thought the judge's positive reaction was because of my favorable relationship with him, and that my intuition was telling me that we were going to lose the motion and the variances that would sabotage his plans for the hotel. My client was not buying it. He was at the hearing, and he was confident we were going to win.

Nevertheless, I started negotiations with the lawyer on the other side for my client to make a cash payment to the condo association in exchange for dropping its opposition to the variances. The association finally agreed to accept \$150,000 to drop the case. My client refused, even though this case could sabotage his \$100 million hotel project if he lost. He was also infuriated with me for wasting time and showing weakness by negotiating with his enemies. He told me to stop dealing with them and just wait for the judge's favorable decision. I got the judge to postpone his decision and continued to negotiate a reduced amount with the association. The client also rejected that offer and threatened to fire me. I continued to negotiate. Finally, the association agreed to accept \$55,000 to settle the case. My client was very angry with me, but I kept calling and recommending that he accept the offer. I pointed out how small the amount was and how much was at stake. He told me never to call again about the offer. I continued to call. He again threatened to fire me. I did not let up, and he finally agreed to accept the offer and paid the \$55,000 to settle the case. My client considered it a complete waste of money since he was confident he was going to win.

I went to see the judge after the case was settled, and he told me that he thought all the variances were wrong and that he was going to strike down all of them. Shortly after we settled the case on the variances, we won the appeal on the shoreline permit, and my client was able to proceed with what is now a beautiful oceanfront hotel owned and operated by another one of my clients. So this story had a happy and profitable ending, which is your goal in all real

estate deals. The moral here is this: Keep trying to settle, and never take the risk of an adverse court decision if you can avoid it.

So, don't reconcile yourself to trudge down the path of seemingly endless acrimony in litigation if you can get a resolution you can live with. You are almost always better off settling than you will be by taking the risk of an uncertain outcome in litigation. Because of the complication of real estate deals and the limited remedies that can be provided by the court, in many situations a settlement is often a much better resolution for both parties than litigation, even for the "winner." In short, you may not be able to get what you really need from a court decision, even if you win.

# **How to Resolve Real Estate Disputes**

Try to resolve the disputes you cannot avoid by doing the following:

- Consult with an experienced litigation lawyer to avoid litigation.
- When disputes arise, do whatever you can to work it out.
- Try mediation.
- · Consider arbitration.
- · Litigation is your last resort.
- Never stop trying to resolve the dispute no matter where you are in this process.

# Conclusion

You are almost always better off settling your disputes in a reasonable, fair way that respects the interests of the other parties while protecting your own than you are having the dispute decided by an arbitrator, a judge, or a jury. And most of all, the best solution is to avoid disputes altogether by going into the right real estate projects, with the right people, the right mind-set, the right contracts, and the right legal representation.



Bernie Bays is a partner in Bays, Deaver, Lung, Rose & Holma, a boutique real estate firm based in Honolulu, Hawai'i, and is one of the few attorneys in Hawai'i who is board certified as a civil trial specialist by the National Board of Trial Advocacy and the Hawai'i Supreme Court. During his thirty-eight year career, Bernie has represented clients in landmark real estate cases before the Hawai'i Intermediate Court, the Hawai'i Supreme Court,

and the U.S. Supreme Court. His experience encompasses a broad range of business and real estate cases, including the representation of minority and majority shareholders, corporate proxy fights, antitrust representation of both plaintiffs and defendants, as well as litigation concerning real estate sales, commercial leases, land use problems, rent renegotiations, claims for economic loss and lost profit, property damage, general and limited partner disputes, condominium and subdivision problems, land valuation issues, and condemnation.

MEL SHULTZ

**CURTIS OAKES** 

JOHN FINNEY


SCOTT MCPHERSON

KIM DALTON

CRAIG COPPOLA

KEN MCELROY

# PART 2 Your Real Estate Project



Mel SHULTZ 9

## Buy by the Acre, Sell by the Foot

Understanding Real Needs, Financial Logic, and Asking Questions

el is my neighbor. We met at a neighborhood holiday party. I liked him immediately because he is a real estate developer and was a longtime owner of two professional sports teams. There is nothing like sitting in the owner's seat at a Phoenix Suns basketball game. The players, cheerleaders, and the action are much more intense at the court level. Usually I sit higher up and need to use binoculars to see the game.

One of the advantages of having a friend like Mel is that I get to find out where the next growth areas are going to be. Being a land developer, he is operating threeto-ten years out into the future. Not only do his developments expand the city, Mel and his high-profile team are responsible for bringing new life back into downtown urban areas.

Mel is a great neighbor, friend, and a real estate visionary. Whenever I want to know about the future and where to invest, I call Mel Shultz.

-Robert Kiyosaki

Have you ever been driving around your city or town and passed by an open field and wondered if that field might be the only undeveloped land in the area? I asked myself that question many times, and actually found it

pretty fascinating. I found it so fascinating, in fact, that the question itself actually jump-started my real estate career, and the discovery became my strategy.

Driving through your city or town can reveal a great deal about real estate. For instance, you may have noticed that houses tend to dot the interiors of most cities and towns while shopping, office, and other commercial properties generally run along the major streets. This all makes sense once you start to notice and make mental notes of how most cities and towns develop.

In the late 1970s, driving around seemed like a good way to find real estate. I didn't own any sophisticated tools other than maps and a car to explore opportunities, although I did buy one of the first giant mobile phones that looked and felt like a brick. Driving along the main streets of my city provided all the options needed to buy property during this time before instant information. When I saw larger parcels that were skipped over by development, yet were right in the path of growth or on the beaten path, it made sense to find out who owned these underserved parcels and inquire about the status. It seems pretty simple and obvious; however, there were ample spots that were ignored by most land buyers and developers. Finding the owners was just one call away to the title company. Once I found the owner's number, I handled it just like I learned in my insurance business training: pick up the phone and meet the prospect. These prospects were slightly different, though. Rather than the buyers I was used to calling, this time I was calling sellers, and I was offering to give people money rather than asking them to write checks.

Hard to believe, but it's always easier to buy something than it is to sell. Think about it. In your own life, you'll find it to be true. The problem is that the owner knows that what they own is valuable, so it's worth holding on to. On the other hand, the owner may not want to go through the process and the risk of investing the time and money it takes to plan and perform feasibility studies, as well as other land-use studies that may be required to develop the property.

Even though real estate can be very tax favorable, the process and final entitlement received on the land may negatively affect the tax status for some owners. We always discuss these kinds of tax issues with our tax advisors to be sure we are never crossing the lines, or if we are, to be fully informed of the negative tax implications. This is a complex part of the equation, and I absolutely recommend finding the best real estate tax counsel before even beginning to zone or make any changes to a piece of real estate. It is just as important to understand the tax and legal aspects at the beginning of a property transaction so you can get off on the right foot, as it is to understand these same implications when selling the property purchased. This cannot be emphasized enough. Talk to professional tax and legal experts.

I regularly hire and talk to CPAs and lawyers before getting too far down the road in real estate. My brother's law practice was the logical entry place for me. It is the oldest law firm in Arizona with expertise in all areas of real estate. I believed from the beginning that a portion of my investment dollars were to be earmarked, first for the land and, second for lawyers and other consultants who could better my chances for success.

The value of a team is self-evident. I always wanted to be the quarterback of our team at school. I knew the position was less about heroics and more about being sure the best support was in front of me. My job then was simply to remember the plays and throw or hand the ball to the best players.

TIP The Dictionary of Real Estate Terms, Sixth Edition, defines "entitlement" as this: The right to develop land with government approvals for zoning density, utility installations, occupancy permits, use permits, and streets.

# MATCHING MARKET NEEDS WITH PRODUCT CREATION

Just because you buy a hotel doesn't mean it has to stay a traditional hotel. Just because you buy an apartment building doesn't mean it needs to stay an apartment building. Markets change, market needs change, and in order to be successful, you may find you have to change a property from one kind of product to another. Here are a few examples:

Converting a traditional hotel into a timeshare property.

Converting a rental apartment into a for-purchase apartment to the renter or another buyer.

These are examples of matching market needs with product creation. Space that already existed was transformed to create new revenue sources based on market demands.

When it comes to land, changes may involve simply splitting one larger lot into two or more residential lots or changing land permitted for one use to a different use that is usually better economically. Most often this requires the approval of the city or town (municipality) to consent to the proposed use change. This is called rezoning and/or the entitlement process.

## Real Life Story: The Education on 32nd Street

In the mid 1970s, I bought a house on about five acres for \$240,000. Within a short time, a friend asked if he could buy the home. His intent was to change the zoning from one house per acre to commercial/office use. He offered to pay triple my price with the caveat that the closing had to wait for up to twelve months. He figured it would take that long to convince all the residents on the north and south sides of the property to agree and the city to approve his rezoning plan. This was my first personal experience watching someone change the use (rezoning) of a property. I was in my mid-twenties, and it seemed worth waiting a year to make such a compelling profit.

Time passed; his rezoning was approved, and we closed the deal. This was an early eye opener. Suddenly, it hit me! I could add value by changing the use of the underlying land. I decided this was to be part of my new investment path.

## Real Life Story: View from the Mountain

/ ith confidence from my 32nd Street experience, I purchased the twenty-ninethousand-square-foot McCune Mansion in Paradise Valley, Arizona. The monstrous mansion was built by oil tycoon Walker McCune in the 1960s for more than \$3 million. The mansion sat on forty acres of hillside that overlooked the entire city and the spectacular Camelback Mountain. My plan was to change the use from a single home to a resort. The city fought the rezoning, so I decided to go with what they called preferred residential zoning, which included the "hillside ordinance." This is where I truly became a real estate developer and gained firsthand knowledge about the zoning process and lot layout. Each lot building pad had to meet complicated cut-and-fill requirements—how much you could cut into the mountainside and fill back in to create a building pad. I ended up on the committee with real homebuilders rewriting the town ordinances for slope-and-hillside cutting and refilling. In the process, I found a buyer who purchased the mansion for the price I paid for the entire forty acres and mansion. The sale included the mansion and five acres, which I carved out around the house. I then held onto the remaining land, which was now converted into twenty-eight one-acre-plus home sites. The lots sold from \$200,000 to \$600,000, and I had made my biggest profit yet. I retained one lot to build a home for my family, but the "desert snakes" were not my friends, so I made the decision to sell at a later time. Sales topped \$10 million.

My early experience with the mansion on the mountain got me thinking about the economics of the land business. There's a story about Abe Lincoln's farm that makes the point about creative financial engineering better than I could ever make on my own. It seems Abe Lincoln bought his family's farm from his father, Thomas, when cash got a little tight as a way to bail him out. Eventually, after Abe became president and one of the great figures of our country, the friends of the Abe Lincoln Historical Farm near Lerna, Illinois, took on the ownership. It seems the owners of this land had a brilliant idea. They wanted to give people of Illinois and the nation the opportunity to own a tiny piece of American history in an effort to raise money for the owner's family. They planned to sell off small parcels of the estate to interested people. When they parceled out the designated acre, they had more than six million squares to offer the public. The net return on this is not known, but even with a low price for the land parcel, I am sure it was substantial.

This is the ultimate subdivision of land, almost beyond the scope of imagination. But I'm sure it won't be the last ingenious idea. If I had to start over today in the real estate business, what would I do? I can answer that question this way. In the late 1970s we would joke about a wealthy private lender and investor named Bill Levine. We'd say that if he were dropped out of a plane with a parachute on his back in the middle of China and with no money, within a few years he would be one of the wealthiest men in China or wherever else he happened to fall. Some people just seem to know how to create wealth. They are the true financial engineers.

## TIP Starting is the hardest part of anything in life.

Starting is the hardest part of anything in life. In the early 1970s I had saved up about \$5,000 from my life insurance sales commissions. A real estate firm in my building had several older, unoccupied houses it was trying to unload. Inside these old house bones lay bright red carpeting, purple-painted walls, and linoleum floors from the 1950s. Even the carpet stains were better than the original colors.

The cash requirement to acquire these homes was straightforward: pay closing costs, include a few hundred dollars in commissions, and assume the debt. I thought why not? I soon found that renting these showplaces was not easy because after I had purchased the properties I didn't have enough money to repaint and update the interiors, nor did I have the mechanical skills to do it myself. But somehow, enough renters were willing to take the houses and do their

own fix ups. From the cash flow I received, I was able to buy more houses and sell some along the way, accumulating about \$10,000 in cash. I didn't like the rent collection process much, so after selling my last house in 1973, I immediately moved on to something a little more sophisticated.

My first office building was just east of 24th Street on Thomas Road in Phoenix, Arizona, as were my second and third buildings. My logic was after buying my first building and not knowing where else to buy, it seemed like a good idea to go next door and buy those buildings, too. If it hadn't been for other opportunities that came my way, I may have just kept buying along the same major road in Phoenix. What did I know? These small office buildings were, for me, where it really all began.

After selling the first building and making \$30,000, I began to get some traction. The next two were sold as a package with \$130,000 in net profit. A California syndicator was looking for more buildings in Phoenix, and I liked the idea of negotiating the purchase and sale. My strategy was to buy and improve the properties, much like the houses I owned, except this time I wanted to be able to afford to hire contractors. After my house experiences, I learned to set aside cash up front for this purpose. The old painted white brick needed a modern look, so we put in new windows and doors, added beige-colored stucco to the brick exterior, new signage, and a parking lot. This clean, new exterior brought the building back to life. First impressions are lasting.

### STARTING OFF WITH REAL ESTATE MATH

Getting started with basic real estate math is helpful to me. There are 43,560 square feet in one acre, and there are 640 acres in a section of land. The question arises regarding land uses and valuations. Commercial land is a higher economic use than a similar size residential-sized lot. In the course of planning, developers study the market demands and the appropriate use of a parcel of land and determine the best land use before buying. The planning and zoning process, which I learned after my house buying experience, incorporates the information learned along with the market demand to create the highest and best use. With that said, consider the math for a parcel of land. It may look something like this:

On the next page is a very simple illustration of buying in bulk at a "per acre" price and converting to a "square foot" price. Usually land owners sell large parcels of unzoned land in areas outside traditional development cores in bulk at a per-acre price. In urban areas, commercial or multifamily property is usually

## Buying by the Acre, and Selling by the Foot

This example may help you see the potential of real estate in a new way.

The purchase price of ten acres is \$50,000 per acre, or \$500,000 total (zoned for ten houses).

The final plan for ten acres may be 250 apartment units, which may be worth \$10,000 per unit or \$250,000 per acre (after rezoning approval).

This equates to about \$5.75 per square foot (43,560 square foot x \$5.74 = \$250,000 per acre).

Since the land was acquired for single family and changed to multifamily, the underlying use created an increased value of five times the original purchase.

sold by the square foot. It's really a convenience because it all reverts back to the dollar amount paid for the land, the ultimate sales price, and profit. This practice is convenient for both the buyer and seller. It's similar to the way we use inches as a measurement division of a foot. For example, rather than say it's one-quarter of a foot, we say say three inches, which is easily understood. Perhaps smaller measurement practices were used to influence a buyer's perception of the amount being paid for the product. It is like figuring out why gold is sold by the ounce and not by the pound. At the end of the day, it's perception.

Many other projects followed for me. I developed everything from business parks to large, master-planned communities. The lesson I learned through it all was to plan and divide the land, visualizing what a property could be and what it "wanted" to be. A residential community wants a compatible use like a grocery store, restaurant, pharmacy, or other convenience. That means forcing a property to a higher-return use doesn't make sense if it doesn't blend and fit into the surroundings. You've driven around your town and seen buildings that don't fit. The right products in the right places feel right and look right, and the neighbors know that. I saw how my friend, Joe Beer, went house-to-house to let the neighbors give input, to ask them questions, and most important, to listen as he petitioned for rezoning. This is a good practice particularly if you do this with forethought and patience and are willing to modify and compromise and be sensitive to the neighbors. You may actually find throughout the process that the land you bought by the acre may indeed be sold by the square foot.

Let me share a personal story. I was involved a few years back in the sale of a site for a post office. The buyer wanted an environmental report to ensure there were no hazardous substances on the site. This is very typical. But as my partners

## Three "Must Do's" to Buy by the Acre and Sell by the Foot:

- 1. Plan and divide the land thoughtfully.
- 2. Work with the neighbors in the community.
- 3. Always be willing to listen and compromise.

and I were working our way through the due diligence process with the buyer, an environmental problem came to our attention. Although the issue seemed to possess a very low chance of causing any real problem, the inspectors sent over a backhoe to test the area. During the test, a sample of soil showed a completely new problem: The sample contained oil. Impossible, we thought. So, they tested the same sample again with the same results. Perplexed and bracing ourselves for a

costly soil remediation, which given the past use of the property seemed unfathomable, we decided to take a walk around the property. Thank goodness we did this. While we were walking by the backhoe, one of us noticed it had an oil leak. Upon further inspection, the oils matched up with the leaky equipment. Retested with a new backhoe, the soil turned up clean as originally expected. Walking the site can make all the difference. Hands on requires a physical look, not just reading a report.

I have always enjoyed walking around the properties we are buying. For me, seeing is the difference between knowing and guessing.

### WISDOM FROM THE FIELD

If you want to get involved in real estate (and not just when the economy is booming) then the following questions may come in handy:

## How Can I Learn the Basics of Property Uses and Potential Changes to Use?

Each city and or municipality has its own ordinances and laws for permitted uses for property. Find a good zoning lawyer and inquire about current zoning and permitted changes. A planner or architect who has planned and designed other local projects is the best source for ideas. Real estate brokers are also an important part of determining potential tenants or other buyers and/or developers for parts or all of a properly thought-out land use plan.

#### WHO ARE THE KEY MEMBERS OF MY TEAM, AND WHAT DO THEY DO?

In addition to the zoning lawyer, the land planner or architect and the brokers (both leasing and sales) are critical. You'll need the following team members to help you along the way:

#### FEASIBILITY EXPERTS

This may include economists and often larger brokerage companies who gather and compile sector reports for vacancy, lease rates, absorption and other reports to help determine need for product type.

#### ACCOUNTANT

This person can put together a financial pro forma to estimate sales, costs, and potential profits so you can determine your offer price and capital/debt/equity requirements. The broker should provide sales input projections.

#### CIVIL ENGINEERS, SOIL EXPERTS, AND CONTRACTORS

These experts will help you determine the improvement cost estimates you will need to fully evaluate the property's potential from topographical and physical maps to understanding wet and dry utilities.

When you consider the many disciplines required to make all this come together you see why many avoid this aspect of real estate. It sounds harder than it really is. Although patience and knowledge are required, after the first few deals the process becomes clear. It is much like an NBA point guard or a quarterback on a football field. Most of your time is spent knowing where your teammates are and who to get the ball to. Rarely do you shoot or run; passing the ball is essential. You learn by doing, and starting with a simple lot split for a couple of houses is an easy way to experience the process firsthand.

## How Do I Find Property That Can Be Rezoned or Changed to Become a Profitable Venture?

This is the bottom line of the whole exercise. Knowing the market needs and economics of the specific product that will ultimately be built on the site takes study and some imagination. Ask questions and write them down. The more questions you have, the better. A few, but important questions you could ask are these:

What would improve the living quality and/or convenience for the people who live or work in the area?

How many people drive by this particular property each day?

How can I help people afford to live in the area or give them a better alternative for a retail shopping or dining experience?

What about better medical care closer to home or more convenient services in a certain area?

These questions stimulate the imagination and the possibilities. Most people ask too few questions. You can build a case for almost any business model if you ask enough of the right questions.

Bill Gates, founder of Microsoft, was interested in information at the speed of thought. Billionaire Warren Buffett considered simple businesses that are run well and provide capital to grow, as places to invest. These investment strategies have vaulted them to become two of the wealthiest men in the world. Mr. Buffett is the master of asking questions then boiling them down to the few most direct and succinct ones that become repeatable observations. True genius is when you can make the unnoticed concise. Ask and write down a few questions about land you have noticed regularly.

Why has this been skipped over by the path of development?

Who owns it?

What is the right use or fit for it?

How would the math look if it were used in a different way?

Who would buy or rent whatever I think should be built on this site?

After the experience of completing your first real estate process, you will have exercised your mind in a way that will help you look at land through new eyes. The fun for me is to drive by or walk into a project I have been a part of and know this was a piece of land few considered would ever be a place where people would want to live, work and play.

After thirty years of planning, negotiating, visualizing, building, and selling these ideas, I've learned that virtually anything is possible if you ask questions. Analyze and think through the answers, and take the steps to get your mind's ideas into pictures and then later into bricks. Remember, bricks are laid one upon another just like your thoughts. The hardest part is setting the first brick in place.



**Mel Shultz** cofounded JDM Properties, Inc., in 1983 as a full-service real estate firm that develops and manages quality properties in Arizona and Colorado, including upscale residential and commercial space, and business parks. A principal of JDMD Investments, LLC, Mel and his partners are developing the largest master-planned community in the greater Phoenix area for more than three hundred thousand residents. Mel was

a general partner of the Phoenix Suns basketball team until the team sold in 2005, and he was one of the original general partners of the 2001 World Championship Arizona Diamondbacks baseball team. Mel led the design and build team for the five-thousand-seat Dodge Theatre in downtown Phoenix. The company's Web site is www.jdmpartnersllc.com.

10 Curtis OAKES

## It's All About Adding Value

Loud and said, "That's true." He went on to say, "I have basketball star Magic Johnson's philosophy of going into urban areas and bringing in development and businesses that lift the area up." Curtis then added, "Regardless of race, too many investors just suck the cash out of a neighborhood but never reinvest to improve it. I invest to reinvest and improve a neighborhood." This is why Curtis and his wife, Diana, are respected friends as well as fellow real estate investors.

Today, some of the most beautiful real estate is being boarded up as casualties of economic decline. It takes a special kind of investor to invest not only to make money, but to also bring an area in decline back up. I tried it once and did okay but not great. Truthfully, I was an outsider coming in, hoping to make a quick buck from a bad situation. Now personally wiser, I have a better appreciation for what Curtis does. It takes more than knowing about real estate. It takes knowing the people and the psychology of the neighborhood, and, most importantly, having a desire to be a part of the community. This is what I have learned about real estate from Curtis and Diana.

-Robert Kiyosaki

As a successful real estate agent, investor, and developer, I've shared a stage as a presenter with Robert Kiyosaki, who is a personal mentor to me. His ideas and guidance have been instrumental in much of my success. I have presented seminars with Donald Trump, as well as coauthored with him an audio CD entitled *Three Master Secrets of Real Estate Success*. At this writing, my wife and I are renovating a multimillion-dollar home in an exclusive San Francisco neighborhood. To boil it all down, I have achieved all of this by following a simple mantra, one that anyone can understand and apply to achieve similar real estate successes: Profit from problems. There are two foundational things that have been a constant for my wife, Diana, and I throughout our process: knowledge and faith.

"My people shall be destroyed because of a lack of knowledge," *Hosea 4:6*. "Faith is the confidence that what we hope for will actually happen. It gives us assurance about things we cannot see," *Hebrews 11:1*.

## **TIP** Your mantra should be this: Profit from problems.

A pristine property with affluent tenants sounds wonderful, doesn't it? No huge maintenance issues, little problem collecting rents, and so on. Yes, these types of properties are easy on the mind, but they also have a significant cost and little chance to appreciate.

A problem property, on the other hand, has an amazing, and fast, upside potential. For example, let's say that the going rate for a building in a certain area is \$200,000. The problem property might be worth \$140,000. Once the problems are fixed, however, its value will zoom to the going rate for similar properties: \$200,000. Likewise, rents in a problem building might be low. After you improve the property, however, you can raise rents—increasing your amount of income.

This is the concept of "forced appreciation," which occurs when an investor purchases a property that's less than the going market value (usually due to inherent problems, such as high vacancy rates, severely deteriorated buildings, environmental problems, etc.), then fixes the problems that "force" substantial appreciation in value back up to the current market value. I also call this the value-added approach, where you take an asset, make various improvements, and have the asset increase in value. Forced appreciation provides you with a short-term paper profit, which you can then use to your advantage in a variety of ways. This value-added approach has helped many, many real estate investors build everything from small nest eggs to multibillion-dollar fortunes.

I never focus on or count on appreciation when analyzing whether or not to purchase a property. To me, market appreciation is always a bonus: if it happens, great, but if the property doesn't go up in value based on the market, that's okay, too, because I know that I am making what I need to make on the property in terms of cash flow and depreciation. Likewise, when someone says that they have an investment that will provide capital gains, thank them, then turn and run in the other direction! Why? Capital gains are based on the speculation that something "might" happen in the future to drive up the value of that investment. The key word here is speculation; something might happen. By focusing on a value-added approach to real estate investing, you have much greater control over a property's ultimate value.

If you resolve to become a problem solver—someone who embraces rather than runs away from problems—your chances of achieving success in real estate investing will dramatically increase. The next step becomes finding appropriate problem properties.

### My Story

I purchased my first home in Philadelphia, Pennsylvania, in 1979 for \$27,800. I used the G.I. Bill, which meant I had 100 percent financing. I had an adjustable rate loan with an interest rate of 17.5 percent. That's obscene by today's standards, but at the time I didn't care. I was thrilled to be a new homeowner, period. This also was my introduction to leverage, which is using a small amount of money to purchase a large amount of something else (in this case, real estate). I began to buy properties as long as I didn't have to put much money down. I didn't care what the interest rate was; as long as I had a positive cash flow, I bought.

My life as a real estate entrepreneur took another big leap in 1982 when I resigned from my government job for the Naval Aviation Supply Office. From the beginning, I specialized in value-added properties. In Philadelphia, boarded-up houses were practically everywhere, and that's what I looked for. Buying and then turning was easy because I could buy a property for between \$5,000 and \$30.000 and then decide to either rent or sell.

I had an uncle who came to visit me from San Francisco, California. Every time he came to visit, he would go on and on about the San Francisco real estate market. In 1985 he finally convinced me to move to San Francisco to invest in value-added real estate. However, little did I know that my Philadelphia success

in renting and flipping houses couldn't be duplicated in San Francisco. Why? Simply because property was so much more expensive. The average duplex at the time was \$250,000. These prices sent my nervous system into shock and fear. While I had accumulated some funds to invest, I needed a lot more information about California real estate before I could begin.

# I've had my share of challenges and problems. But with patience and the right approach, value-added real estate investing can work for you, too.

In the meantime, the cost of living and real estate school was beginning to deplete my investment nest egg. What's more, this fear of potentially losing everything held me captive. I wouldn't do a deal if I saw one! I finally got my real estate license and immediately went to work in an area in San Francisco to duplicate my success in Philadelphia. However, in Philadelphia it was relatively easy to identify value-added real estate. Just find a boarded-up house at a cheap price, fix it up, and sell it. In San Francisco, however, there were no boarded-up houses. I had to figure out how to add value in other ways. I finally found the area and the niche. The area was called Bayview Hunter's Point, and the niche was called "in-law apartments." So I went to work buying single-family homes (which were selling, at the time, for \$50,000 to \$75,000) and adding in-law apartments in the rear of the garages for rental units. Once construction was completed, I could sell the house for between \$175,000 and \$199,000. I had a full-time construction crew, and we were rehabbing and flipping, and life was good. Now, there are potential pitfalls-I've had my share of challenges and problems. But with patience and the right approach, value-added real estate investing can work for you, too.

## FINDING THE RIGHT PROPERTIES

Now we've come to the exciting part, right? Right! Finding the right properties to invest in is obviously at the heart of long-term and sustained guaranteed success in real estate investing. It's the area that will tap all of your knowledge and creativity, and where over time you'll build experience and expertise. You'll come to rely on this time and time again. Finding the right properties is equal parts knowledge and your ability to creatively "see" a property's potential. In short, here's where we marry your brain with your intuition to achieve a complete solution (wholeness).

First, let's review property types and property classes.

#### PROPERTY TYPES

The three types of buildings I'd like to focus on in this chapter are as follows: **Residential.** Users live in one to four units. Can be various types, such as single family, duplex (two units), triplex (three units), and fourplex (four units).

**Commercial.** Five or more business units, such as an office building or a strip mall.

**Mixed Use.** A single building with both residential (people live there) and commercial (businesses) options.

If you are just starting out investing in real estate, I suggest that you begin by purchasing a two-or four-unit property. This way, you can begin small, leverage your way into a property, learn all you can, and then move up to a larger property when you have experience and a positive cash flow.

#### PROPERTY CLASSES

There are four classes of properties:

Class A. A property less than ten years old, in excellent condition, and with desired amenities, such as a pool or workout center. Class A properties can ask for, and receive, high rents, generally have a better quality of tenants, usually have lower maintenance costs, and are easier to manage. These properties are usually held by (owned by) investor groups and have a lower rate of return. They are the most sensitive to any downturn in the local or national economy. Class B. Buildings that are ten to twenty years old and in fairly good overall condition. Class B properties are considered the most stable of the different property classes, and are usually located in well-established, middle-income neighborhoods. They are new enough to offer amenities, yet still old enough to be affordable to the average investor and tenants.

**Class C.** Buildings between twenty and thirty years old with limited or nonexistent amenities. Both ongoing and long-term maintenance costs are higher because of aging and the general need for a cosmetic "facelift." They have a lower quality of tenants, including those on government assistance. Value can be added by updating the property.

**Class D.** Buildings more than thirty years old that need substantial capital improvements. Usually located in declining areas, Class D properties usually have substantial deferred maintenance issues, such as the need to replace the roof, the electrical system, the HVAC system, etc.

**TIP** For beginning investors, I suggest that you focus most of your attention on finding *undervalued Class C buildings*.

You can look for undervalued properties in any of the four classes. However, please note that for Class A properties, the velocity of your money—the amount flowing to you—will slow down simply because there is less upside potential. For beginning investors, I suggest that you focus most of your attention on finding undervalued Class C buildings.

### STARTING YOUR SEARCH

Here are the steps I recommend to find undervalued properties.

#### STEP ONE: BECOME AN EXPERT IN A PARTICULAR AREA

This generally is the area in which you live. Attempting to become an expert in a city outside of the state in which you reside, for example, would be time consuming and costly. Do as much as you can to study the area. Read the real estate sections in the local newspapers, drive around, and attend open houses.

This area should be large enough to have diverse neighbors. For example your initial area might be San Francisco. Over time, once you feel that you've mastered this particular area, then move on to another area.

Here's an example:

- 1. Select San Francisco as your area
- 2. Explore it, study it, drive around, etc.
- 3. "Master" this area
- 4. Then select another area such as Oakland

## STEP TWO: SEEK OUT THE LEAST EXPENSIVE SECTIONS WITHIN THAT AREA

Again, you want to find problem properties and then solve the problems. You'll find the juiciest problems—and thus the potential for the largest returns—in the least expensive sections of your focus area.

#### STEP THREE: LOOK FOR PROBLEM PROPERTIES

Once you've become an expert in a particular area and identified the least expensive section within that area, the next step is to begin hunting for problem properties in that least expensive section.

How do you identify problem properties? They're usually the eyesore on a street or block. Signs to look for include buildings with one or more of these attributes:

- vacant
- boarded up
- tall grass / weeds
- trash strewn about / overflowing trash cans
- broken windows
- peeling paint
- general poor appearance

You also should be alert to potential property changes, such as:

- building owner wanting to retire / leave
- foreclosures
- probate
- code violations
- zoning variances not renewed or up for re-hearing
- a big-box tenant just left a strip mall

Please note that searching for real estate investment opportunities can be extremely fun, but it also can be an extremely frustrating process.

## Tips As You Begin Your Property Search:

- **Stay positive.** Searches take time and involve walking around neighborhoods. There will be missteps and false alarms. Stay positive and have fun, and you'll be in the right frame of mind when the right property appears.
- Be present and focused. As much as possible, shut out past failures, negative thoughts ("The market hasn't bottomed out yet"), fears of failure, fears of success, and all other factors that might prevent you from seeing—really seeing—an opportunity. Those who are present and open to opportunities are almost always the people who are able to grab a new opportunity when it comes along.
- **Put in the time.** There's a saying in the writing world: To write a book, apply the seat of your pants to the chair. The same is true when searching for real estate investment opportunities. You must get out and look for the opportunities. You have to study the newspapers, drive around town, and network with real estate agents and lenders.
- **Don't be put off by market conditions.** Rarely will you find "perfect" market conditions when making any investment. There are always problems and potential pitfalls. Know this and accept it. Don't let the media, friends, or anyone else discourage you from seeking opportunities.

This last point bears repeating—never be discouraged by fluctuating market conditions. Interest rates will always go up, unless they happen to be going down. Property values will continue to decline until they hit bottom, and then they will rebound. And so on.

TIP This should be your "Real Estate Opportunity Search" mantra: In any market, at any time, I can find a great deal.

## Here is your "Never Give Up" mantra: Diligence leads to destiny.

You should actively search out potential deals. As well, you should create networks of people, tools, and resources to send potential deals your way. Here are ways to create a flow of deals—or at least whispers about potential deals:

- www.loopnet.com
- other investors
- real estate agents and brokers
- real estate lenders
- attorneys
- CPAs
- property management companies

#### **TABLE 10.1 Personal Reflections**

Brainstorm and list who else might be a "deal source" for you:			

#### PROPERTY CRITERIA AND ANALYSIS

Once you've identified a potential investment property, it's time to closely study the property for both short-term and long-term opportunities. You will want to put each prospective property through a rigorous review, using the following criteria:

- 1. Guiding Investment Principles
  - a. Leverage
  - b. Cash Flow
  - c. Cash-on-Cash Return
  - d. Capitalization Rate
  - e. Gross Rent Multiplier
- 2. S.W.O.T. (Strengths, Weaknesses, Opportunities, Threats)
- 3. Trends
- 4. Demographics

Now, I could write an entire book about these four key areas of property analysis. Here, though, let me summarize each of these points quickly.

#### LEVERAGE

Leverage simply means that you want as little of your money as possible used to secure the biggest opportunity possible. The less money you have to invest in a property, in other words, the larger the opportunity for a big payoff. When analyzing a property, know exactly what you will initially need to invest.

#### POSITIVE CASH FLOW

A key to building my real estate fortune over the years has been cash flow. We call cash flow "king" because having cash is always our primary objective. Positive cash flow creates and maintains your investment's momentum. It also has significant financing and lending implications. For example, when purchasing an apartment building containing more than five units, the bank will base the amount it will lend you on the building's cash flow abilities. (Your credit score is secondary.) Cash flow also is a significant factor in the building's overall value. A building with poor cash flow will appraise much lower than another comparable building in the same area that has a stronger cash flow. Never forget that.

#### Double Digit Cash-on-Cash Return

This is the velocity of your money. In other words, you want to know at the beginning of an investment how long it will take the money you invest (primarily

the down payment) to come back to you. This is critical because you want to invest that down payment over and over again in other investment properties, so the quicker that you're able to receive back that initial payment, the quicker you can apply it to another opportunity.

TIP Cash-on-Cash Return defined: This is the amount of cash you receive from a property investment in a specified time period as a percentage of your initial investment in that property.

Here are several examples using the same down payment amount (\$20,000) but different cash flow amounts per year.

Down Payment	Yearly Cash Flow	Years to Pay Back Down Payment	Cash-on-Cash Return
\$20,000	\$20,000	1	100%
\$20,000	\$10,000	2	50%

\$6.000

33%

**TABLE 10.2** 

\$20,000

As you can see, this table shows how many years it takes for your down payment to come back to you. In the first scenario, it takes one year. In the second scenario, it takes two years, and in the third, three years. Your cash-on-cash return is 100 percent, 50 percent, and 33 percent, respectively.

Your goal as an investor should be a cash-on-cash return in the 10 percent to 20 percent range. Anything above 20 percent is considered an exceptional cash-on-cash return.

#### CAPITALIZATION RATE OF 7 PERCENT OR HIGHER

The cap rate measures a building's performance without considering the mortgage financing. If you paid all cash for the invest property, how much money would it potentially make? What's the return? A high cap rate usually means a higher risk investment and a low sales price. High cap rates are typically found in poor, low-income areas. A low cap rate usually indicates there's less risk and a high sales price. Low cap rates are generally found in middle-class to upperincome areas. If you know the net operating income (NOI) and the cap rate, you can calculate what the sales price should be using this formula:

TIP The Cap Rate measures a building's performance without taking into consideration the mortgage financing. It is the Net Operating Income divided by the sale price.

#### GROSS RENT MULTIPLIER OF 9 OR LOWER

Gross Rent Multipliers (GRM) are used as a measure to compare income properties within a particular area or neighborhood. For example, for three properties within a similar area of town, you could calculate the gross rent multiplier for each, then compare the three. If all other factors were equal, you would select the property with the lowest GRM. In general, as the gross rent multiplier decreases, cash flow increases. And conversely, as the GRM increases, cash flow typically decreases.

Gross Rent Multiplier is the ratio of the price of a real estate investment to its annual rental income. The lower the ratio, the better.

#### S.W.O.T.

S.W.O.T. stands for Strengths, Weaknesses, Opportunities, and Threats. A common business evaluation tool, S.W.O.T. also applies to investment real estate simply because each property will have its own unique strengths, weaknesses, opportunities, and threats. The savvy real estate investor—the one seeking guaranteed success—will put each property through a detailed S.W.O.T. analysis.

Please note that generally speaking, this is a subjective analysis. In other words, there are no "right" or "wrong" answers. Likewise, many factors are interconnected. For example, a property's weakness—such as needing a fresh coat of paint—might also be an opportunity—a fresh coat of paint can quickly increase the overall look of the property, and thus its value.

#### TRENDS

Part of your property-seeking work should be to pay close attention to trends, or similar new tendencies displayed by a large number of people. For example, in the past, many city dwellers moved out of the city into the suburbs. Over the last several years, however, the trend has become the opposite. Because of rising gasoline prices and other factors, people in cities are "cocooning"—they want to live within walking distance of work, stores, restaurants, and so on.

Learning about new trends through the media and other information outlets is important. An investor will have become exposed to even more opportunities

if he "sees" a new or developing trend before it becomes known and published through the media.

How can you spot new trends as they begin to develop? It's a bit of an art, but generally speaking you can:

- Observe what's going on around you. Pay particular attention to what people are doing differently. For example, eight or ten years ago, SUVs were all the rage. It seemed like everyone had one. Over time, however—again, because of rising gasoline prices and other environmental issues—SUV purchases declined, and a new type of transportation emerged called hybrid cars.
- Read, read, read. Read as much as you can: newspapers, magazines, local real estate magazines, and so on. And vary the sources and subject matter. What do I mean by "varied"? Every so often, read something different, a newspaper or periodical that you normally wouldn't read. As well, do a little Web surfing. What are people discussing on blogs in your community? What new Web sites are popping up on housing, community life, and other related topics? The more that you can broaden the information you take in, the more you can begin to see emerging trends and other issues. This is known, generally, as "connecting the dots." Become a dot-connector.
- Listen, listen, listen. Get out in the world, and then listen to people. What are they doing differently? What are thinking about doing differently? What are they interested in? Excited about? Fed up with? Your friends, family, neighbors, and business colleagues are a fantastic wealth of information regarding what's going on in the world. Ask questions, then listen to them.

#### **DEMOGRAPHICS**

A final part of your property analysis should be demographics, or statistical data about a particular population, such as the people in the city in which you want to invest. Demographic research provides a snapshot of population, income, industries, biggest employers, and other economic details for a particular city or area.

Demographic information can be found at libraries, city and county government offices, and of course the Internet offers an abundance of demographic information. Suggested Web sites to locate demographic information include:

- www.freedemographics.com
- http://realestate.yahoo.com/Neighborhoods
- http://realestate.yahoo.com/Homevalues

- www.elook.org
- www.economy.com (fee site)
- www.city-data.com
- http://quickfacts.census.gove/qfd/

## **Demographics That Favor Investing**

When reviewing demographic information and trends, watch for these characteristics that are generally favorable for investing in a particular property:

- More females than males (females tend to "nest")
- Higher percentage of singles vs. married (singles rent apartments)
- Higher percentage of younger and older people versus middle-age (middle-age people buy homes).
- Annual income at or lower than \$40,000 (home prices push them to rent apartments)
- •The stability and profitability of the area's largest employer

Key information you also want to review regarding the property's physical location include the following:

- How close is it to public transportation?
- What's the city's plan for that particular area?
- How close is it to a park?
- How close is it to a school?
- How close is it to shopping and restaurants?

Finally, you should ask yourself a simple question: Do you want to invest in this area?

## KEY SUCCESS PRINCIPLE: HAVE A GREAT TEAM

As my wife, Diana, and I began to acquire what become more than twenty cash-flowing properties in San Francisco, we eventually put together a team to begin tackling larger problems. Our most successful team consisted of attorney Elizabeth Erhardt, who specializes in evictions, and Sia Tahbazof, whose engineering and architectural brilliance could always see the intrinsic value that others often could not see on adding value to a property. Diana and I would buy buildings in San Francisco with brick foundations or with difficult tenants paying

very low rents under rent control, and we would quickly pull the trigger and close the deal. Our goal was to add value by completely remodeling all the buildings we purchased. Liz would negotiate deals with the tenants, and Sia would get all our plans quickly through the planning process. On most of our projects we used a 1031 Exchange to acquire larger properties and others we rented. They all cash-flowed, but what was even better was that for most of the properties the value tripled and not because the market went up or down.

Here's an important point: The relationship we had with our team was far more important than all of the money we ever made. There will never be a deal that is more important than the relationships. Today, Liz Erhardt is one of San Francisco's top attorneys regarding tenant/landlord issues. We are still very good friends; she will take my call and we go on and on about our "war stories" from the trenches fifteen years ago. Sia Tahbazof is semi-retired and works only on his own projects these days, but we are still very good friends. To this day Diana and I work exclusively with Sia Consulting Engineering on our local projects.

TIP The relationship we had with our team was far more important than all of the money we ever made. There will never be a deal that is more important than the relationships.

I believe a large part of our success as a team was based on the saying, "Everyone stay in their lane." (I remember running anchor at the Penn State relays in middle school and the track coach always saying, "Stay in your lane!") Staying in your lane shortens the race. Curtis's lane was to be in charge of the demo and rough work, and Diana's was in charge of the finishes; Liz was in charge of tenants; and Sia was engineering, design, plans, and the city's approval.

Always be thinking about how you can build the best team possible to support both your short- and long-term efforts.

TIP I believe a large part of our success as a team was based on the saying "Everyone stay in their lane" because staying in your lane shortens the race.

## PROBLEMS . . . OR OPPORTUNITIES

If you resolve to become a problem solver, your chances of success in real estate investing will dramatically increase. The key question then becomes: What is your tolerance for problems?

You see, opportunities are never easy. Problems, challenges, and setbacks almost always occur. Those who shy away from the hard work needed to embrace opportunities fail. Over the years I've had friends and acquaintances come to me wanting to partner with me on various real estate projects. Often they back out. Why? It's like a rope strung across the two sides of the Grand Canyon. They see a tightrope; I see a bridge.

What can we do to strengthen our faith so that we can embrace and overcome more problems? That answer is easy. Take more chances. Truly successful people pursue opportunities based on faith. They don't let fear get in their way. Successful people—the Donald Trumps of the world, for example—also are constantly strengthening their faith. They are admitting their fears but pursuing opportunities anyway. When we let fear rule our lives, we don't take chances. When we live by faith, we pursue opportunities and take controlled risks.

When I was younger, I left my government job, where I was earning \$60,000 a year, to become a real estate agent and investor. I was excited. I had recently read Napoleon Hill's *Think and Grow Rich* and was ready to set the world on fire—and to do so immediately. But things didn't happen so quickly. In fact, for several months, no opportunities materialized. Zero, none, *nada*. My savings began to dwindle. And then do you know what happened? My mind, which had been positive and focused on possibilities, began to worry. My dreams turned—mentally—from delights to disasters.

Eventually I overcame this initial slow time, and my investing took off. Only those who have the courage and the tenacity to never give up *in the face of set-backs and other obstacles* will achieve success.

Success then isn't a straight line; it's a series of starts and stops, two steps forward, and then one step back. Here's what I thought success would look like:



FIGURE 10.1 What I Thought Success Would Look Like

And here is what it actually did look like:

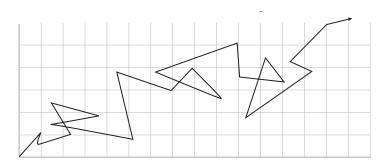


FIGURE 10.2 What the Path to Success Really Looks Like

Only those who have the courage and the tenacity to never give up in the face of setbacks and other obstacles will achieve success.

If you have the patience to pursue and overcome problems, your chances for real estate successes will skyrocket. Remember your mantra:

#### **Profit from Problems**

You see, I believe that this concept of adding value to real estate can carry over into your life in many, many other ways. For example, too often I see and meet people who are focused on making less of other people or things. Instead, I want to encourage you to make more of every person you come in contact with. Avoid labels; there's no real right and wrong, just different points of view. Regardless of where you are in life right now, you can make the decision to reach up and out in your life and help others do the same.



**Curtis Oakes** has been a top-performing realtor for Coldwell Banker in San Francisco for more than two decades, placing him in the top 3 percent of all Coldwell Banker agents nationwide. In 1994, Curtis and his wife formed the Oakes Group, specializing in San Francisco Bay Area real estate sales, investment, and development. His passion for helping others has permeated his real estate practice, and he's helped countless individuals

realize their dream of home ownership and investment property acquisition. Through his proprietary Oakes Group Mentoring Program, he teaches wealth building through real estate.

## Analyzing the Deal, or Adventures in Real Estate

I have known John for more than thirty years. He and I were both Marine Corps officers and played on the same rugby team in Hawai'i. He is known as the Burger King of Hawai'i because he brought the franchise to the islands. Although he no longer owns the franchise, having sold it a number of years ago for a stunning profit, he is still known as the Burger King of Hawai'i because the name fits. John is the king of using fast food franchises to acquire priceless real estate.

In my book Rich Dad Poor Dad I wrote about Ray Kroc, the person who made McDonald's famous and built it into a multibillion-dollar enterprise. In the book, Ray asks a group of students from the University of Texas, "What business am I in?" The response from the students was, "You're in the hamburger business." Ray shook his head and said, "No, I'm in the real estate business." Today, McDonald's owns the most expensive real estate in the world. Ray's formula was to use a McDonald's franchise to pay for the real estate.

John, the Burger King of Hawai'i, uses the same formula, the formula of using a business to buy property. I too use the same formula today. Today my apartment house business, fitness club business, and office rental business pay for my real estate. It is a formula used all over the world. The formula of your business buys your real estate.

-Robert Kiyosaki

Lestate. For the majority of my professional life I've been advising people and making personal decisions about whether or not I should acquire real estate, how to acquire a particular piece of real estate, and finally whether to sell it, develop it, or simply hold it. That means as a practicing attorney and a private investor, I've reviewed hundreds of real estate transactions with a "stop or go" decision point. And the projects are varied. I have developed and sold office and residential condominiums (small and large); acquired and operated ranches and farms; developed and operated warehouse complexes; and financed, developed, and refinanced myriad other real estate—related business ventures.

However, my principal focus today and over the last forty years has been the consistent financing, development, and operation of quick-serve (fast-food) restaurants and convenience stores under franchise agreements with national franchise companies. It's fascinating work acquiring sites and handling the financing and development of those properties. It's also been fascinating to own, operate, and sell nearly one hundred of these quick-serve establishments over these past forty years. My efforts have taken me all over the western United States, Guam, Hawai'i, and Russia.

With this kind of background, analyzing deals has become second nature. And that's what this chapter is all about: "Analyzing the Deal" as it relates to the intelligent acquisition and operation of fast-food restaurants, convenience stores, and related franchise businesses. However, don't be mistaken that the principles set out here will apply only to quick-serve restaurants and convenience stores. That couldn't be further from the truth. The principles here are fundamental and will apply to entrepreneurial ventures of all kinds, particularly if they involve real estate.

Time and again, having a law background has helped when it comes to analyzing the deal at hand. But the true tempering of my deal-related judgment comes from my involvement in building and operating fast-food companies in Hawai'i, Guam, Nevada, Colorado, and Russia. The scope of my experience includes the location, financing, development, and operation of Burger King restaurants, Carl's Jr. restaurants, El Pollo Loco restaurants, Subway sandwich restaurants, Circle K convenience stores, and 76 gas stations, among others. This involvement in franchise deals has necessarily brought me in direct contact with major national brand franchisors with whom I have had extensive negotiations. Most of these franchise opportunities have proved successful, but there

were a couple of spectacular exceptions, which I will get into later. In every case my experience in analyzing the deal at the outset proved to be a key to success or failure.

In this chapter, I will set out the principles that you can use in your own pursuit of workable, profitable real estate deals that meet your expectations. I am always suspect of people who talk only of their successes but not of their failures. The reality, as you and I know, is that no business endeavor is perfect. Heartache and despair happen from time to time. That's par for the course for someone who is truly driven by and committed to success. So don't expect all blue sky success stories; I will share with you some significant failures I have experienced as well. They were important learning opportunities for me, teaching me lasting lessons about this field. I know they will be important for you, too, because in most cases these costly mistakes resulted from my failure to analyze the deal correctly at the outset.

My goal is to provide you with a basic construct to direct your analysis of real estate and other deals, and to aid you in making intelligent stop-and-go decisions concerning these deals. It's critical to put some meat on these "bones of wisdom" so that you will be able to address any deal presented to you with practical and useful guidelines. These guidelines to intelligent deal analysis are particularly relevant in a tough economic climate, but they are also foundational and have stood and will continue to stand the test of time.

## THE REAL WORLD OF ME

At the very outset of any deal consideration, one needs to engage in some serious introspection. Is this deal (job, purchase, career, etc.) what you really want or need? Does your self image allow you to be passionate about the basic endeavor you are considering? Does the deal with its projected result produce the kind of monetary and emotional return you are looking for? Does "doing" the deal involve a sacrifice of time and/or require relocation, thereby effectively preventing you from pursuing more important life goals such as good and involved parenting, active and healthy lifestyle choices, team sports activity, church or civic leadership, continued or advanced formal education, personal relationships, or living in a safe and attractive home environment. In other words, if doing the deal, no matter how successful, will make your life or your family's life miserable, then keep moving. It's not for you.

You don't need to do the first deal you see, nor do you need to pursue every deal that seems halfway good or reasonable. Wait for the deal to come down the track that is really for you.

My former partner, Robert Pulley, used to frequently say that deals are like streetcars since there's always another one coming down the track. Over time I have come to realize how true this postulate is. I used to pursue to thoughtful decision almost every deal that came across my desk regardless of what it was, where it was, or what it cost. By allowing my curiosity to take charge, I spent too much time spinning my wheels rather than focusing on realities. That curiosity and arrogance concerning my personal entrepreneurial capacity (I thought I could finance and manage anything) got me into some bad business spots, literally and figuratively. My experiences in Russia and in the nightclub and cemetery businesses (discussed later) represent painful memories that have stayed with me.

The fact is, you don't need to close on the first deal you see, nor do you need to pursue every deal that seems halfway good or reasonable. Wait for the deal to come down the track that is right for you. Your time is your most valuable asset, so spend it wisely. Let the obvious impracticalities of any deal you consider speak to you loudly. This is true no matter how apparently lucrative any deal may seem. Just because the latest and seemingly hottest franchise deal is available in your city doesn't mean that it's right for you. If flipping hamburgers in Detroit, selling cemetery plots in Guam, or polishing cars, creating signs and banners, or teaching math to preteens doesn't really fit you or create a passion within you to succeed, don't do it. Just fold up your cards and wait for a new hand to be dealt. Don't let your current circumstances, no matter how unsatisfying, chase you into a situation where you will work harder, go into debt, and actually lose money doing something you hate.

#### The Real World of Me

- Engage in serious introspection.
- Ask yourself: Will doing the deal prevent me from achieving my personal life goals?
- Deals are like streetcars since there's always another one coming down the track.
- If the deal doesn't fit, don't submit!

Spend some quality time on "the real world of me" before you invest your time chasing a deal that just doesn't suit you or takes you to places that will ultimately make you unhappy, even if you are successful.

### WILL THE DOGS LIKE IT?

You've taken the time to be introspective; it's now time to look hard at the deal that's in front of you. You know, the one that looks, smells, and feels right for you.

A very astute Hawai'i-based Chinese businessman, whom I had the pleasure to work with in my early legal career, used to have a favorite saying to characterize any deal. He applied this saying to the many, many deals he considered. He would pause after reviewing the deal situation and ask, "But will the dogs like it?"

He meant that if a deal looks good, is workable, is affordable, and is in a good location, then the customers (tenants, purchasers, etc.) still have to show up to make it happen. He insisted at the outset that just because something may look right to you, it may not be quite so right to the man or woman on the street. You and your wife (partner, friend, banker, college business professor, etc.) might think you have the newest take on sliced bread; however, you must take off the rose-tinted glasses and look at the deal high and low. In other words, strive for total objectivity in your deal analysis.

# Just because something may look right to you, it may not be quite so right to the man or woman on the street.

A couple of deals from my past point out the usefulness of being truly objective. In 1977, my partner, Robert Pulley, and I opened the first Burger King restaurant in the state of Hawai'i, right across the street from a busy and well-located McDonald's restaurant. At that time in Hawai'i, McDonald's was pretty much the whole ballgame in terms of branded quick-serve hamburgers. After sampling Burger King's food and visiting existing Burger King restaurants on the mainland, we both agreed that the concept would work well in the Islands. And, even before we opened in Honolulu, we had customers banging on our restaurant doors to get in while we were still obviously under construction. We realized that we had a real winner on our hands. The "dogs" really liked our hamburgers. We set first day, first week, and first month sales records for gross sales for the entire Burger King chain. In fact, our drive-through service lane

routinely filled up and cars backed up on the very busy Beretania Street for more than a mile. We had to hire off-duty policemen to control and direct traffic for seven months before we got things under control.

Our customers fell in love with Burger King. We had a very good product that was absolutely unique to Hawai'i at that time. There was a pent-up demand for fast-food hamburgers other than McDonald's hamburgers. To my partner's credit, we obtained a "bulletproof" location right across from a key competitor that we knew was very successful. And, we delivered good food fast. We had analyzed the deal objectively based on good information. In fact, as it turned out, we underestimated how much the dogs would like it.

On the other hand, I had the opposite experience with the introduction of the El Pollo Loco restaurant chain into Hawai'i some years later. I, along with my key employees, had eaten at El Pollo Loco in Southern California. The El Pollo Loco concept essentially involves charbroiling fresh and big fryer chickens to golden brown and serving the charbroiled chicken with tortillas, beans, and rice. The "dogs" really liked this product in Southern California where there is a strong Hispanic tradition. People there of all types are quite familiar with tacos, tamales, and tortillas, and fajitas. They viewed El Pollo Loco as a good Mexican food concept and made it very popular.

In addition to knowing the food was good and popular (in Southern California at least), we had the money and expertise to develop the chain in premier locations in Hawai'i. So we obtained the area franchise, and with the success of Burger King in Hawai'i encouraging us, we felt sure we could create another major quick-serve restaurant success. We opened two El Pollo Loco locations at about the same time. Imagine our disappointment when we found that the dogs didn't like the product in Hawai'i. Imagine our financial losses.

The El Pollo Loco concept depended on some customer familiarity with Mexican food preparation and service. What seemed routine in terms of Mexican food service to Southern Californians mystified many (if not most) of our good Hawaiian customers. The concept involved the simple act of pulling the chicken meat off the half-chicken serving and wrapping it in a warm tortilla with beans, rice, and salsa, thereby creating a world-class chicken fajita. In Hawai'i, the customers did not combine the ingredients (despite clever and instructive graphics on every table and menu); they typically ate the chicken serving, which was delicious, picked at the rice and beans, and threw the beautiful, warm flour tortillas away. We were stunned.

There was already *huli-huli* (flame-broiled) chicken all over the island of Oahu, which was a popular and long-standing fund-raising vehicle. Typically,

community groups involved in fund-raising would set up huli-huli wagons in parking lots on weekends at several locations on the island. They would build charcoal fires in the huli-huli wagons and proceed to prepare and sell tasty flame-broiled chickens (whole and halves) to the public at relatively inexpensive prices. So in addition to our customer's failure to grasp the El Pollo Loco concept, we had a serious competitor that we never considered until it was too late.

## Will the Dogs Like It?

- Is the product something that you would personally buy at the likely asking price?
- Is the product unique or better than the comparable products sold by competitors?
- Is the product too complicated or too much trouble for your customers?
- Take off your rose-tinted deal glasses and look at the relevant market objectively.

Without the customers' grasp of the chicken fajita preparation, the El Pollo Loco chicken was simply good chicken. It wasn't really very unique, and it was pretty expensive compared to huli-huli chicken. We actually didn't fail completely, but our losses forced us to sell out to Kentucky Fried Chicken. KFC wanted to get rid of El Pollo Loco on the Islands, and our modest success was hurting their business. So we took the easy way out with a lesson well learned.

# GARBAGE IN, GARBAGE OUT

Projected financial results, as you can imagine, are the primary concern in analyzing any deal, and when it comes to the numbers it's garbage in, garbage out. Essentially, if your sales projections or your cost projections are bad going in, the resulting projected bottom line (profit and cash flow) numbers are not only unreliable but outright dangerous to your financial well-being.

Up until now, everything we have discussed has been preparatory to real deal focus. Now it's time to get to the heart of our task. As you've seen, the numbers aren't the only consideration, but they certainly are most critical to the stop-or-go deal decision. With my focus on the development of franchise deals, I often had access to very reliable historical sales data from other franchise operations in comparable demographic areas. Typical numbers relating to fast-food operations, convenience stores, gas stations, and other similar operations are often made available to the prospective franchisees in the manda-

tory disclosure document that each prospective franchisee must receive under the Uniform Franchise Act enacted in most states. These "pro forma" (projected) numbers are useful in analyzing the deal—and other deals involving the same or similar product delivery—in most franchise opportunities.

Of course, using pro forma numbers to analyze a potential deal amounts to, at best, intelligent guesswork. In every case, one has to massage these pro forma numbers to fit the situation at hand. The pricing construct has to be adjusted up or down to fit the intended location. Additionally, an equally important concern is to evaluate the relevant market (assuming the dogs like the product) to arrive at reasonable projected transaction counts and customer counts.

Counting "heads" is the first step in evaluating a fast-food location. I have spent many hours personally counting every vehicle passing by my target location. In tourist locations, I often count the people who walk by every hour in high- and low-traffic periods. Getting a good handle on real numbers of potential customers who have direct exposure to your location is really chapter one in the sales number guessing book. So don't skip actually doing a thorough, realistic head count or traffic count.

Of course, what your closest and most relevant competitor is actually achieving in gross sales is also absolutely key to your analysis of projected gross sales. And if you don't have a close competitor you are either really lucky or more often than not, in the wrong location altogether. I don't care how you get these competitor numbers, but you must get them. This sales data can often be discovered through a review of public tax filings (i.e., gross excise tax data) or by simply interviewing your competitor's former employees or managers. You might want to hire them anyway, so you certainly can interview them. In summary, you must get solid and realistic projected gross sales numbers to avoid creating garbage in, garbage out projections.

Projected sales are only half the story. Projected expenses are equally important when it comes to developing usable bottom-line projections. Projected expenses can almost always be estimated reasonably with hard work. We are fortunate in the United States to have the remarkably efficient distribution of goods and services at comparable and fair pricing (assuming you pay your bills on time). With the exception of utility costs and gas, which historically can make dramatic moves to the upside, your costs for food, paper, products, produce, and people tend to be relatively stable. In quick-serve restaurants, gas stations, and convenience stores, you can move your pricing daily if necessary so you can preserve your profit margins as costs move up. Of course, you are

always limited by the competitive atmosphere, but given a product or products the dogs like, reasonable pricing, and a good location, you can come up with projected financial results that are sensible enough to make a deal decision.

If you have hit your mark in projecting future gross sales and have a good understanding of your expenses, you should be able to derive some fairly good and usable guesses at cash flow and profitability numbers. When I have really done my homework, I have been able to avoid the garbage in, garbage out syndrome that turns business projections into birdcage lining. When I didn't do the work of counting vehicles and heads, or failed to research the success or failure of my closest competitors, my deal analysis was faulty. If I failed to be diligent in projecting reliable expense numbers, I had garbage or unrealistic expense numbers to factor into my profitability formula. Sometimes I got lucky and things turned out better than I had hoped for. However, you can't rely on luck and the mistakes that are burned into my brain resulted from overly aggressive sales projections and garbage out at the projected bottom line.

# When I have really done my homework, I have been able to avoid the garbage in, garbage out syndrome that turns business projections into birdcage lining.

Years ago, I along with my partner, Robert Pulley, built a Burger King restaurant in the heart of Waikiki in Honolulu, Hawai'i. Although the site was on the ground floor in the front of the popular Kings Village shopping center, the actual walk-by traffic seemed a little thin for this very expensive location. However, one-half block away on Waikiki Beach were absolute throngs of tourists, mostly milling about at the popular corner of Liliuokalani and Kalakaua avenues. My personal tourist head count revealed several thousand potential customers passing through this adjacent and very popular intersection every hour.

The downside of this location was that the view from this key corner to my target restaurant site was largely blocked by a ticket and information booth. A bad deal! So if I was going to choose this site, I'd have to adjust my sales projections way down. After all, they were based on actual walk-by traffic at the time. The obstruction by the ticket booth meant there was nothing to draw customers our way from that busy corner. My partner and I fortunately engaged in some "what-if" analysis before passing on this potentially great site. Our conclusion was that if we could create unobstructed sight-line visibility from this major tourist corner to our site, the deal would work. So I made a last-minute potential "deal-breaker" demand to the landlord that the offending ticket booth be re-

moved to clear up the sight line. Fortunately, the landlord agreed. They wanted us in the center. So we ended up with probably the most successful quick-serve restaurant I have ever built. The dogs liked us, now they could see us, and there were plenty of dogs! Our first-year sales were more than \$2.7 million out of less than twenty-seven hundred square feet. These are hall of fame numbers for fast food.

On the other hand, I once developed a cemetery on a parcel of land that my then partner, Bernard Bays—also a contributor in this book—and I had acquired to develop high-end residential condominiums. How did a parcel of land go from high-end condos to burial plots? Simple answer: Hurricane Iniki and ancient but unmarked graves on the property. As you can well imagine, everyone I knew razzed me with the old joke, "Hey John, I hear people are dying to get into your new project." Yeah, wrong kind of dying. All joking aside, the gross sales potential on paper from any new cemetery is just phenomenal. Anytime you can convert, as an example, six acres into six thousand saleable grave plots in a major metro area, your potential ultimate sellout can be as high as \$15 to \$20 million! Since our land was already paid for, I had only to face cemetery approval and development costs, which I had a pretty good handle on. So I constructed some very elaborate and detailed sales and cash-flow projections that convinced Bays, myself, and several of our associates that we had a winner indeed, even if it wasn't via condo development. The cash flow-to-cost ratio was very favorable on what seemed to be ultimately reasonable sales projections. Our deal analysis looked really good, but it was very wrong.

Unfortunately, I grossly overestimated how quickly people would buy burial plots in the cemetery. We had originally built the cemetery with the thought of selling it to a major company involved in the funeral home/cemetery business. In fact, we had a basic agreement that this company would run the cemetery and ultimately buy the operation and property at a price yielding a substantial profit to our group. So, even though we really had no experience actually operating a cemetery, we proceeded to develop it anyway. We wrongly assumed that our deal to sell to the pros would go through before we actually had to operate the cemetery business. The projected cash flow made us confident of closing such a sale. Unfortunately, our prospective buyers went into bankruptcy a short time after completion of the cemetery. There I was a fast food impresario, taking over cemetery operations.

I was stuck with the job as head "cemeterian," which I knew little about and greatly disliked. I soldiered ahead because our projected numbers still looked terrific. We still had millions of dollars in unsold inventory already paid for and

waiting to be sold. I just didn't figure that it might take my lifetime to sell this inventory. Talk about garbage in, garbage out. I would likely be buried in this cemetery, and there still would be more than half the plots left to sell!

Many years later after investing countless and thankless hours learning about and actually running the cemetery, I finally ended up selling it at a loss. My partners and I are now much older and wiser. My projections of cemetery plot sales were based on selling significant numbers of plots from the get-go. We did finally begin to see significant sales of plots every month. However, this sales tempo took years to achieve. What I did not factor into my projected plot sales was the essential attribute of "heritage," which every new cemetery must gain slowly if at all before significant plot sales can be achieved. This is particularly true in smaller cities with more limited population bases.

The simple truth is that it is hard to get families to bury their deceased loved ones in new places. If aunty and uncle are buried in the public cemetery, the rest of the family will also likely want to be interred there no matter how "seedy" the old town cemetery has become. People will come to a new cemetery, but it takes time. They are dying to get in but just not fast enough at a new cemetery. So my decision to proceed to build a cemetery was driven by sales projections that were honestly derived but simply too aggressive for this kind of business. This was particularly true since we lost our major cemetery consolidator/operator at the very outset. My deal analysis was faulty because of overly aggressive "garbage" sales projections.

### Garbage In, Garbage Out

- Access and use sales numbers from the best sources available (franchisor standard disclosures and competitor numbers, for example)
- · Count the "heads" and/or traffic personally
- Do your homework when you work up expense projections
- · Ask the "what-if" question before passing on a deal
- If you build it to sell, you better have a "bulletproof" buyer

# BUILD IT AND THEY WILL COME (OR NOT)

Now that I have discussed some practical concerns that will prepare you for getting into a deal and shared some stories and my opinion about the relevance

of numbers to every deal, it's time to focus on the question of location. Although I have related most of my discussion to quick-serve restaurants, convenience stores, and related businesses, the location question is central to analyzing *any* real estate deal.

It is often said that the three most important aspects of any real estate deal are location, location, and location. This is true, true, and true in any fast-food-type deal, but it is also the compelling issue in most real estate deals. Certainly, it is the central issue in the real estate deals I am referring to in this chapter.

Choosing the right locations for fast-food, quick-serve, gas, and convenience store businesses becomes an art after you have done it time and again and enjoyed success and experienced failures. I discussed above in the numbers analysis section the importance of counting heads and checking competitors' sales. I also stressed that the visibility of any site is a key part of this location issue. And finally I emphasized being in an area where the demographics support your product, where it is both needed and wanted by the people. Remember, will the dogs like it? For as simple as those concepts seem, be assured that you cannot properly analyze any real estate deal involving commercial sales to the public without paying close attention to these basic principles of site selection. Take it from someone who has learned these lessons the hard way.

In most cases, the location you want and are sure of is easy to figure out but is unavailable because of zoning, expense, public ownership, size (too big to afford or too small to be workable), and/or access. The locations that are available often are available because no one wants them or can afford them. This is especially true in major metro areas. If the site is available, you'd better go slow because usually there is something wrong with it. Never assume your competitors are dumb or lazy. Proceed with caution or you will build the perfect store and nobody will come.

I can't tell you how many times I have fortunately passed on real estate deals that were just about right, meaning just about in a great location, but were slightly off for one reason or another. Maybe the site was just interior from the key dominant corner or was in a perfect corner location but on the second floor or down a half-flight of stairs. Or the site was blocked by a huge banyan tree, ticket booth, adjacent building, or some other obstruction so you couldn't see it from the "coming home" side of the road. I will assure you that you can't build or manage your way out of a poor location, no matter how hard you try or how much you spend. I refer here to my area of expertise involving quick-serve restaurants and convenience/gas facilities; however, I believe this location issue is at the heart of every deal that involves sales to the general public.

# You can't build or manage your way out of a poor location, no matter how hard you try or how much you spend.

Aside from location visibility, access for your customers is another important consideration. I have thankfully passed on a number of sites that seemed perfectly located but suffered from limited access because of traffic, traffic controls, or limited parking. If it's not convenient the "dogs" will pass on by to someplace that's easier to deal with. So, if you build on a location that your customers can't get to, they won't come.

My partner, Robert Pulley, and I had some fantastic successes by securing locations that were seemingly unavailable or unattainable for our quick-serve hamburger restaurants. I mentioned above the Waikiki location with the problematic ticket booth. Once we got rid of this visual impairment we had an absolute grade "A" location. We had many other successes that I like to think were enabled by creative thinking and action.

When I was looking for deals that would compete favorably with my numberone competitor, McDonald's, I had to be creative since this competitor had seemingly tied up all the available, really good locations. I always laughed when a real estate broker would tell me that I was ahead of McDonald's on any particular site or that I was being offered the site first. I assumed, usually with complete accuracy, that any site McDonald's wanted in my city would end up in their hands no matter who else was interested. They were definitely the "big kahuna" in my development area, and they usually got the first right of refusal on any newly available sites. I guess it's good to be the real boss.

So I, along with my partner, had to think creatively if we were going to grow and succeed. Our deal analysis on sites had to be not only accurate but innovative. This creative mind-set led us to open the first nationally branded fast-food outlet ever in a U.S. military installation at the Navy Exchange at Pearl Harbor, Hawai'i. (We lost this location some years later when we sold out to a Japanese company, but that is another story.) We opened, with great success, the first fast-food restaurant with a partner in the Honolulu International Airport, and we opened the first national fast-food franchise operation in a Hawai'i public park at Ala Moana park in downtown Honolulu. We actually retrofitted part of a YMCA building to create a Burger King restaurant next to the University of Hawai'i, which was another first.

We definitely had to be creative in our site selection to survive and grow our company. We actually built five or more of the most successful restaurants in

terms of sales volume in the history of quick-serve restaurants. In every case, the successful location was equal or superior to our competitors' locations or was uniquely situated to avoid any competition. In every case, the location was the key to our success. Our deal analysis was spot-on in these unique locations.

However, I would be less than honest if I didn't tell you about a couple of bad experiences I've had because of poor site selection. By that I mean, I built it and they didn't come. The first example involved building a very fancy and expensive Burger King restaurant on the ground floor of a high-end residential condominium that my partner had developed in Waikiki. Honestly, my site (deal) analysis was skewed by the ready availability of this commercial site, which my partner had in his back pocket as the condominium developer. What I didn't see were some major problems with this "captive site," although it was located on a busy Waikiki corner. First, the dogs didn't like it. The homeowners were less than enamored by a fast-food hamburger restaurant at the entrance to their new, exclusive, and expensive condominium complex. To add further insult, a fellow high-end restaurant tenant sued to stop our restaurant's construction as a violation of his exclusivity clause. But the real oversight in our deal analysis was that our location was on the busy corner but one-half floor below street grade. The walk-by traffic didn't seem to find our location because it was below their sight line. A final straw was that, even though there were hundreds of cars passing by every hour, there was no parking.

Here's a lesson I learned that is for everyone: If you are in the convenience food/store business you had better be convenient and readily accessible. I have never had much success in this quick-serve/convenience area when I locate below or above street level. So in analyzing site locations, don't count on too much tenacity or insight on the part of your customers—they just don't care that much.

# In analyzing site locations don't count on too much tenacity or insight on the part of your customers—they just don't care that much.

My experience in developing, owning, and operating a nightclub was equally painful. In this instance, a close personal friend, Robert Mardian Jr., had given me some solid advice against building this club on the Big Island of Hawai'i. He was in the club business there, as well, and knew the ropes. Unfortunately, I ignored that good advice and proceeded with the nightclub development. My reason for going forward was simply that I had space in a warehouse complex

that I owned, which had already been substantially built out as a nightclub at great expense. I recaptured the space after my tenant defaulted (that should have been my first clue), and I decided the best idea was to finish out the club and operate it. So I spent hundreds of thousands of dollars building a state-of-the-art nightclub that opened with considerable fanfare. Unfortunately, I soon found out that, even if the dogs liked the club, they wouldn't come if they couldn't find it.

# Another important and costly lesson I learned is that you can't turn a sow's ear into a silk purse.

I had committed two major mistakes here concerning location. I had failed to heed the clear and sound advice from a knowledgeable consultant who advised me that the club would fail because of location. Also, I should have known that no matter how much money you spend, you cannot build yourself out of a bad location. This just wasn't appropriate space for a nightclub because it was in the back of an industrial warehouse that was off the beaten track. People who actually wanted to come couldn't find it. I used to joke that people just needed to drive until they heard gunfire (this was a rough area late at night). I ended up disliking the nightclub business as much as the cemetery business.

By now I think you get it. Deals where the location is "bad, bad, and bad" won't work no matter what you do. We finally tore out the nightclub improvements and returned it to warehouse use. The entire complex has been full since. Another important and costly lesson I learned is that you can't turn a sow's ear into a silk purse.

### **Build It and They Will Come (or Not)**

- · Location, location, location is true, true, and true.
- Count heads, review access and visibility, and check out the competition.
- If the site is readily available there is probably something wrong with it.
- Think "outside the box" to get unique locations.
- If you are in the convenience business you'd better be convenient.
- Seek out and listen to the experts.
- Don't try to turn a sow's ear into a silk purse.

#### TROUBLE WITH TRAVEL

With any deal you are considering, you simply have to ask yourself, "Can I manage the deal effectively? If the deal is located more than one day's travel from your home, you'd better ask (and answer) some serious questions about your personal span of control. You can't manage the type of deals I have been discussing by staring at a computer. You need to be at the site at least weekly if you are the majority partner. Or you'd better have a good, capable, and trustworthy operator/partner.

And that leads to an important point. One of the most important considerations in analyzing whether to proceed with any real estate deal or development is the availability of good management. And usually the key to good management is your personal involvement in the development and operation. Having good partners can solve many of the concerns about good management; however, if your own money is at risk in any deal it will require your personal attention. The question then is whether realistically you will actually be able to devote sufficient time to a deal to make it successful.

One of the most important considerations in analyzing whether to proceed with any real estate deal or development is the availability of good management. And, usually that means you, with direct personal involvement in the development and operation.

I have found if a deal or operation is located too far from my home base or is difficult to get to, I won't pay enough personal oversight and attention to the situation to ensure good management. I have also found that it is very rare to see any deal run on its own without major problems. If I have to get on an airplane or drive several hours to a location, you are not going to see me very often. It really amounts to the trouble with travel.

I once stretched the limit concerning my effective span of control by agreeing to be a founding member of a company formed to develop Subway sandwich restaurants in the old Soviet Union. Before we got the first restaurant built, the Soviet Union imploded, so we had to be satisfied with the nation of Russia with only 300 million people or so. My major point here is that you don't need to travel to the other side of the world to find trouble. You can usually find plenty of trouble right at home.

How I ever got involved in Soviet Subway restaurants is a story of seduction. I was intoxicated by the sheer potential magnitude of a deal that involved an

entire nation, despite the fact that it happened to be Russia—a mere 12,500 miles from my home. The prevalent "kleptocracy" that seemed to be the dominant ideology in the early nineties in Russia should have raised a cautionary note in my Russia deal analysis. The fact that I would have very little to do with day-to-day management of the restaurants should also have raised my personal red flag. Despite these serious road blocks to good deal formation, I along with some other U.S. partners built the first Subway sandwich restaurant in Russia on Nevsky Prospect in St. Petersburg. It took some real creativity and out-of-the-box thinking to build a workable and visible restaurant in a two-hundred-year-old building.

The restaurant was a rousing success primarily because I sent one of my very best partners from Hawai'i, Steve Brown, along with his wife, Roberta, to build and run the Russian Subway operations. Of course, Steve was also enamored with the prospect of owning part of the hundred or more Subway Restaurants we intended to build throughout Russia, so I am not entirely to blame for disrupting his life. Shockingly, we were taking in wheelbarrow loads of rubles (literally) and lots of hard currency (dollars, marks, etc.) from the very start of operations in St. Petersburg. Under Steve's management with some help from me and the other three principals, we had one of the most successful Subway sandwich restaurants in the world—for about three months.

After weeks of hard work and success, Steve and Roberta finally took a short trip out of Russia to decompress, leaving one of our partners in charge as the managing director, which was required by Russian corporate law. Call it confusion about travel plans and return dates, but we had literally one day without a so-called managing director in charge of operations in St. Petersburg. Our Russian partner, whom we took on at the outset of our plans because of his apparent control over some key real estate and his political connections, chose that day to make his move. He had been sitting on the sidelines as we operated for ninety days without any active part in management. He expressed great frustration that we were banking all our net receipts to pay start-up bills before making any partner distributions. What we didn't realize at the time, was that our partner had some very bad characters who had control over him and were part of a major Russian mob.

Under mob instructions (we think), he was waiting for his chance to gain control over the restaurant as managing director. He seized that one day's opportunity. When Steve Brown returned from Russia a day later he found our Russian partner's security people (formerly our security people, ex-KGB apparently) in charge. They literally ran Steve out of the restaurant at gunpoint!

So we lost control of the restaurant and the backing we had lined up to build many more restaurants. And our Russian "partner" soon ran the existing restaurant into the ground. Talk about a mess!

Despite the fact that our company finally got the restaurant back years later, we all lost most of our investment in this deal. Now we may ultimately get back some of our money as my old U.S. partners continue to build Subway sandwich restaurants

#### The Trouble With Travel

- The trouble with travel is that it reduces your span of control.
- Will you actually go there after you have built it?
- Deals don't run on their own.
- Foreign countries are especially dangerous turf.
- You don't have to leave home to find trouble.

through franchise agreements in Russia under the auspices of our former company. However, I have often reflected on my poor decision in getting involved in a deal so far from home and on hazardous turf we knew little about. I can't help but repeat that you don't need to travel halfway around the world to invest your way into trouble; there are plenty of landmines to step on right here at home.

### **DEALS ARE LIKE PARACHUTES**

So far, we've covered many of the considerations involved in analyzing and negotiating good deals. Now let's discuss the importance of getting out of a bad or marginal deal. Think of deals as if they were parachutes. If you're freefalling or sinking fast, you need to be able to pull the rip cord to save yourself and get out of a deal that's simply not working. That means first and foremost, determine whether you can negotiate an "out" clause in your initial deal analysis. If you don't succeed in obtaining this concession from the landlord/seller you may want to pass on the deal.

When I first started building restaurants, my partner and I routinely signed personal guaranties on leases for long-term leasehold properties. We were reaching to obtain the best real estate available and believed, in many cases correctly, that we had no chance to obtain these superior sites without "kissing the paper," which is another way of saying signing personal guaranties. We ultimately stopped doing this since a personal guaranty on a long-term lease is like a life sentence. If the lease term is long enough you have to worry about whether the lease rent is being paid for the rest of your life. This is especially true if you have assigned this lease to someone else.

Although we ultimately got our names off most of these guaranties when we sold the restaurants and assigned these long-term leases, in some instances we could not get releases because the landlords were just too tough. And, our marker (guaranty) was called in a couple of times by landlords who we had no dealings with for years. So, if a personal guaranty is demanded, you must carefully consider whether you want to accept this liability for the term of the lease (or loan). This extra liability greatly burdens the benefit of any potential deal and should be factored into your deal decision making.

TIP If a personal guaranty is demanded, you must carefully consider whether you want to accept this liability for the term of the lease or loan—a potential life sentence.

After a couple of bad experiences, I not only stopped giving my personal guaranty on lease deals, but I began to insist on "rip cord" clauses to get out of leases that proved to be for marginal locations. In most instances, landlords met this demand for an "out" of a long-term real estate lease with stiff resistance

or refusal. My resolve to leave a partially open door to get out of a bad deal was equally strong. My negotiating stance was to point out that I would be fronting significant improvement costs at the outset, which I would not walk away from without a really compelling reason. Sometimes I was able to negotiate only a qualified release from my personal guaranty, which was better than nothing. For example, my personal

# Deals Are Like Parachutes

- A long-term personal guaranty can amount to a "life-sentence."
- Negotiate a "rip cord" clause in long-term leases if possible.
- Be prepared to "walk" if terms are too tough.

guaranty would go away after the rent had been paid for a short term of three to five years or on payment of a lump sum. But I was always prepared to walk away from deals that were just too tough in terms of personal guaranties or long-term lock-ins.

### MAKE MY DAY, MAKE MY LIFE

At some point in every viable real estate deal you have the opportunity, or at least the consideration, of whether or not to sell. In my experience, the decision

to sell or not to sell is usually an easy or obvious one. If the price is right, everything is for sale. The analysis issue is which course of action—sale or retention—will optimize the return from your deal. I have personally made some great selling decisions and also some pretty bad decisions that irk me to this day.

Generally speaking, there are certain rules of thumb that are commonly used in the sale of operating businesses. Of course, these rules can be warped in a hundred different ways to accommodate the unique features of every different deal. Fast-food restaurants often sell based on a ratio of annual (trailing twelvemonth) cash flow. Six times annual cash flow is generally considered at the high-end while four-and-a-half times cash flow is considered at the low-end of selling prices for such operating businesses. And, my reference to cash-flow really more correctly refers to earnings before interest, taxes, depreciation, and amortization, or EBITDA. There are other variations of this cash-flow acronym, but this is the one I use.

TIP There are certain rules of thumb that are commonly used in the sale of operating businesses. Of course, these rules can be warped in a hundred different ways to accommodate the unique features of every different deal.

Of course, operating businesses are sold for all kinds of reasons and all kinds of prices. I remember an old legend concerning the sale of a gas station/convenience store. Essentially, the owner of this business was a sharp operator who was trying to push the sales price beyond normal cash-flow rules of thumb. So every time a potential buyer was due to inspect the business, the owner would dump trash around the buildings, leave the restrooms in a mess, and generally present an untidy, dirty appearance about the business. Then when the buyer showed up, the owner would take him aside and point out the seemingly obvious fact that if someone would "just run the business properly" sales and profits would soar. It is also common for the owner/seller and spouse to add back to the cash flow their salaries (car allowance, expense account, etc.) to pump up the cash flow. This is true, even if the owner/seller and spouse are the very heart of the business management and operation. Owners play all kinds of games with the sale of operating businesses. More sophisticated buyers and sellers will rely on industry norms concerning cash flow and a real objective analysis of the numbers to arrive at a price.

Robert Pulley and I sold our Burger King restaurants in Hawai'i at a price that approached one times the gross sales, which probably doesn't happen very often. However, we had a business in the seemingly terrific state of Hawai'i, we had good management and good locations, and we had enthusiastic foreign buyers. The analysis of whether to sell or not in our case was an easy yes. I have sold restaurants at other times on the six-times cash flow multiple, but I personally have not seen another deal with a price approaching parity with gross sales.

Analyzing the deal in raw land sales, presuming one has staying power to hold on to the land, relates basically to the greed factor. How much gain is enough? There are no real rules of thumb concerning the sale of raw land or development land. You need to make the hard decision of whether holding the land or the further development of the land will justify holding costs. Of course, these decisions to sell raw land are often driven by the owner's inability to continue to pay carrying costs. In cases where you are going to lose the property otherwise, selling becomes an easy decision.

My most memorable mistakes in terms of selling prematurely involve selling houses in Hawai'i that practically doubled in value a year or two after my sale. We all have had or know of examples of seller's remorse in personal house sales. This was particularly true in many areas of the United States that were experiencing explosive increases in house prices. I, along with lots of other sellers, failed to judge the rapid upward move of the market.

Of course failure to sell during market peak can be an equally grievous error. We also have become familiar with holding strategies that lead to dramatic losses in rapidly declining residential and commercial real estate markets.

There are factors other than price that may impact the decision to sell or to buy. You might decide to sell if you no longer are able to manage a business or take care of a house. You may know of planned major infrastructure changes that will impact the relevant market negatively or positively. You might want to

## Make My Day, Make My Life

- Utilize common "rules of thumb" to reach a realistic valuation decision.
- Cash flow rather than assets determine sales prices (usually).
- Unless you have a "crystal ball," you can get burned on market directions (up or down).
- If you can't afford the deal you need to sell it.
- Don't miss a once-in-a-lifetime opportunity to sell; i.e., the "make my day, make my life" decision.

sell to key employees to avoid losing them. In every case, the analysis of the deal, or the sale, requires every bit as much consideration as a deal to build or acquire.

### WAYS TO LEARN MORE

Look for future writings by John Finney on the adventures on real estate. *Rich Dad Poor Dad*, by Robert Kiyosaki *ABC's of Real Estate Investing*, by Ken McElroy



John Finney is the current president of Industrial Income Properties, Inc., a company he formed to find, develop, own, and operate real estate, ranging from residential and office condominiums, cattle ranches, fast-food restaurants with adjunct convenience store and gas facilities, single family residences, farm properties, nightclubs, and other real estate ventures in Hawai'i, Guam, and the western United States. Prior to that, he

and his partner Robert W. Pulley secured the Burger King franchise rights in Hawai'i and in ten years opened thirty-five stores and sold them in one of the biggest deals in Burger King history. And each has had many other real estate ventures in the United States. John is an attorney and a graduate of Stanford Law School and a former U.S. Marine.

# Real Estate Due Diligence

I met Scott in 1999 at the Phoenix Open golf event. I knew of his reputation as one of the biggest mortgage bankers in Arizona, but I did not know that he knew me. Smiling as he walked up, he said, "I'm glad you're saying what you say about stocks and mutual funds. They're terrible investments."

At the time, I was under blistering attacks from financial planners and financial magazines that were supported by mutual fund company's advertising dollars. You may recall that in 1999, the stock market was red hot and people believed they were making billions in the new economy of the dot-com world. So to have a person of Scott's reputation back up my philosophy that stocks and mutual funds were risky investments was a welcome relief and validation. His pat on my back made watching the Phoenix Open even more enjoyable.

Today Scott is one of the three mortgage bankers I call when I need the straight story about real estate financing. It was Scott who, years ago, warned me of the real estate bubble being formed by the sub-prime mortgage fiasco. It was because of Scott that my wife, Kim, and I became more conservative in our real estate investments while others became real estate gamblers.

I'm an advocate for financial education because when you get smarter, you minimize risk. That's what this chapter is about. Scott has made me smarter, and

the knowledge he has shared with me minimizes my risk with every new investment I make. His wisdom in this chapter will do the same for you.

-Robert Kiyosaki

When talking about the subject of real estate due diligence, you are really talking about nothing more than a team effort of discovery and verification. That's what due diligence is, and every real estate transaction you do, whether it is a single family home purchase or a very complex commercial real estate development, will require the buyer to take certain fundamental steps of underwriting. Only through that process can a buyer fully assess all aspects of the property he or she is purchasing. And if you are the buyer, you'll want to make sure you are diligent about due diligence.

# TIP Benjamin Franklin once said, "Diligence is the mother of good luck."

When you as a real estate investor have identified a property that you want to purchase, you have come to the conclusion to buy it based on a series of somewhat superficial facts. You have usually seen the property, and generally have reviewed some of the financial information that the seller or broker has provided you. And based on this information and your belief that the property fits your business plan, you make an offer to purchase. Once the seller has accepted your offer, your work—or should I say your team's work—has just begun!

I am a real believer in putting together a very strong team when you approach a real estate acquisition. Many of the authors in this book have stated the exact same thing in their chapters. The fact is, most highly successful people or companies are built using a team approach to getting things done. No one can be an expert on every aspect of real estate, and frankly if you are investing on behalf of other people and are using their money, you should *always* seek competent third-party input.

In this chapter, I am going to walk you through a due diligence process and give you an overview of why the various members of your team are important. I am also going to include my Eight Tips and some real-life examples of why securing qualified and unbiased advice on your proposed acquisition is so critical.

To me, assembling a team to assist you with your due diligence is just like putting a puzzle together. Each of the team members have separate and specialized disciplines, but when they are brought together by you as the leader, the pieces come together, and all of a sudden the full picture comes to life. You can see what you are really buying!

I have separated the due diligence process into five main categories: physical review, legal, title, third party reports, and accounting tax. Let's start with the first one on this list.

### Due Diligence Process Categories

- Physical Review
- Legal Review
- Title Review
- Third Party Reports Review
- Accounting and Tax Review

## **PHYSICAL REVIEW**

During the physical review, you and your team inspect the property to see if it falls in line with your business plan and your expectations. Let me expand a bit on this. As an example, let's say that you are planning to buy an apartment building and then do some slight renovations to the units that will allow you to increase the rents over the next couple of years. So how does the process start?

Before you make your offer to purchase the property, you will want to interview and select a property management company to help you prepare your operating and renovation budgets for the property. The key word here is *before*! This is not something you want to do after you make the offer. The results of this work will help you decide whether the property is worth making an offer at all.

# If you are going to be a professional real estate investor, have your team lined up *before* you make the offer!

A successful and competent property management company can go over your operating and renovation budgets to make sure they are realistic and give you credible feedback on all the previous assumptions you may have made on the property—assumptions such as operating expense savings, new income opportunities, and even cash flow projections. They can look at your business plan and give it a thumbs up or a thumbs down and help you adjust it so it is attainable and realistic. Remember, you will rely on a property management company to make your business plan work, so you had better make sure you are both on the same page from the beginning.

The property management company will have its own sub checklists for its own due diligence process. The people in the company will walk through every

apartment and check the condition of the property in a multifamily project, for example, and bring in the sub-trades such as roofing companies, landscape companies, etc., that can provide detailed reports on the condition of the property.

In addition to spearheading the physical inspection, the property management company will also review all the rent-rolls, the operating statements, and tenant profiles, all in an effort to gain an understanding of the true, current operating income of the property. Usually it will present you with a summary of the findings.

# TIP The property management company is a critical member of your team. Find the best one you can and work closely with it.

I cannot tell you how many times during my career that this work and the report that it generates has helped buyers make the right decision about a property. Let me give you an example from two perspectives. I was involved in a twenty-unit apartment community that I was going to buy and convert to forsale condominiums. When we did our walk-through, my property management company brought along several contractors who were going to do the work on the project once I closed.

To convert the apartments to condominiums, I planned to put about \$20,000 of renovations—including adding a washer and dryer—into each unit. This was a non-negotiable expense since my market study indicated that other condo projects in the market all had washers and dryers. We needed to be competitive.

After the inspection, the owner of the property management company called me and said that everything checked out and there were no real surprises, except one. I asked, "What would that be?" He proceeded to tell me that his plumber and framer felt that because of the existing plumbing and stairwell configuration, putting in the washers and dryers would cost an additional five thousand dollars per unit. That added up to an *additional* \$100,000. OUCH!

Well clearly, that unexpected expense was not in my budget, so I went back to the seller to renegotiate the terms of the deal. Specifically, I agreed to remove all contingencies after the completion of my due diligence, and in exchange I requested that the seller reduce the price by \$100,000. He agreed. Having an expert in the room saved me \$100,000! For as valuable as the property management company was in finding a potentially deal-breaking hidden cost, a property manager can also add strong value by reviewing the rent-roll and tenant profiles.

Here's my story: I was financing an acquisition of a large apartment building in Scottsdale, Arizona, that had been grossly undermanaged. My client was going to buy the asset and renovate the units and gradually raise rents. He thought the quoted street rents for this property were below market for the submarket and felt he could increase them once he renovated the exterior, improved the amenities, and did some minor interior work.

What the property management company reported after reviewing the rentroll was both startling and exciting. They discovered that more than 25 percent of the existing tenants had not received a rental increase since they signed their original leases! Two tenants were actually paying the same rent they had paid when they moved into the property the day it opened . . . fifteen years prior! This news meant that the property's net operating income would indeed increase significantly simply by raising the old rents to the current market rates and once the additional rent kicked in, based on the planned property improvements. The property management company earned its keep that day.

#### LEGAL REVIEW

Hiring a lawyer that practices real estate law is a must. I am not advocating that you spend an incredible amount of money on legal fees, but with complex issues regarding title, contracts, entitlements, lender documents, and other items that you are certain to run into, you'd better have a good lawyer on your team. If you are an experienced real estate investor and you are buying a home or something without too many issues, maybe you can handle the transaction on your own. But regardless, the legal review phase is not the place to save money on professional fees.

In my experience, if you have a good lawyer who is a "deal maker" you should get him or her engaged on the issues he/she knows best. I have seen some problems arise when the lawyer becomes the negotiator for the transaction. Remember you are the team leader, and all of the members should be reporting to you. That's when a lawyer, as well as all your other team members, can really add value. There are many examples of how lawyers have added value in the numerous transactions in which I have been involved. Let me share a favorite.

I was financing both the debt and equity for a condo developer on a property in Portland, Oregon. My borrower hired a much-respected lawyer in Portland to review all title and entitlement documents regarding the property. He discovered during the title review that one of the owners had recorded a document

requiring his approval before a property could be converted to condominiums. Without this owner's approval there was no way to get the state real estate approval to sell the units individually, and no way to deliver clear title to the buyers!

My borrower could not close the transaction without having this provision removed from the title. The only solution was to go back to this previous owner and get that person to remove the provision. Guess what? The previous owner was willing to comply, but for a price. My buyer was paying \$48 million for a property that he was going to convert to condominiums and that he now discovered would not close until this provision was cleared up.

In this case, our seller and the previous seller agreed to a settlement, and we closed the transaction at no additional cost to my buyer. Thankfully, my client's lawyer had reviewed the documents thoroughly and was on top of this issue. This is the purpose of legal due diligence: finding the problems before they become insurmountable and providing you with the knowledge you need to make a go/no-go decision based on the findings and the proposed solutions. Just think if my buyer had closed on the property and *then* found out that he could not convert the property at all. Or worse yet, imagine the cost to remove the restriction post closing! My buyer would have been at the complete mercy of the previous owner.

I do recommend strongly that if you are getting into larger and more complex transactions that require new debt or joint venture equity that you get legal representation at all times.

I am primarily a commercial mortgage broker. I provide debt and equity for commercial real estate transactions around the country. I can tell you that loan documents and joint venture agreements are extremely complex, and you do need someone who can thoroughly understand them and explain them to you.

### TITLE REVIEW

Just as it's important to work with a lawyer you know and trust during the legal due diligence review, it's just as important to work with a title company you know and trust for this part of the process. In any deal I do, I try to control the title company choice in the purchase contract if at all possible. I find it best to go with a larger firm that has the capacity to provide a satisfactory level of insurance coverage for all parties.

# Using a title company that you know and one that is acceptable to your lenders and lawyer will save you a lot of time and effort.

I also like to use title companies to search comparable sales, foreclosures, or other owners in a particular area to help give you a feel of what is going on in the vicinity around the property. This is important intelligence you'll need as you formulate your marketing plans and your forecasts for a particular property.

Lawyers aren't the only ones who can save the day when it comes to due diligence. Let me give you an example of how a title company made me a quick profit on a house I was buying. The year was 1987, and the home was in Paradise Valley, Arizona. It was kind of a hidden jewel. I saw a sign on it one morning when I was jogging and decided to make a call. The house was small, but sat on two and a half acres surrounded by four other houses on five acres. I knew homes with that kind of acreage were not common, so I thought there might be value in this property.

When I got the broker on the line, he said his mother had passed away and they needed to sell the house quickly. They were asking \$225,000 and would carry some amount for a quick close. I offered \$185,000 that day, and they accepted my offer. That gave me thirty days to close and find the money!

Working with the title company, I asked them to pull up all the sales in the surrounding area so I could see who my neighbors were and how much they paid for their properties. What I discovered was that about five of the ten surrounding properties had changed hands in the last twelve months. Then I noticed something even more interesting about the sales. Each one was in a different name or entity, but they all had the same mailing address for the tax bills.

BINGO! The light went on that someone had been assembling these larger properties. I went to the address on the tax rolls and found out the entity was a land development company in town. Furthermore, I read in the paper that this land development company had just signed the Ritz Carlton and was going to announce a resort hotel development shortly!

Thanks to the information from my title company, I now knew that I was just about to close on a piece of property that the land development company needed to complete the assemblage for their planned resort development. After I closed on the house, I set up a meeting with the development company and subsequently sold them the property for \$375,000. A whopping \$150,000 more than I paid for it! On top of that windfall, I negotiated free rent to live in the house for one year. Remember what wise old Ben said: "Diligence is the mother of good luck."

#### THIRD PARTY REPORTS REVIEW

This is another crucial part of the due diligence process. The third party reports that I am talking about are primarily the Environmental, Property Conditions, Appraisal, and Market Study. You may or may not need them based on the type of property you are buying, but in most cases they are good to get and even may be required by your lender. Let's start at the top of the list.

#### **ENVIRONMENTAL**

I would highly recommend that you hire a company to provide you with an environmental study on the property. This report looks at soil composition, hazardous materials, and the like. Typically you contract for a Phase I report, which is affordable, approximately in the \$2,000 to \$3,000 range. This report is well worth the expense if the company turns something up like toxicity in the soil or some other hazardous materials.

TIP The downside risk is way too large not to spend the money on a Phase 1 environmental report. Do one, no matter what.

If you are using a conventional financing source, your lender will require a Phase 1 report. They often have an approved list of vendors, so I recommend that you check with your lender before you hire a provider to do this work. If you do not have a lender yet, you should hire a national company that has affiliates in your region, then ask them for a list of lenders they have done business with.

#### PROPERTY CONDITIONS REPORT

A property conditions report does just as the name states. It will call out issues with the property's condition that the inspections reveal. This would include structural issues, roofs, asphalt, sewer, and other building systems. The report also will give you an estimated useful life for those items. This is very important when you are capitalizing your budget.

The property conditions report gives you a second opinion on the condition of the property and can either affirm/dispute the inspection findings that you and your property management firm did earlier. Or it can find something you both have overlooked. That's important to know.

When it comes to costs, property conditions reports can be all over the board, but this is no place to skimp. Not only do you want a firm that is experienced and knowledgeable, you want to hire a firm that has a national presence and is acceptable to your lender if you know who that is. As I mentioned earlier, if you have not yet chosen a lender, your inspection company may be able to help with a recommendation.

The other benefit of having a property conditions report is that it is a third party report and completely unbiased, in contrast to the report compiled by your property management company. If you go back to the seller with your property management report, asking the seller to pay for something that is wrong with the property, he or she may feel that the report is biased in your favor. That's hard to do when you are also holding a third party property condition report that reflects the exact same issue. This report gives you much more credibility and negotiating power.

#### APPRAISAL

Depending on how sophisticated a real estate investor you are, you may not think you need an appraisal. My advice is almost always to get one. If you are financing your project, you will need one anyway, and why not be sure that the property is valued where you believe it to be? It validates your own assessments, or in some cases refutes them. Either way, the knowledge is good to have.

As the borrower, it can get a little dicey if you hire the appraiser. Federally chartered banks have guidelines that they must adhere to. One of those guidelines is that the borrower cannot order the appraisal. Most banks and nonbank lenders are more comfortable making the decision on whom to hire. What I do in those instances is let the mortgage broker hire the appraiser or go to the lender with an appraiser in mind and let him hire that person. I generally want some say in the appraiser.

The mistake I see the most is when appraisers are hired and they are inexperienced in the type of property the buyer is purchasing. I run into this quite a bit with banks. They just send out a bid sheet to three appraisers and hire one not necessarily based on his expertise but on his time availability and price. A bad appraisal can bring the entire transaction to a standstill in a second.

To avoid this I always suggest having one or two appraisers that are good at what they do and qualified in your type of property that you can recommend to the bank. I also recommend that you take the time, or let your mortgage broker take the time, to share your vision of the property with the appraiser. If the appraiser does not see the value that you currently see or are going to create, you

are toast. Finally, be proactive with him and provide him with as much information as you can.

Remember an appraisal is an opinion of value. You may have, and are entitled to have, your own opinion, but you'd better be ready to back it up.

#### MARKET STUDY

Usually the appraisal will contain a good discussion of the market for your type of property. However if you are planning to do something a little more on the edge or something that is complex like a condo conversion, hotel, golf course, or some kind of unique single family project, for example, you may need an additional market study not only for your own knowledge but to help move your ideas forward with the people around you.

There are companies, both regional and national, that can do market studies geared directly toward your kind of project and just about any other kind of project including ones I mentioned in the previous paragraph. Consider engaging them to do the report and show it to everyone who you think needs to see it. What I mean by that is show your market study to clarify and support your vision and to defend your position.

# Show your market study to clarify and support your vision and to defend your position.

Warning—these market reports can be expensive. It is common to see them run in the \$10,000 to \$30,000 range. But at times, they are worth their weight in gold. I have successfully used these types of reports to argue the assumptions used in an appraisal that came in low. Again, it is much easier to argue your points on absorption, price points, rents, etc., when you have a credible third-party report supporting you.

### ACCOUNTING AND TAX REVIEW

This is the last review on our list, and it is the one that can make you very happy at tax time. Having an excellent real estate and tax accountant on your side is critical. You are going to have to make decisions prior to closing the transaction and post closing, and the advice you need can come only from people who make their living understanding and staying on top of complex tax code. Prior to

closing, they can work with your lawyer to develop the best ownership structure for you and/or your partners. Is it an LLC? A corporation? And how should it be structured? It matters because as you learned in the chapter on entity structures in this book, these decisions have tax implications. Post closing, your tax accountant can file the K-1 forms (the form used to report each owner's share of income and certain expense items) and perform audits if necessary.

# TIP If you do not have a good real estate and tax accountant, get one.

One of the great benefits of being in the mortgage brokerage business is that I get to see amazing real estate projects and have the privilege of helping very creative entrepreneurs put those real estate projects together. I have learned much more from their good practices and bad decisions than I ever did in school or in my own real estate investment career.

Real estate is a magical way to use leverage to your advantage and develop sustainable wealth. With that as a premise, it also requires you have a professional focus that not only sees the big picture or vision but also forces you to pay attention to the details.

All real estate involves taking risks. The difference between the professional investor and the amateur is that the real professional tries to manage this risk by surrounding himself or herself with an incredible team that adds value at every turn. Property due diligence is one of those turns and it is too critical to just roll the dice!



**Scott McPherson** is a principal and cofounder of a highly specialized real estate finance company called Capital Advisory Group, LC. Established in 2001, the firm has successfully closed around \$3.5 billion of structured debt and equity in the United States. Scott has financed everything from raw land to high-rise condominium towers from Portland, Oregon, to Tampa, Florida, and has successfully sourced and closed multiple

projects in excess of \$100 million in cost. For more information, visit www.capitaladvisory group.us.

Kim DALTON 13

# Creating Value from the Inside Out

I often refer to Kim Dalton as the chameleon. She is the interior designer my wife, Kim, and I hired to be a member of our design team—a team of professionals that included our architect, general contractor, landscape architect, and interior designer. I describe Kim Dalton as a chameleon because there were days I did not recognize her. She would show up at the job site completely transformed with a totally different look and a totally different energy. She would change as the nature of the project changed. She was that flexible, and design flexibility is essential for an interior designer.

Today, when people walk into our home or our business offices, they often say "ooooh" and "aaaah" because the impact of Kim's work is powerful, yet subtle. Kim's input to our projects is priceless. Not only does she increase the immediate sales value of our projects, her work gives our home and business environment warmth. Her work increases our desire to stay at home and also to be at work.

As a professional real estate investor, I think there is nothing worse than a multimillion dollar project that goes cheap on interior design. I have been in homes, condos, and commercial projects where the developer went cheap or went boring, leaving the interior design up to him or his wife. Rather than inspire a sale, cheap and tacky interior design can drive buyers away. You'd be surprised how inexpensive coats of paint in different or unique shades can make a \$100,000 project look

like a million dollar project. That is why Kim Dalton's professional design touch is essential to our success in real estate.

-Robert Kiyosaki

Perhaps I'm biased, but I consider interior design to be an essential part of real estate investing. Whether you are planning a spec home, preparing an existing home for resale, rehabilitating a multifamily complex, or renovating a commercial property, appropriate interior design can always help to increase the value of a property. It can also dramatically shorten your sales cycle. Thoughtful interior design will carefully organize space while integrating color, light, pattern, and finish in order to supplement function, flow, and performance.

Don't be confused. Interior design is not home staging, which was developed years ago to help homeowners sell residential properties. Staging specialists are trained to maximize the perception of space and light using principles that appeal to a broader audience of potential buyers rather than family, friends, and guests. Interior designers do all that plus include the elements of aesthetics, temperature, sound, smell, balance, and harmony. All of these are value-added elements that will help your property sell quickly and easily. They are certainly worth your consideration as an investor and could very well be the difference between selling a property and getting top dollar for a property.

### ASSEMBLING YOUR TEAM

Although you may see putting together a team of professionals for your real estate project as a costly and unnecessary expense, in reality it can be the smartest investment you make beyond the investment in the property itself. Strongly consider any or all of the following professionals to help you make the most of your investment project. I am and have been very careful with my team selection. I started my business by aligning myself with a great architect and that relationship has lasted for more than twenty years. I know that the way my team collaborates is instrumental in the outcome of any project I undertake. Your team should include an architect, interior designer, general contractor, land-scape architect, engineers, and appropriate subcontractors. Your architect and general contractor will usually recommend engineers and subcontractors with whom they work, but it never hurts to have a few in your back pocket.

#### How to Select Your Team

**1.Interview.** Ask the tough design questions, but also try to get to know the person to understand how he or she works.

- **2. Conversations with references.** Ask about the outcome of the project, but also listen for clues about work habits and service philosophy. Always ask the question: "Would you hire this person again?"
- **3. Site visits to similar projects.** Visit and view the end result to assess if the final product lives up to the words.
- **4. Willingness.** How willing is this person to work holistically to achieve a common goal, that is, a profitable product that sells quickly and easily? If a potential team member balks at the collaborative approach, it may be best to move on.

Assemble your team right at the start because early involvement will benefit both the process and the outcome. Delivering value is key, so the sooner the team is assembled, the sooner everyone can begin contributing. The earlier in the process those ideas surface, the more likely it will be that they can be implemented.

# Real Life Story: Having a Team You Can Count On Really Counts

We have a wonderful client who has several homes. Some time ago, we were awarded an elaborate remodel of their vacation home in Santa Fe. Because we were based in Scottsdale, Arizona, we thought it might be more cost effective to hire a local contractor to handle the details for phase one of the project. We learned the value of a cohesive team the hard way.

Although we made several trips to check on the project and oversee the construction, we hit a few roadblocks. The contractor had challenges he could not handle with the team he had assembled, and communication was difficult from the get-go. When we embarked upon phase two of the project, we decided to use our Arizona-based team to handle the project. Instantly, our communication improved and we were able to solve problems much more quickly than before. Moreover, because our tradespeople had worked together so often in the past, they were able to effectively collaborate and avoid potential pitfalls even when they were on site without us.

Teams make great things happen. One day several years ago, Robert Kiyosaki stopped by to visit me in my office. He wanted to discuss a new project he had for me. My excited staff gathered around to hear all about it. Robert humbly mentioned that while he was not a very knowledgeable man (highly debatable by many), he did consider himself to be excellent at assembling a team of experts in their respective fields. He considers that to be of utmost importance when embarking on a project of any type. He has come to call that team his "trusted advisors," many of whom appear in this book.

Now let's get to the people you'll want on your team.

#### TEAM MEMBER No. 1: THE ARCHITECT

The right architect can be invaluable in providing not only a set of drawings for construction but also insight into current trends in construction, engineering, lighting, and environmentally friendly design. I don't do anything today without an eye toward green sustainable design. Depending on the size and scope of your project, you can look to an architect to help guide the planning, design, documentation, and construction administration of your project.

The architect on any project is usually considered the team leader. Not only will he or she be able to provide a wealth of recommendations for other team members, the architect will also be instrumental in keeping the project on track, both from a budget standpoint as well as in terms of scheduling. Additionally, because of the nature of their work, architects must be up to the minute on current building codes and requirements. Building code violations can severely impede the construction process by the assessment of fines and a significant disruption in schedule. A good architect can also be an invaluable asset when applying for building permits.

You'll want to select an architect who will assume the role of team leader, while allowing his or her team to flourish under his guidance. Again, collaboration is the key here. While an architect is valuable for many parts of the project, he or she must rely on team members for their respective talents. Of course, basic chemistry is always a good barometer. Trust your intuition. Is this someone with whom I could trust with my project? Remember, the whole idea of assembling a team is to allow you to achieve something you do not have the experience or expertise to accomplish yourself.

When it comes to money, architectural fees vary with the project scope and needs. Most architects will prefer to work on a fixed-fee basis with a defined scope of work, or on an hourly basis with a "not to exceed" fee limit.

#### TEAM MEMBER No. 2: THE INTERIOR DESIGNER

The right interior designer is the one who not only shares your vision but enhances it. He or she is the next necessary addition to your team. An interior designer differs from an architect in many ways. While an architect is concerned with the structure of your space, the interior designer helps you create spaces that work and that flow in a logical and functional way.

Because an architect's role encompasses several aspects of the design and construction process, the interior designer can focus on realizing the overall vision of the project. Several years ago, I was hired to design a home on the coast of Oregon for a longtime client. Luckily, I was brought on early in the project to work with the client and the architect before they had completed the plans. We traveled to Oregon, walked the site, and talked for hours about what the house was to be. From those many discussions, we developed a set of rules for the house. This would allow both the architect and me to adhere to those rules and keep the design intent consistent. It becomes the designer's job to ensure the interior of the space will function as the team intends. Finishes, lighting, and furniture are all integral parts of a successful project. The interior designer can assist in any or all of these areas as well as in accessorizing and art placement.

The same rules for selecting an architect apply to selecting a designer. Fortunately your architect can often recommend a designer or two from his own team who would be ideal for your project. That's how I began working with Robert and Kim. Several years ago, they bought a very tired, but charming home with the intent of lovingly restoring and adding on to it to make it their own. They hired an architect who referred a general contractor. They also hired an interior designer referred by a friend to complete their team. While Kim and Robert are very easy to work with, the process did not go smoothly. A second designer was hired with similar results. She simply did not share the vision the team had. This is in no way a reflection on those designers or their capabilities. It is simply a reinforcement of the importance of the team as a whole. Nevertheless, the contractor arranged a meeting between the team and me, and the rest is history. The team certainly faced its challenges along the way, but we all shared the same vision, had a common goal, and were determined to produce the best project possible.

#### TEAM MEMBER NO. 3: THE LANDSCAPE ARCHITECT

The landscape architect is in charge of site design, and this is the one person, more than any other, who will set the property's first impression. When you

think landscape architect, think curb appeal, and if you've bought or sold a home, you know the importance of that. Look to a landscape architect for regional neighborhood context design, site planning and furnishings, and high-impact features with low maintenance. You want a design that enhances the overall quality of the building or development and mixes well with the environment. Here's what I mean.

I recently completed a facelift for a twenty-year-old office building. The owner wanted to sell and felt a fresh look to the building would speed up the process. Without a huge budget, we knew we had to rely on color and landscape to do the trick. We selected exterior paint colors to work with the existing natural stone and brought in a landscape architect to accentuate the building's best attributes. He suggested we clean up the entry by reducing the number of overgrown plants, replacing them with smaller, easily maintained varieties. This gave the building a cleaner aesthetic as well as an enticement to potential buyers who were looking for less exterior maintenance. He also worked to accentuate the main entries of the building, leading tenants and visitors to the entrances with ease.

#### **TEAM MEMBER NO. 4: THE GENERAL CONTRACTOR**

Very often, team members will recommend a general contractor with whom they have successfully collaborated. If not, please refer to your local state agencies to assist with the selection of a qualified contractor. When choosing a general contractor, I look for a company or a person with whom I would enjoy socializing. I know that sounds strange, but remember, this will be the team member you will see most often. Of course, this person must meet all the other criteria as well, but you really must have a good relationship with your contractor. After all, he will be responsible for spending your money. Whenever Robert and Kim embark on another project, we all look forward to the reunion of our team, knowing the general contractor will ensure we get the project done with minimal problems.

Many investors opt to handle the oversight of a project on their own. While this can work well, it more often than not goes badly, particularly if the person is inexperienced. My advice to clients is to always consider the scope and complexity of the job before making that decision. Think about it. Do you have another career that will keep you away from the jobsite? What is your time worth compared to a contractor's fee? Are you familiar with the local building codes, construction methods, backup trades if necessary? Do you have strengths in scheduling, budgeting, and managing people?

The value of an experienced contractor to manage the project and tradespeople is often a smart investment. On the other hand, if your remodel includes little more than paint and carpet, you may be fine managing the project. A brief consultation with an interior designer can help you select materials and provide recommendations for appropriate trades. Bear in mind, however, sometimes small projects lead to bigger ones. I've witnessed the discovery of problems that are bigger than any owner can handle.

Eventually, the more you work with your team of experts, the more they will become your trusted advisors, and you'll consult them for projects big or small. The more longevity you have with your team members and the more your rapport and working relationship with them grows, the better your outcomes will be. I've found that projects become easier, move quicker, and deliver better results the longer I work with my team. Robert understands this, and that is one of the benefits of this book. His trusted advisors—his team—can now be your team through the pages of this book.

As a real estate investor, you will want to maximize your return. And just as good property management plays a huge role in a property's value, so does the design of that property. But how do you know what design will bring in the bucks and what will just be another expense that lowers your bottom line return? Here are the guidelines I use for different types of real estate endeavors.

### **EXISTING HOME STRATEGIES THAT SELL**

The trend of purchasing an existing home, remodeling, and selling it has made the need for staging unavoidable. Everyone wants to buy a home that looks like a builder's model. This concept was first developed by Barb Schwartz in 1972 and has grown over the years to become a widely used selling tool. It's all about merchandising the rooms to make them look like much more than just four walls.

The goal of interior design for a residence is to personalize the space according to the tastes and preferences of the homeowner. Staging is the opposite. The professional stager's job is to depersonalize the space and allow potential buyers to imagine themselves living there.

As I mentioned before, professional staging is often confused with interior design and actually, the two couldn't be more different. Let's talk about staging for a moment because it is crucial to selling an existing home. When you decide

to sell, agree that you will live there in a much different way. In fact, you'll want to get packing early because all the personal effects in your home must go. Precious collections, photos, mementos, all the things that are "you" will say to prospective buyers that this is your home, not theirs. So if you hire a stager or do it yourself, get serious and get rid of the clutter. It's all about vision.

As an interior designer of both residential and commercial spaces for more than twenty years, the last thing I thought I needed when preparing to list my home for sale was a stager. My realtor tactfully suggested that I meet with her stager, "It can't hurt," she said. I grudgingly agreed. I will warn you, this is a humbling experience. It's unsettling to have someone tell you that your collection of exquisite Chinese foo dogs may be best placed in a box in the garage. My advice is to listen and obey. I had spent seven years working to create a cozy space out of a large, open tract house. She told me I had succeeded. That, however, is not what the typical homebuyer is looking for. Light, bright, and airy still seems to be the best rule of thumb when preparing to sell a home. Also, clean, uncluttered rooms provide the most appeal.

In tough real estate markets when nothing is selling, the staged house will nine times out of ten be the one that sells first. So, as much as you won't like them, here are the five C's of successful staging:

- **1. Clean.** Everything should be immaculate. That means carpets, floors, walls, counters, and bathrooms should look model-home perfect.
- **2. Clutter Free.** Make counters, tables, and shelves ready for the buyer's favorite things, not yours. Remove everything, and then some more.
- **3. Color.** You may have loved it wild and crazy to match your purple sofa, but buyers want to picture their own furniture and colors. Hot pink walls make that difficult.
- **4. Creativity.** Give buyers something to talk about and remember. They'll be looking at a lot of homes that eventually all blend together. Make yours unforgettable.
- **5. Compromise.** Stagers will tell you to do it all, and you may find that you'll only go so far. No problem. Compromise and do those things that matter most.

Did you know that most buyers make their buying decisions within the first fifteen seconds of seeing a property? That's a prevailing rule in real estate that I believe to be absolutely true. What does that tell us? First impressions are everything. It's worth spending extra time and money on curb appeal or the wow factor of the house.

#### Sell That House in Fifteen Seconds or Less

irst impressions are everything and buying decisions are made in the first fifteen seconds. Here are the top five areas to spruce up:

- **1. The front yard,** including lawn, trees, walkway—clean, sweep, and plant flowers with lots of color.
- **2. The front door** and entryway—Give your door some color, or at least remove the cobwebs, and then be sure the first few steps inside the home are memorable.
- 3. Exterior and interior paint—nothing freshens a home more than new paint.
- **4. Flooring,** including carpets, tile, etc.—no stains, no worn carpet, no dirt allowed.
- **5. Healthy green plants**—emphasis on healthy, shiny plants without dead or dry leaves, dust, messy pots or water stains. Placing plants and trees near windows will blur the gap between inside and out, thus making the space feel larger and more connected to nature.

Staging will make your property look so good that, if it is your own home, you'll wonder why you lived in it the way you did for all those years. I advise everyone, particularly after my own experience, to hire a stager to help you weed out the clutter. It takes brutal honesty, and stagers are known for it. Stagers will rearrange furniture to maximize the appearance of space as well as downplay less desirable features. If you want to take things to the next level—and in tight markets you may have little choice—hire a professional stager and allow him or her to use their existing inventory of accoutrements to enhance your home.

If you are selling a home that is unoccupied, don't listen to people who say an empty home sells better than one that is furnished. If that were true, no builder would ever furnish a model home, and most all of them do. Stage the home as best you can within your budget. If you can't rent furniture from a stager for the main rooms, set up small vignettes within the home. This can be as simple as adding a few wall hangings, live plants, towels in the master bath, and soft music. You'll be surprised at the results.

The tangible aspects of a home are important, but there are intangibles as well that you must consider. Have you ever walked into a space and immediately felt uncomfortable, but had no idea why? That's energy flow, and all spaces have it. That discomfort usually comes from stale or bad energy in a space. There are consultants who specialize in clearing spaces of this negative energy. The ancient art of feng shui incorporates these principles and has done so for

### Real Life Story: It's All About Experience

Recently my real estate agent, Joanne Callaway, related a staging success story to me. She had been trying for months to sell a seemingly marketable home. The only problem area was the dining room. It had one red wall to match the homeowners' linens. I was surprised that this was the problem area as I often paint dining rooms red. Nevertheless, Joanne called upon the services of her favorite stager who immediately had the wall painted, changed the linens, added cushions to the dining chairs, and the house sold in one week!

more than three thousand years. Listed at the end of this chapter are Web sites that will help you understand energy flow and how to improve it in your home.

Believe it or not, your own energy will either add to or detract from your home. A positive attitude will create better energy in the space. Instead of worrying about how long it will take you to sell the house, imagine how great those precious foo dogs will look in your *new* home.

I know this all sounds like a lot of effort, but consider the statistics—having homes properly staged significantly shortens the selling cycle as well as brings a higher selling price.

There are lots of helpful resources to learn more about staging, such as home stagingresource.com and stagedhomes.com. Perhaps the best book on staging is by the creator of staging itself, Barb Schwarz. Her book, *Home Staging: The Winning Way to Sell Your House for More Money* is the bible on the subject. And she's right about staging paying dividends. Homestaging.com. sites a recent HomeGain Survey that shows home staging delivered as much as a 169 percent return on investment. That's a significant figure, making staging well worth the time and effort.

# MAKE YOUR MULTIFAMILY HOUSING PROJECT A WINNER

Just as selling your own home is less about you and is all about the buyer, when investing in multifamily housing, it's all about the target resident. Ask yourself, "Who is that person, and what will he or she want or expect from this property?" Then, how can you take those expectations one step further to truly wow them? Whether you developed the project from the ground up or are rehabilitating an existing property, spend your money on the things that will count in the eyes of the target resident. Of course, you'll want to contain your ambitions

to a reasonable amount in proportion to the potential rent you can collect, but you will need to focus on those things that will leave a lasting impression. If a property isn't special in some way, it will not be easy to rent. Ask yourself, "Why would someone rent this property instead of the one down the street?" Consider these factors when preparing a multifamily project:

- **1. Curb appeal.** Clean up the trees, bushes, add a fresh coat of paint, dress up the windows with awnings or shutters, repair steps and walkways, re-sod the lawns, and plant flowers, lots of flowers.
- **2. Accessibility.** Make sure you purchase properties with ample parking for residents and guests. Inadequate parking is next to impossible to change. The property should be ADA (Americans with Disabilities Act) compliant, or you may have to make it that way, which can be costly.
- **3. Location.** This is real estate, after all, and location is everything.
- **4. Security and safety.** Walls, security gates, security alarms, and security cameras all add up to making residents feel safer, and can also justify higher rents for very little up-front investment.
- **5. Durable finishes.** If you are rehabbing the property, use the best finishes you can afford and still maintain your profitability projections. Check your competition in the area. If they have tile counters, you may need to have tile counters.
- **6. Neutral finishes.** This is so important in multifamily projects. Choose colors that work for everyone, which usually means light, light, light.
- **7. Common area aesthetic.** Is there a pool? Is there a clubhouse? Is there a courtyard or garden? If so, it should look picturesque, clean, and be a true amenity, not an eyesore. Make it a point of difference.
- **8. Views.** People buy views, and views can be big wow factors. Even if your project doesn't look out to rocky mountain majesty, be sure it doesn't look out on the dumpster or an unkempt parking lot. If you are building, plan for internal views to gardens or pool areas.

Showing a rental property is no different than showing a home. Here we go again! Yes, you'll want to furnish a model if you can. Rental spaces are usually small and look even smaller without furniture. Once furniture is in place, however, spaces look bigger, and people can visualize living in them. They can see that the space isn't small after all. It is cozy, livable, and oftentimes just right.

Senior living properties are another type of multi-unit housing. As the baby boomers age, the concept of the traditional nursing home is changing rapidly and drastically. Independent living facilities are being built all over the country, and there are new requirements for them, not all of which are coming from government regulations. I'm talking about buyers' requirements. This aging population demands a much higher level of design than the generation preceding it and they are willing to pay accordingly.

I am currently working with a developer on a number of senior living communities. Think twenty-first century; they in no way resemble the nursing homes of the past! These independent living communities are based on the desire for an active lifestyle with minimal constraints from the residents' pasts, i.e., home maintenance, yards, housekeeping, etc. These communities focus on the active lifestyles of this population with the utmost attention placed on comfort, autonomy, and quality of life. Obviously, we are working to respect and deliver on the changing needs of this population as it ages, but research has proven that it can be done with good design and thoughtful planning. One project will be set on the side of a mountain, and the hilly terrain obviously presents potential obstacles for an aging population. The architects and landscape architects have worked on a site plan that will take advantage of the scenic views and the wonderful climate by means of a series of covered breezeways and no stairs. This is just one example of how we can maximize accessibility without calling attention to potential limitations.

# COMMERCIAL SPACES THAT STAND THE TEST OF TIME

As you venture into the world of commercial real estate, many of the principles we already talked about still apply. But first and foremost, you still need to take the target tenant into account first and create a fantastic first impression. After all, people want to be proud of where they work, and they want that space to be functional and comfortable. That charge isn't always easy because commercial properties can often be quite large, quite complex, and rather impersonal. The key is creating personal, more intimate spaces inside or outside a large building to add that personal touch and provide respite from a busy day. It doesn't take much. A shady tree, a fountain, or a comfortable bench away from the hustle and bustle can achieve this important goal. Alcoves within a lobby space with nice art and comfortable furniture can work, too, while they welcome visitors and provide a gathering place for tenants.

If your project is new construction, get an architect and an interior designer on board right from the start. An architect's primary role is creating the structure itself. An interior designer's role is to design the interior spaces. Unless

you do this for a living, creating the design by yourself will not work. I've seen the aftermath of do-it-yourself commercial projects, and many of them are beyond hope or beyond the pocketbooks or the profit potential of most buyers to rehabilitate.

Lifecycle costs (meaning how long do you want these materials to last, will a new tenant mean new finishes?) and total budget are great places to begin your discussion with these professionals. They'll want to know who your target market is because they will design differently for a medical building than they would for a day care center, for instance. You've probably heard this phrase before: "form follows function." Well, this is what they mean by it.

While form and function are absolutely critical to good commercial space, so is using the natural environment as a guide to design. In fact, it has and, I would go so far to say, always will be a failsafe guide for many interior designers and architects in their quest for interiors and structures that stand the test of time. That's why certain styles of design and architecture are common to certain areas of the country and, indeed, the world. Suitable architecture and design respond to the environment rather than fight it. By using the natural environment as a guide, interior designers and architects establish rules to help guide the design process. And it's best to stick with them.

Unfortunately, rules get broken, and not always in a good ways. One building comes to mind in Phoenix—a desert city with desert mountains surrounding it and very bright sun most days of the year. Smack in the midst of mostly stucco buildings is a dark, wooden, modern for its circa-1970 construction structure that looks like it should be in the middle of the Rockies in Colorado. Interestingly, when I look at this building in Phoenix, it seems terribly out of date and out of place, but if I picture it among the pines and aspens in Colorado it would be spectacular. That's what I mean. The architect and designer of this project did not look to the environment and, therefore, the building design did not last.

So when I hear the common question when starting a new project, "Will it be outdated in five years?" I always have the answer: "Not if we build in harmony with the environment." The best way to avoid the problem of short-lived trends is to use materials and color palettes derived from the surrounding environment. The natural environment will not change drastically, and that means a timeless aesthetic to your building.

The only time this doesn't work is if the design is for a high impact space that needs an extreme reaction to attract tenants or visitors. These projects tend to be controversial and often get early press attention because one group

# \* \* \* Free Preview End \* \* \*

# Purchase Required To Gain Total Access

Visit <a href="https://www.landlordleaseforms.com">www.landlordleaseforms.com</a> To Purchase Landlord Lease Forms Package